

COMMUNITYHEALTH Needs Assessment

2015





Community Health Needs Assessment

2015

Contents

I.	Introduction	3
Α.	Organization Description	3
	1. Hospital/Facility Description	3
	2. Defined Community Served by Hospital	4
	3. Process for Determining Service Area	5
В.	Mission, Vision and Values	7
C.	Purpose	7
II.	Executive Summary	8
III.	Framework-Strategic Planning Model	9
A.	Key Stakeholders	9
	1. Baptist Healthcare System	9
	2. Baptist Health Lexington	9
	3. Community	10
В.	Process/Methodology	11
IV.	Profiling the Community	14
A.	Demographics and Vital Statistics	14
В.	Primary Data	28
C.	Secondary Data	28
D.	Other Hospital Resources	46
E.	Community Health Care Resources	52
V.	Health Priority Issue and Strategies	99
Α.	Identified Needs/Overview in Prioritized Order	99
В.	Priority Health Issues and Process	
VI. Th	ne Path Ahead/Next Steps	107
Α.	Obesity	107
В.	Cardiovascular	109
C.	Cancer	110
VII. C	ommunication Plan	111



Community Health Needs Assessment 2015

I. Introduction A. Organization Description

1. Hospital/Facility Description

Baptist Health Lexington, a 383-bed tertiary care facility, is also a major medical research and education center. Established in 1954, Baptist Health Lexington is recognized for its excellence in maternity care, heart care and cancer care, and the hospital's Clinical Research Center conducts groundbreaking research in both fields. Baptist Health Lexington has delivered nearly 150,000 babies. The hospital operates six outlying outpatient centers, including locations in Georgetown, Nicholasville and Richmond.

Specialized, comprehensive patient services include: Heart services, Cancer care, Women's health, including mother and baby care, Neurosciences (stroke care) Emergency care CyberKnife treatment Genetic counseling Orthopedics, Home care, Weight-loss surgery Rehabilitation services Sleep disorders center and Occupational health

Excellence lauded

Baptist Health Lexington has been distinguished three times as a Top Performer by the Joint Commission and has been designated three times as a Magnet hospital for nursing excellence by the American Nurses Credentialing Center. A snapshot of other recent recognitions includes:

U.S. News & World Report – earned the #1 spot in Kentucky in 2014. The publication annually recognizes hospitals that excel in treating the most challenging patients. Sister hospital Baptist Health Louisville tied for the #2 spot

American College of Surgeons' Commission on Cancer – successful survey in 2014 for reaccreditation with commendation, the organization's highest recognition

American College of Cardiology – NCDR ACTION Registry-Get With the Guidelines Platinum Performance Achievement Award for 2014, one of only 256 hospitals nationwide to receive the honor

Joint Commission – successful survey in 2014 for reaccreditation of the institution's Stroke Center certification





A. Organization Description (continued)

Joint Commission – successful survey in 2014 for reaccreditation of the institution's Gold Seal of Approval for the orthopedic program, specifically hip and knee

Joint Commission – successful survey in 2014 for accreditation of the institution's Advanced Certification for Palliative Care. The hospital was the first in Kentucky to receive this recognition.

Society of Cardiovascular Patient Care – the first hospital in the United States to be certified for the Society's Atrial Fibrillation Accreditation with EPS (2014)

American Heart Association – Mission Lifeline® Gold Receiving Quality Achievement Award (2014)

Society of Thoracic Surgeons – "3 star rating," which denotes the organization's highest category of quality for cardiac surgery (2014)

National Accreditation Program for Breast Centers – successful survey in 2013 for reaccreditation.

Oncology Nursing Certification– 2014 Employer of the Year Recognition for supporting and encouraging certification of its oncology nurses.

Baptist Health Lexington has a strong commitment to its community, demonstrated through its health screenings/fairs and events such as A Midsummer Night's Run and the <u>Children's Charity Classic</u>. Baptist Health has a network of healthcare providers for patients in the Lexington area – from **Baptist Health Medical Group** offices, to **Baptist Express Care** inside Walmart stores, **Baptist Urgent Care** at Brannon Crossing in Nicholasville, and **Baptist Health Occupational Medicine** (formerly known as BaptistWorx®).

2. Defined Community Served by Hospital

Baptist Health Lexington is located in Lexington, Kentucky within Fayette County. Lexington is approximately 75 miles east of the Louisville Metropolitan area. Lexington is accessible by interstate, highways and secondary roads and does have an airport.





3. Process for Determining Service Area

For the purposes of this assessment, community is defined as the geographical area based on recommendations from the Kentucky Hospital Association (KHA), which states that hospital data analysis should be at the county level and should include counties from which 75 percent of its inpatient population resides.

Based on a summary of Inpatient Discharges from calendar year 2013, the assessment advisory committee identified the community to include the 17 counties shown in *Exhibit 1*.

Exhibit 1 illustrates total discharges, charges, and percentage of total discharges for each county. Maps illustrated on page 3 and 4 present geographical information on Baptist Health Lexington and the defined community. The first map displays the location of Baptist Health Lexington within the community while the second map illustrates the 17 counties defined as the community in this assessment.

Based on origin of acute care discharges from January 1, 2013 through December 31 2013, the community has been identified as the counties listed in *Exhibit 1*. *Exhibit 1* presents Baptist Health Lexington's patient origin and charges for the 17 counties in its community. The maps that follow give a detailed location of Baptist Health Lexington's location in the community.

Exhibit 1

-		•	Health Lexington	
	•	•	scharges By County (Descen	v ,
County	Discharges	Total Charges	Percentage of Discharges	Cumulative Percent
Fayette, KY	6548	\$223,902,306	25.3%	25.3%
Jessamine, K	Y 1280	\$40,347,599	4.9%	30.2%
Madison, KY	856	\$39,802,323	3.3%	33.5%
Scott, KY	853	\$29,415,393	3.3%	36.8%
Franklin, KY	479	\$26,712,082	1.8%	38.7%
Woodford, K	Y 477	\$18,571,908	1.8%	40.5%
Clark, KY	433	\$19,526,904	1.7%	42.2%
Bourbon, KY	422	\$17,411,533	1.6%	43.8%
Whitley, KY	357	\$25,192,600	1.4%	45.2%
Anderson, KY	321	\$14,472,497	1.2%	46.4%
Estill, KY	268	\$15,260,453	1.0%	47.5%
Mercer, KY	214	\$9,974,019	0.8%	48.3%
Garrard, KY	198	\$8,451,722	0.8%	49.0%
Harrison, KY	208	\$9,948,087	0.8%	49.8%
Lincoln, KY	179	\$9,452,912	0.7%	50.5%
Boyle, KY	175	\$10,202,627	0.7%	51.2%
Powell, KY	145	\$7,698,904	0.6%	52.4%
Other	6245	\$335,635,177		
	19658	\$861,979,046	100.0%	





3. Process for Determining Service Area (continued)

Identification and Description of Geographical Community

Baptist Health Lexington is located in Lexington, Kentucky. Lexington is a city in Fayette County at the intersection of I-64 running East/West and I-75 Running North/South. The area is an urban center surrounded by rural areas. Lexington is approximately 75 miles east of Louisville Kentucky and approximately 85 miles south of Cincinnati, Ohio. The following map geographically illustrates the hospital's location and nearby areas.

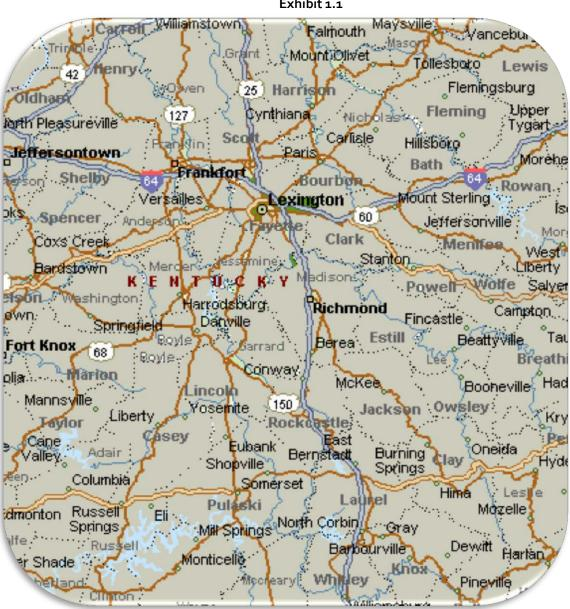


Exhibit 1.1

Source: KHA InfoSuite



Community Health Needs Assessment 2015





I. Introduction

B. Mission, Vision and Values

Miss	-
N/Icc	100
IVIISS	

Vision

Baptist Health demonstrates the love of Christ by providing and coordinating care and improving health in our communities Baptist Health will lead the transformation to healthier communities

Faith-Based Values

Integrity Respect Excellence Collaboration Compassion Joy

C. Purpose

The purpose of the community health needs assessment is to document compliance with the Affordable Care Act (ACA), section 501 (r) outlined above.

The community needs health assessment was conducted from January 2014- April 2014.

Based on current literature and guidance from the Kentucky Hospital Association, the following actions were taken as part of Baptist Health Lexington's community health needs assessment:

- The definition of "community" was established utilizing patient data regarding patient origin. The detail of this process is described in the Introduction under Process for Determining Service Area.
- The following were obtained for each county meeting our community definition using sources outlined in Appendix D:
 - Population demographics
 - Health factors and outcomes
 - Leading causes of death
- Healthcare Strategy Group (HSG) was engaged to analyze and estimate demand for physician services.
- Community input was provided through:
 - Fayette County Health Department
- Health risk factors were ranked according to prevalence in the community.
- Health needs were prioritized after review of the prevalence rankings and the information gathered in the steps above.

The process outlined above is documented in detail under Framework- Strategic Planning Model, subsection, Process/Methodology.



II. Executive Summary

The Affordable Care Act (ACA), enacted in March 2010, has added requirements for hospital organizations that have or seek to have 501(c)(3), tax-exempt status. The new provision, Internal Revenue Code (IRC) Section 501(r), requires that tax-exempt hospital organizations must:

- Conduct a Community Health Needs Assessment (CHNA) every three years
- Adopt an implementation strategy to meet the community health needs identified in the CHNA

The assessment must:

- Take into account input from persons who represent the broad interests of the community served by the hospital, including those with special knowledge of, or expertise in public health
- Be made widely available to the public
- Be completed every three years with the first being completed no later than fiscal year 2012

The assessment may:

- Be based on information collected by other organizations, such as public health agencies or nonprofit organizations
- Be conducted in collaboration with other organizations, including related organizations, other hospitals, and state and local agencies, such as public health departments

Source: Kentucky Hospital Association, Community Health Needs Assessment Toolkit

This document is a summary of all the available, relevant information and data collected during the community needs health assessment required by new legislation. It will serve as proof of compliance and a guide for the hospital until the next assessment.

The process illustrated in this document serves as the foundation for the prioritization and identification of the community's health needs and determination of healthcare resources to best meet those needs.





III. Framework- Strategic Planning Model A. Key Stakeholders

1. Baptist Healthcare System

Baptist Healthcare System, Inc. ("BHS") and Baptist Healthcare Affiliates, Inc. ("BHA"), a wholly controlled affiliate of BHS, own and operate all seven of the Baptist affiliated hospitals located in the Commonwealth of Kentucky. BHS and BHA own more than 1,600 licensed acute care hospital beds in Louisville, LaGrange, Lexington, Paducah, Madisonville, Richmond and Corbin and manage the 300 bed Hardin Memorial Hospital in Elizabethtown, KY.

2. Baptist Health Lexington

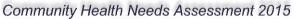
The key stakeholders from Baptist Health Lexington are:

- Baptist Health Lexington Administrative Board
- William G. Sisson, East Regional Executive and President of Baptist Health Lexington
- Executive Management Team
- Baptist Health Medical Group
- Physicians affiliated with Baptist Health Lexington

The following individuals served on the CHNA committee:

- Gary Barnes, MBA, Regional Director of Planning, Baptist Health
- Phil Brandenburg, MBA, Planning Analyst, Baptist Health
- Teresa Smith, MS, RD, LD, Director of Community Education and HealthwoRx, Baptist Health Lexington Phillip Brandenburg, Planning Analyst, Baptist Health
- Amanda Henson, MSHA, MBA, Vice President Oncology, Baptist Health Lexington
- Susan Mobley, MBA, BSN, RN, NE-BC, Vice President of Cardiovascular Services East Region, Baptist Health Lexington







III. Framework- Strategic Planning Model A. Key Stakeholders (continued)

3. Community

Community Stakeholders included representatives from the following organizations, businesses and agencies listed below. These representatives participated in the Community Health Needs Assessment and in the development of the Community Health Improvement Plan (CHIP).

- American Red Cross
- Alzheimer's Assoc. of Greater KY & Southern Indiana
- Community Action Council
- Bluegrass Area Agency of Aging
- Frontier Nursing University
- Bluegrass Regional MHMR
- Hope Center
- Baptist Health Lexington
- Kentucky Pink Connection
- Clark Co. Health Department
- Kentucky Utilities
- Lexington Fire & Emergency
- KY Dept. of Public Health Office of Health Equity & HIV/AIDS Branch

- Lexington HEALS Institute
- Lexington Clinic
- Lexington Police
- Lexington Fayette Co. Health Department
- Lexington Public Library
- Saint Joseph Hospital System
- PNC Bank
- Univ. of KY Healthcare
- Russell Cave Family Resource Center
- Univ. of KY Markey Cancer Center
- Univ. of KY Colleges of Dentistry, Nursing & Public Health

From the larger community stakeholders group, an eight (8) member CHIP Advisory Council was formed. This group will meet quarterly on an ongoing basis to track the progress of our community goals and objectives, and encourage sub-committee (action groups) to complete their assignments. The large stakeholders group will meet biannually to maintain chains of communication and receive updates on the overall progress of the CHIP. Following is the list of the CHIP Advisory Council members:

- Vickie Blevins, Kentucky Pink Connection
- Andrew Beckett, MPH, Lexington-Fayette County Health Department
- Dr. Ann Kelly, Univ. of Kentucky, College of Public Health
- Nancy Garth, RN, Univ. of Kentucky, Polk Dalton Clinic
- John Kim, Saint Joseph Hospital
- Mindy Sekhon, MPH, Lexington-Fayette County Health Department
- Teresa Smith, MS, RD, LD, Baptist Health Lexington
- Beth Willett, MPH, Clark County Health Department





To assess the needs of the greater community of the Lexington-Fayette County area in which Baptist Health Lexington resides, the hospital partnered with the Lexington-Fayette County Health Department as a participant in the MAPP process (Mobilizing for Action through Planning and Partnerships). The MAPP framework is a process designed to assess the community health status and needs, prioritize health issues and identify resources to address them. This is a community-driven process which engages the community and develops partnerships. The main objectives of the process were to:

Community Health Needs Assessment 2015

- Complete a comprehensive assessment to accurately depict the community's health status.
- Define key strategic issues, goals and strategies around those goals
- Develop a Community Health Improvement Plan
- Take action to create positive health outcomes

Because BHL's service area is defined as a seventeen (17) county area which includes Fayette County, additional assessment tools were utilized to compile an assessment of those areas. (Refer to Secondary Data Sources, **pg. 27**) By 2013, each of the counties within the BHL service area will have completed the MAPP process.

Community Assessment

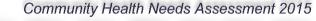
The comprehensive MAPP community assessment process involved the use of four assessments to create a well-rounded base of data & information. The four assessments included:

 <u>2010 Fayette County Assessment</u> – this assessment gathered community thoughts and opinions about issues of greatest importance to the community. The information was gathered through a survey mailed to 6,000 randomly selected households in Fayette County. In addition, 5 community focus group forums were conducted to collect qualitative data about issues in the community from under- represented groups in the survey return.

Community Focus Group Forums involved community members from the following neighborhood association areas:

- Cardinal Valley/Cross Keys
- Winburn/Russell Cave
- William Wells Brown/Arlington/Yates
- Pimlico/Greentree
- Meadowthorpe/Leestown Road







III. Framework- Strategic Planning Model A. Process/Methodology (continued)

- <u>Community Health Status Report</u> Fayette County health status data was compiled from the following secondary sources:
 - BRFSS Dataset from Centers of Disease Control and Prevention
 - KY Health Facts from Foundation for Healthy Kentucky
 - American Community Survey 2009
 - Centers for Medicare and Medicaid Services
 - National Center for Health Statistics
 - Lexington Fayette County Police Department
 - KY Cabinet for Health and Family Services
 - Substance Abuse and Mental Health Service Administration
 - U.S. Census 2010

Community Assessment (continued)

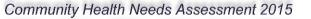
 Local Public Health System Assessment – This assessment provided a look at the strength and weaknesses of the Fayette County public health system as well as gaps in quality of care. Forty-five (45) community stakeholders met in June 2011 and responded to a series of questions from the National Public Health Performance Standard Local instrument designed by the Centers for Disease Control and Prevention.

Community Stakeholders included representatives from the following community organizations:

- American Red Cross
- Alzheimer's Assoc. of Greater KY & Southern Indiana
- Community Action Council
- Bluegrass Area Agency of Aging
- Frontier Nursing University
- Bluegrass Regional MHMR
- Hope Center
- Baptist Health Lexington
- Kentucky Pink Connection
- Clark Co. Health Department
- Kentucky Utilities
- Lexington Fire & Emergency
- KY Dept. of Public Health Office of Health Equity & HIV/AIDS Branch

- Lexington HEALS Institute
- Lexington Clinic
- Lexington Police
- Lexington Fayette Co. Health Department
- Lexington Public Library
- Saint Joseph Hospital System
- PNC Bank
- Univ. of KY Healthcare
- Russell Cave Family Resource Center
- Univ. of KY Markey Cancer Center
- Univ. of KY Colleges of Dentistry, Nursing & Public Health





III. Framework- Strategic Planning Model A. Process/Methodology (continued)

 Forces of Change Assessment – Also during the June 2011 community stakeholders meeting, the 45 community stakeholders (as listed above) compiled a list of identified factors that are or will be influencing the health status of our community.

Identifying Strategic Issues – In November 2011, the MAPP Coalition met to:

- review the data and supportive information gathered from the community assessment process,
- develop a manageable number of overarching strategic issues, and
- identify action strategies that would address those issues

The Fayette County Health Department initiatives are part of a 5 year process. Baptist Health Lexington has been an active participant in these initiatives and will continue to work with the Fayette County Health Department on issues surrounding obesity until the MAAP Coalition identifies other initiatives.

Service Area Assessment - The overall assessment is the results of an in-depth review of the 2014 Kentucky County Health Rankings compiled by the University of Wisconsin Population Health Institute in collaboration with the Robert Wood Johnson Foundation. Data analysis for each county included mortality and morbidity rates, health behaviors, clinical care, social and economic factors, and the physical environment. Additionally, each county received two summary ranks: Health Outcomes and Health Factors. Health outcomes represent how healthy a county is while health factors represent what influences the health of the county.





The U.S. Census Bureau has compiled population and demographic data based on the 2010 census. Truven Health Analytics, a company specializing in healthcare and demographics, has furnished this data on the county level to estimate population trends from 2014 to 2019. Population estimates by age and county for Baptist Health Lexington's community are presented in Exhibit 2.

	Baptist Health Lexington Community County Estimated 2014 Population and Projected 2019 Population											
County	Under 15	15-34 years	35-54 years	55-64 years	65+ Years	Total	Male	Female				
				Estima	ted 2014 Pop	ulation						
Anderson	4,305	5,187	6,289	2,803	2,948	21,532	10,511	10,790				
Bourbon	3,526	4,347	5,018	2,552	3,098	18,541	9,028	9,513				
Boyle	4,914		7,563	4,043	5,082	29,230	14,257	14,973				
Clark	6,674	8,240	9,878	4,937	5,648	35,377	17,239	18,138				
Estill	2,618	3,347	4,045	2,056	2,453	14,519	7,182	7,337				
Fayette	56,368	101,843	82,277	36,008	36,329	312,825	154,094	158,731				
Franklin	9,022	12,832	13,825	7,387	7,965	51,031	24,839	26,192				
Garrard	3,111	3,837	4,798	2,419	2,749	16,914	8,325	8,589				
Harrison	3,445	4,193	4,929	2,581	2,990	18,138	8,868	9,270				
Jessamine	10,401	13,332	13,219	5,992	6,270	49,214	23,976	25,238				
Lincoln	4,861	5,970	6,784	3,247	4,097	24,959	12,293	12,666				
Madison	15,310	28,377	21,964	9,976	11,000	86,627	42,048	44,579				
Mercer	4,004	4,943	5,810	3,188	3,792	21,737	10,630	11,107				
Nicholas	1,388	1,636	2,003	952	1,210	7,189	3,550	3,639				
Powell	2,465	3,030	3,334	1,655	1,809	12,293	6,107	6,786				
Scott	11,151	13,510	15,128	6,048	5,507	51,344	25,293	26,051				
Woodford	4,764	5,866	7,220	4,031	3,845	25,726	12,377	13,349				
Provider Service Area	148,327	228,118	214,084	99,875	106,792	797,196	390,617	406,948				
				Projec	ted 2019 Popu	lation						
Anderson	4,162	5,431	5,928	2,988	3,600	22,109	10,790	11,319				
Bourbon	3,367	4,565	4,509	2,594	3,551	18,586	9,066	9,520				
Boyle	4,751	8,007	7,028	4,156	5,829	29,771	14,531	15,240				
Clark	6,574	8,502	9,253	5,096	6,631	36,056	17,581	18,475				
Estill	2,414	3,314	3,650	2,049	2,776	14,203	7,017	7,186				
Fayette	59,249	98,710	87,472	38,716	45,066	329,213	162,414	166,799				
Franklin	9,058	13,009	13,188	7,660	9,442	52,357	25,506	26,851				
Garrard	3,071	3,926	4,409	2,580	3,250	17,236	8,487	8,749				
Harrison	3,237	4,301	4,367	2,608	3,396	17,909	8,765	9,144				
Jessamine	10,629	13,662	12,893	6,476	7,584	51,244	24,985	26,259				
Lincoln	4,571	6,030	6,102	3,266	4,557	24,526	12,080	12,446				
Madison	15,404	28,452	21,988	10,545	13,315	89,704	43,577	46,127				
Mercer	3,922	5,068	5,175	3,284	4,323	21,772	10,662	11,110				
Nicholas	1,285	1,635	1,768	968	1,321	6,977	3,439	3,538				
Powell	2,357	2,978	2,984	1,637	2,068	12,024	5,972	6,052				
Scott	11,226	14,295	15,136	6,836	7,182	54,675	26,934	27,741				
Woodford	4,535	6,334	6,395	4,335	4,666	26,265	12,648	13,617				
Provider Service Area	149,812	228,219	212,245	105,794	128,557	824,627	404,454	420,173				
								-				

Exhibit 2 Bantist Health La . . .





Exhibit 2 illustrates that the overall population is projected to increase over the next 5-year period from 797,196 to 824,627. The 65-plus age cohort that utilizes the majority of health care services is projected to increase from 106,792 to 128,557. The changes to the composition of the total community between male and female is projected to remain relatively constant over the next 5 years.

Exhibit 2.1 provides the percent difference for each county from an estimated 2014 to projected 2019 population. *Exhibit 2.1* illustrates that the overall population is projected to increase by 3.3 percent. The largest percentage of change will be in the 65-plus age cohorts. The 65-plus age cohort is projected to increases by 16.9 percent. This increase in the 65 and over age cohort will impact the amount and type of services required by the community.

County	Under 15	15-34 years	35-44 years	45-64 years	65+ Years	Total	Male	Female
			Percent	age Differend	e			
Anderson	-3.4%	4.5%	-6.1%	6.2%	18.1%	2.6%	2.6%	4.7%
Bourbon	-4.7%	4.8%	-11.3%	1.6%	12.8%	0.2%	0.4%	0.1%
Boyle	-3.4%	4.7%	-7.6%	2.7%	12.8%	1.8%	1.9%	1.8%
Clark	-1.5%	3.1%	-6.8%	3.1%	14.8%	1.9%	1.9%	1.8%
Estill	-8.5%	-1.0%	-10.8%	-0.3%	11.6%	-2.2%	-2.4%	- 2 .1%
Fayette	4.9%	-3.2%	5.9%	7.0%	19.4%	5.0%	5.1%	4.8%
Franklin	0.4%	1.4%	-4.8%	3.6%	15.6%	2.5%	2.6%	2.5%
Garrard	-1.3%	2.3%	-8.8%	6.2%	15.4%	1.9%	1.9%	1.8%
Harrison	-6.4%	2.5%	-12.9%	1.0%	12.0%	-1.3%	-1.2%	-1.4%
Jessamine	2.1%	2.4%	-2.5%	7.5%	17.3%	4.0%	4.0%	3.9%
Lincoln	-6.3%	1.0%	-11.2%	0.6%	10.1%	-1.8%	-1.8%	-1.8%
Madison	0.6%	0.3%	0.1%	5.4%	17.4%	3.4%	3.5%	3.4%
Mercer	-2.1%	2.5%	-12.3%	2.9%	12.3%	0.2%	0.3%	0.0%
Nicholas	-8.0%	-0.1%	-13.3%	1.7%	8.4%	-3.0%	-3.2%	-2.9%
Powell	-4.6%	-1.7%	-11.7%	-1.1%	12.5%	-2.2%	-2.3%	-12.1%
Scott	0.7%	5.5%	0.1%	11.5%	23.3%	6.1%	6.1%	6.1%
Woodford	-5.0%	7.4%	-12.9%	7.0%	17.6%	2.1%	2.1%	2.0%
Provider Service Area	1.0%	0.0%	-0.9%	5.6%	16.9%	3.3%	3.4%	3.1%

Exhibit 2.1 Central Baptist Hospital Community County Estimated 2014 Population VS Projected 2019 Population Percent Difference





Certain characteristics of a population can be factors in determining the health care services required by a community. The *Exhibit 2.2* is an analysis of the age distribution of the population for the primary community. This analysis is provided at the county and community level.

	nated 2014 Populatio	n and Proje		pulation wit				
County	Under 15 15	-34 years 35	-44 years 45	-64 years 6	5+ Years	Total	Male	Female
			Esti	mated 2014	Population			
Anderson	20.0%	41.0%	48.1%	39.9%	13.7%	100.0%	48.8%	50.1
Bourbon	19.0%	39.1%	45.7%	37.1%	16.7%	100.0%	48.7%	51.3
Boyle	16.8%	34.5%	50.9%	32.8%	17.4%	100.0%	48.8%	51.2
Clark	18.9%	38.7%	45.4%	36.8%	16.0%	100.0%	48.7%	51.3
Estill	18.0%	36.5%	45.6%	35.7%	16.9%	100.0%	49.5%	50.5
Fayette	18.0%	36.6%	64.2%	35.5%	11.6%	100.0%	49.3%	50.7
Franklin	17.7%	36.3%	49.0%	34.4%	15.6%	100.0%	48.7%	51.3
Garrard	18.4%	37.4%	44.7%	36.2%	16.3%	100.0%	49.2%	50.8
larrison	19.0%	38.8%	45.2%	37.2%	16.5%	100.0%	48.9%	51.1
lessamine	21.1%	43.4%	52.8%	41.2%	12.7%	100.0%	48.7%	51.3
incoln	19.5%	39.5%	47.1%	38.4%	16.4%	100.0%	49.3%	50.7
<i>l</i> adison	17.7%	36.4%	63.7%	34.3%	12.7%	100.0%	48.5%	51.5
Nercer	18.4%	37.7%	44.5%	36.0%	17.4%	100.0%	48.9%	51.1
licholas	19.3%	39.1%	45.0%	38.1%	16.8%	100.0%	49.4%	50.6
Powell	20.1%	40.4%	44.7%	36.3%	14.7%	100.0%	49.7%	55.2
Scott	21.7%	44.1%	51.9%	42.8%	10.7%	100.0%	49.3%	50.7
Voodford	18.5%	38.5%	43.9%	35.7%	14.9%	100.0%	48.1%	51.9
Provider Service Area	18.6%	38.0%	56.1%	36.4%	13.4%	100.0%	49.0%	51.0
			Proj	ected 2019	Population			
Anderson	18.8%	38.6%	48.0%	36.8%	16.3%	100.0%	48.8%	51.2
Bourbon	18.1%	37.1%	48.0%	35.4%	19.1%	100.0%	48.8%	51.2
Boyle	16.0%	32.7%	52.5%	31.2%	19.6%	100.0%	48.8%	51.2
Clark	18.2%	37.4%	46.0%	35.6%	18.4%	100.0%	48.8%	51.2
Estill	17.0%	34.4%	46.1%	33.6%	19.5%	100.0%	49.4%	50.6
ayette	18.0%	36.5%	59.2%	35.5%	13.7%	100.0%	49.3%	50.7
Franklin	17.3%	35.5%	48.4%	33.7%	18.0%	100.0%	48.7%	51.3
Garrard	17.8%	36.2%	44.9%	35.1%	18.9%	100.0%	49.2%	50.8
larrison	18.1%	36.9%	47.0%	35.4%	19.0%	100.0%	48.9%	51.1
lessamine	20.7%	42.5%	52.0%	40.5%	14.8%	100.0%	48.8%	51.2
incoln	18.6%	37.8%	48.4%	36.7%	18.6%	100.0%	49.3%	50.7
ladison	17.2%	35.3%	61.7%	33.4%	14.8%	100.0%	48.6%	51.4
lercer	18.0%	36.8%	45.6%	35.3%	19.9%	100.0%	49.0%	51.0
licholas	18.4%	37.4%	46.2%	36.3%	18.9%	100.0%	49.3%	50.7
Powell	19.6%	39.5%	49.2%	38.9%	17.2%	100.0%	49.7%	50.3
Scott	20.5%	41.7%	51.5%	40.5%	13.1%	100.0%	49.3%	50.7
Voodford	17.3%	35.9%	46.5%	33.3%	17.8%	100.0%	48.2%	51.8
Provider Service Area Source: Truven Health Analvtid	18.2%	37.0%	54.3%	35.7%	15.6%	100.0%	49.0%	51.0





Very similar to the 16.9 percent growth seen in the overall number of people in the 65-year-plus Age Cohort in *Exhibit 2, Exhibit 2.2* indicates that as a percent of total population for the community, the 65year-plus age cohort will make up 13.4 percent of the population in 2014 as compared to 15.6 percent in 2019.

While the relative age of the community population can impact community health needs, so can the ethnicity and race of a population. *Exhibit* 3 shows the population of the community by ethnicity by illustrating the Hispanic versus non-Hispanic residents. A review of this population indicates the highest Hispanic population is in Fayette County followed by the contiguous counties of Madison and Scott.

	Estimated	Baptist Health Lexington Community County Estimated 2014Population vs Projected 2019 Population with Percent of Difference											
		stimated 2014			ojected 2019		Percent D		Percen	t Total			
0tu		Non-	Tatal		Non-			Non-		Non-			
County	Hispanic	Hispanic	Total	Hispanic	Hispanic	Total	Hispanic	Hispanic	Hispanic	Hispanic			
Anderson County	391	21,141	21,532	542	21,567	22,109	38.62%	2.02%	1.82%	98.18%			
Bourbon County	1,452	17,089	18,541	1,708	16,878	18,586	17.63%	-1.23%	7.83%	92.17%			
Boyle County	1,000	28,230	29,230	1,274	28,497	29,771	27.40%	0.95%	3.42%	96.58%			
Clark County	1,063	34,314	35,377	1,325	34,731	36,056	24.65%	1.22%	3.00%	97.00%			
Estill County	117	14,402	14,519	140	14,063	14,203	19.66%	-2.35%	0.81%	99.19%			
Fayette County	22,655	290,170	312,825	25,389	303,824	329,213	12.07%	4.71%	7.24%	92.76%			
Franklin County	1,551	49,480	51,031	1,739	50,618	52,357	12.12%	2.30%	3.04%	96.96%			
Garrard County	442	16,472	16,914	524	16,712	17,236	18.55%	1.46%	2.61%	97.39%			
Harrison County	397	17,741	18,138	476	17,433	17,909	19.90%	-1.74%	2.19%	97.81%			
Jessamine County	1,494	47,720	49,214	1,718	49,526	51,244	14.99%	3.78%	3.04%	96.96%			
Lincoln County	534	24,425	24,959	712	23,814	24,526	33.33%	-2.50%	2.14%	97.86%			
Madison County	2,196	84,431	86,627	2,701	87,003	89,704	23.00%	3.05%	2.54%	97.46%			
Mercer County	596	21,141	21,737	729	21,043	21,772	22.32%	-0.46%	2.74%	97.26%			
Nicholas County	183	7,006	7,189	257	6,720	6,977	40.44%	-4.08%	2.55%	97.45%			
Powell County	157	12,136	12,293	194	11,830	12,024	23.57%	-2.52%	1.28%	98.72%			
Scott County	2,358	48,986	51,344	2,720	51,955	54,675	15.35%	6.06%	4.59%	95.41%			
Woodford County	1,793	23,933	25,726	1,956	24,309	26,265	9.09%	1.57%	6.97%	93.03%			

Exhibit 3 Baptist Health Lexington Community County





Exhibit 4 shows the population of the community by race by illustrating three different categories: white, black and other residents. A review of this population breakdown shows the largest percentage relative to the overall population of blacks are in Fayette and Madison Counties.

						Po	Exhil pulation	oit 4 Diversity	ý							
		Estimat	ed 2014:			Projected 2019				Percent Difference				Percent Total		
County	White	Black	Other	Total	White Black Other Total				White	Black	Other	Total	White	Black	Other	
Anderson	20,213	639	680	21,532	20,287	927	895	22,109	0.37%	45.07%	31.62%	2.68%	93.87%	2.97%	3.16%	
Bourbon	16,067	1,211	-3,077	14,201	15,867	1,262	1,457	18,586	-1.24%	4.21%	-147.35%	30.88%	113.14%	8.53%	-21.67%	
Boyle	25,383	2,097	1,336	28,816	25,793	2,063	1,491	29,347	1.62%	-1.62%	11.60%	1.84%	88.09%	7.28%	4.64%	
Clark	32,286	1,903	125	34,314	32,500	2,185	46	34,731	o.66%	14.82%	-63.20%	1.22%	94.09%	5.55%	0.36%	
Estill	14,211	84	107	14,402	13,780	155	128	14,063	-3.03%	84.52%	19.63%	-2.35%	98.67%	0.58%	0.74%	
Fayette	235,806	44,402	-33,979	246,229	246,229	45,481	12,114	303,824	4.42%	2.43%	-135.65%	23.39%	95.77%	18.03%	-13.80%	
Franklin	42,894	5,485	1,101	49,480	43,650	5,972	996	50,618	1.76%	8.88%	-9.54%	2.30%	86.69%	11.09%	2.23%	
Garrard	15,971	400	101	16,472	16,132	400	180	16,712	1.01%	0.00%	78.22%	1.46%	96.96%	2.43%	0.61%	
Harrison	17,127	451	163	17,741	16,625	540	268	17,433	-2.93%	19.73%	64.42%	-1.74%	96.54%	2.54%	0.92%	
Jessamine	45,462	1,620	638	47,720	46,994	1,806	726	49,526	3.37%	11.48%	13.79%	3.78%	95.27%	3.39%	1.34%	
Lincoln	22,842	602	725	24,169	22,133	654	863	23,650	-3.10%	8.64%	19.03%	-2.15%	94.51%	2.49%	3.00%	
Madison	78,570	4,122	1,739	84,431	80,166	4,827	2,010	87,003	2.03%	17.10%	15.58%	3.05%	93.06%	4.88%	2.06%	
Mercer	20,060	738	343	21,141	19,922	702	419	21,043	-0.69%	-4.88%	22.16%	-0.46%	94.89%	3.49%	1.62%	
Nicholas	6,972	56	161	7,189	6,710	67	200	6,977	-3.76%	19.64%	24.22%	-2.95%	96.98%	0.78%	2.24%	
Powell	11,913	121	259	12,293	11,529	174	321	12,024	-3.22%	43.80%	23.94%	-2.19%	96.91%	0.98%	2.11%	
Scott	46,054	2,757	2,533	51,344	48,783	3,166	2,726	54,675	5.93%	14.83%	7.62%	6.49%	89.70%	5.37%	4.93%	
Woodford	22,958	1,294	1,474	25,726	23,293	1,328	1,644	26,265	1.46%	2.63%	11.53%	2.10%	89.24%	5.03%	5.73%	





The socioeconomic characteristics of a geographic area influence the way residents access health care services and perceive the need for health care services within society. The economic status of an area may be assessed by examining multiple variables within the community. The following exhibits are a compilation of data that includes household income, labor force, employee by type of industry, unemployment rate, educational attainment, and poverty for the community served by Baptist Health Lexington. These standard measures will be used to compare the socioeconomic status of the counties that make up the community.

Exhibit 5 presents the average and median income for households in each county. Median and average income is projected to only slightly increase between 2014 and 2019.

Exhibit 5
Baptist Health Lexington
Estimated Family Income for 2014 and Projected Family Income for 2019 with Percent of

	,	• • •	Difference	,	,			
	Establishe	ed 2014	Projecte	d 2019	Percent Difference			
County Name	Median Income	Average Household Income	Median Income	Average Household Income	Median Income	Average Household Income		
Anderson	\$53,542	\$61,358	\$55,689	\$63,727	\$4.01	\$3.86		
Bourbon	\$43,136	\$55,611	\$45,136	\$58,644	\$4.64	\$5.45		
Boyle	\$37,616	\$51,877	\$36,410	\$50,536	(\$3.21)	(\$2.58)		
Clark	\$45,029	\$58,072	\$46,326	\$59,975	\$2.88	\$3.28		
Estill	\$28,750	\$40,216	\$30,114	\$42,386	\$4.74	\$5.40		
Fayette	\$49,041	\$70,153	\$53,362	\$76,646	\$8.81	\$9.26		
Franklin	\$45,352	\$60,485	\$46,023	\$61,490	\$1.48	\$1.66		
Garrard	\$42,155	\$52,722	\$45,675	\$57,849	\$8.35	\$9.72		
Harrison	\$37,918	\$49,315	\$38,728	\$50,459	\$2.14	\$2.32		
Jessamine	\$46,048	\$61,143	\$45,990	\$61,080	(\$0.13)	(\$0.10)		
Lincoln	\$31,582	\$39,163	\$31,761	\$39,448	\$0.57	\$0.73		
Madison	\$39,032	\$53,023	\$39,291	\$53,427	\$0.66	\$0.76		
Mercer	\$44,241	\$54,339	\$43,600	\$73,753	(\$1.45)	\$35.73		
Nicholas	\$38,906	\$46,964	\$39,438	\$47,887	\$1.37	\$1.97		
Powell	\$27,733	\$37,802	\$27,264	\$37,107	(\$1.69)	(\$1.84)		
Scott	\$54,645	\$65,970	\$53,040	\$64,394	(\$2.94)	(\$2.39)		
Woodford	\$52,678	\$68,567	\$52,785	\$68,759	\$0.20	\$0.28		





Exhibit 6 presents the average annual unemployment rates over the last five years for the area counties. As *Exhibit 6* illustrates, unemployment in all the community counties has improved significantly since 2009.

	•	Exhibit 6 Health Lexington oyment Rate (%)	-		
County	2009	2010	2011	2012	2013
Anderson	10.4	10.3	8.8	7.4	6.9
Bourbon	9.6	9.6	9	7.8	7.4
Boyle	11.3	11.8	11.4	9.5	9.4
Clark	11	10.7	9.9	8	7.6
Estill	12.4	12	11.1	8.7	8.5
Fayette	7.8	8	7.4	6.3	6.3
Franklin	8.9	8.7	8.1	6.7	6.6
Garrard	11.7	11.3	10.3	8.6	8.5
Harrison	11.3	10.8	9.8	7.5	7.2
Jessamine	9	9	8.4	7.1	6.9
Lincoln	12.5	12.5	12.5	10.3	10.8
Madison	9.1	9.1	7.7	6.6	6.6
Mercer	11.3	11.3	10.6	8.3	8
Nicholas	12.1	12.1	10.3	9.3	10.1
Powell	15.5	15.5	12.2	10	9.8
Scott	9.6	9.6	8.5	6.9	6.5
Woodford	8.2	8.2	7.3	5.9	5.9

Source: US Bureau of Labor Statistics





The Kentucky Cabinet for Economic Development indicates Baptist Health Lexington Community Area is supported by numerous major employers. *Exhibit 7* summarizes the major industries in the 17 counties that make up the community.

Major Industry	Major Industry Anderson County		Bourbon County Boyle County		ounty	Clark County Estill County		Fayette County		Franklin County		Garrard County				
	Employed	Percent	Employed	Percent	Employed I	Percent	Employed	Percent	Employed	Percent	Employed	Percent	Employed	Percent	Employed P	ercent
Agriculture, Forestry, Fishing,																
and Hunting		0.00%		0.00%	6 0	0.00%	22	0.20%	. (0.00%	1616	0.90%	0	0.00%	0	0.00%
Mining		0.00%		0.00%	6 0	0.00%	19	0.10%		0.00%	346	0.20%	0	0.00%	n/a	n/a
Construction		0.00%	12	2 1.80%	280	2.00%	542	4.30%	3	9 1.70%	7043	3.90%	727	2.40%	0	0.00%
Manufacturing	93	8 21.50%	132	3 20.00%	5 1942	14.20%	2653	20.90%		0.00%	12237	6.70%	2575	8.40%	250	12.00%
Trade, Transportation, and																
Utilities	90	4 20.70%	123	4 18.70%	2785	20.30%	2581	20.30%	41	7 18.10%	33845	18.60%	3247	10.70%	265	12.70%
Information	1	4 0.30%	3	1 0.50%	5 143	1.00%	114	0.90%	40	0 1.70%	5313	2.90%	465	1.50%	23	1.10%
Financial Activities	20	5 4.70%	21	7 3.30%	455	3.30%	379	3.00%	8	5 3.70%	8013	4.40%	1060	3.50%	69	3.30%
Services	69	9 16.00%	87	1 13.20%	5882	42.90%	4860	38.20%	51	3 22.30%	79508	43.80%	8973	29.40%	565	27.10%
Public Administration	25	3 5.80%	33	2 5.00%	5 741	5.40%	434	3.40%	104	4.50%	6435	3.50%	11069	36.30%	133	6.40%
Other	135	3 31.00%	2	4 0.00%	5 4	0.00%	2	0.00%		1 0.00%	83	0.00%	12	0.00%	n/a	n/a
				100.00)											
Total Employed	436	5 100.00%	661) %	13701	100.00%	12706	100.00%	2304	100.00%	181685	100.00%	30488	100%	2083	100.00%

Major Industry	Harrison	County	Jessamine	County	Lincoln (County	Madison	County	Mercer C	ounty	Nicholas	County	Powell (County	Scott C	ounty	Woodford	l County
	Employed	Percent	Employed	Percent	Employed	Percent	Employed	Percent	Employed	Percent	Employed	Percent	Employed	Percent	Employed	Percent	Employed	Percent
Agriculture, Forestry, Fishing,																		
and Hunting	0	0.00%	0	0.00%	12	0.30%	0	0.00%	0	0.00%	11	1.20%	n/a	n/a	0	0.00%	n/a	n/a
Mining	0	0.00%	0	0.00%	n/a	n/a	0	0.00%	0	0.00%	n/a	n/a	0	0.00%	0	0.00%	n/a	n/a
Construction	0	0.00%	1171	7.50%	215	5.20%	1072	3.20%	268	4.40%	12	1.30%	0	0.00%	382	1.70%	233	2.70%
Manufacturing	1130	23.80%	2599	16.70%	628	15.20%	4958	14.80%	1975	32.20%	46	5.10%	180	7.40%	8912	38.50%	1703	19.70%
Trade, Transportation, and																		
Utilities	633	13.40%	3707	23.90%	791	19.20%	4981	14.80%	868	14.20%	133	14.70%	565	23.20%	3030	13.10%	1351	15.60%
Information	55	1.20%	89	0.60%	14	0.30%	574	1.70%	35	0.60%	0	0.00%	11	0.50%	62	0.30%	62	0.70%
Financial Activities	114	2.40%	328	2.10%	121	2.90%	866	2.60%	136	2.20%	0	0.00%	98	4.00%	442	1.90%	218	2.50%
												3230.00						
Services	758	16.00%	4214	27.10%	863	21.00%	13945	41.50%	943	15.40%	292	%	381	15.70%	4792	20.70%	2121	24.60%
Public Administration	278	5.90%	555	3.60%	201	4.90%	1994	5.90%	219	3.60%	72	8.00%	232	9.50%	518	2.20%	278	3.20%
Other	1	0.00%	10	0.10%	2	0.00%	9	0.00%	1	0.00%	0	0.00%	n/a	n/a	2	0.00%	2	0.00%
				100.00	1													
Total Employed	4738	100.00%	15541	%	4119	100.00%	33565	100.00%	6129	100.00%	904	100.00%	2431	100.00%	23124	100.00%	8637	100.00%





Exhibit 8 illustrates the major employers by county with more than 100 employees.

Exhibit 8

Baptist Health Lexington

Employment by Top Employers (Greater Than 100 Employees)

		1																
Firm	Year Established		Bourbon	Boyle	Clark	Estill	Fayette	Franklin	Garrard	Harrison	Jessamine	Lincoln	Madison	Mercer	Nicholas	Powell	Scott	Woodford
Florida Tile Inc	1969	220																ļ
General Cable	1974	251																ļ
Wild Turkey Distillery	1855	151																ļ
YKK Snap Fasteners America Inc.	1955	145																
Avantor Performance Materials	1978		235															
CMWA	1986		504															
Pizza Wholesale of Lexington Inc.	2004		160															
Vermont Castings Group	1994		300															
American Greetings	1967			641														
Berry Plastics Corp	1978			215														
Dana Corporation	1987			257														
Denyo Manufacturing Corp	1995			111														
Intelligrated Inc.	1974			138														
National Office Furniture	1946			141														
RR Donnelley	1985			658													130	
Advanced Green Components LLC	1997				100													
AMZN wacs Inc	2012				400													
Catalent Pharma Solutions	1992				400													
East KY Power Cooperative Inc.	1941				300													
General Dynamics Information Tech Inc.					208													
Infiltrator Systems Inc.	1986				158													
Leggett & Platt Inc	1910				250												227	
Osram Sylvania	1953				205													656
Pepsi-Cola Bottling Co.	1965				117		368											
Quality Manufacturing Inc.	1965				124													
Save-A-Lot Distribution Center	1998				210													
The Freeman Corporation	1913				223													
Univance Inc.	1997				127													
Walle Corp	1991				140													
Winchester Farms Dairy	1982				183													
Carhartt Inc.	1889					130												
Amazon.com	2000						1100											
Aramark Uniform Services	2005						333											
Ashland Consumer Markets (valvoline)	1980						694											
Big Ass Fans	2002						596											
Galls LLC	1973						640											
IBM Global Services	1976						500											
Jif Plant	1957						279											
Lexington Dixie Plant	1957						280											
Lexmark International Inc	1991						2154											
Link-Belt Construction Equipment Co.	1974						750											
Lockheed Martin	1985						1470											
Schneider Electric	1955						496											
Tempur Sealy International	2000	1					490 386											
Trane Lexington	1963						891											
UPS	1903 N/A						591 587											
Webasto Roof Systems Inc.	1998						592											
Xerox	2002						2545						150					
Beam Suntory							~ 545	298					+50					
Beam Suntory Buffalow Trace Distillery	1901 1775							298 378										
	-113	I	1	L	l	l	1	-/v		·	1	t	I	t	I			·





Firm	Year Established	Anderson	Bourbon	Boyle	Clark	Estill	Fayette	Franklin	Garrard	Harrison	Jessamine	Lincoln	Madison	Mercer	Nicholas	Powell	Scott	Woodford
Greenheck Fan Corp	1996							200										
Harrod Concrete and Stone Co.	1970							130										
HP Enterprise Services	2006							165										
Meritor Inc.	1992							150										
Montaplast of North America	1992							760										
Nashville Wire Products	1990							100										
TOPY America Inc.	1985							300										
3M	1969									511								
E D Bullard Company	1972									262								
Albaad fem	1979										130							
Alltech inc	1980										450							
Amcor Rigid Plastics	1982										235							
CW Assemblies LLC	1978										110							
Donaldson Co. Inc.	1979										210							
McKechnie Vehicle Components	1979										391							
McLane Cumberland	1995			1							423							
R J Corman Railroad Group LLC	1973										281							
RockTenn	1970										220							
Sargent & Greenleaf Inc	1973										130						r – †	
Brake Parts Inc LLC	1989										2	129						
DecoArt Inc	1977											125						
Lincoln Manufacturing USA LLC	1995											109						
AGC Glass Co NA	1997											109	168					
Blue Grass Chemical Agent Destruction	-33/												200					
Pilot Plant	2003												220					
EnerSys	1976												450					
Gill GRS & S	2004												186					
Kokoku Rubber Inc	1988												111					
Qualex Machining	1994												100				300	
Quanex Building Products	1995												235					
Richmond Auto Parts Technology Inc	1998												186					
Sherwin-Williams Company	1976												365					
The Okonite Company	1969												249					
Corning Incorporated	1952													420				
Hitachi Automotive Systems Americas																		
Inc	1986													1100				
KeyTronicsEMS	2000													100				
Toyota Boshoku Kentucky LLC	1988													162				
Wausau Paper Corp	1990													550				
Aichi Forge USA Inc	1985																327	
International Crankshaft Inc	1990																261	
Johnson Controls Inc	1993																818	
ORBIS Corporation	1994			1													110	
Orica Ground Support	1981			1													100	
Phoenix Transportation Services	1994			1													270	
Toyota Logistic Services	1989																270 142	
Toyota Motor Manufacturing Kentucky	1988																7800	
Toyota Tsusho America Inc.	1986																520	
Transfrieght LLC	2004																520 120	
																		200
Pilkington North America	1987																	300
QuadGraphics	1962															<u> </u>		540
Yokohama Industries Americas	1989			I					I	I		l	I	I	1	l	تـــــــــــــــــــــــــــــــــــــ	341

Source: Kentucky Cabinet for Economic Development





Exhibit 9 presents the percentage of total population in poverty (including under age 18) and median household income for households in each county. In 2013 a family of four was considered below the poverty line if their annual household income is below \$23,624

Exhibit 9 Baptist Health Lexington Community County Poverty Estimate: Percentage of Total Population in Poverty and Median Household Income						
County	2012 All Persons	Under 19	2012 and 2 Median Income	2013 2013 All Persons	Under 19	Median Income
Anderson	11.0%					
Bourbon	18.3%					
Boyle	17.8%					. ,
Clark	14.8%		. ,			
Estill	27.8%		. ,			
Fayette	17.7%		. ,			. ,
Franklin	16.2%		. ,			
Garrard	18.5%					
Harrison	18.9%					. ,
Jessamine	15.7%					. ,
Lincoln	25.2%					
Madison	22.3%					. ,
Mercer	17.6%		. ,	16.4%		. ,
Nicholas	19.8%					
Powell	28.1%	41.9%			40.8%	
Scott	10.9%	15.6%	63,063	10.5%	5 14.4%	\$ 61,906
Woodford	10.5%	16.4%	58,205	11.0%	5 16.2%	\$ 59,233

Source: US Census Bureau, Small Area Estimate Branch





Exhibit 10 presents health insurance coverage status by age (under 65 years) and income (at or below 400 percent) of poverty for each county.

				2013						
		All Inco	me Levels	At or Below 400% FPL						
County	Under 65 Uninsured	Percent Uninsured	Under 65 Insured		Under 65 Uninsured	Percent Uninsured	Under 65 Insured	Percent Insured		
Anderson	2809	15.0%	15859	85.0%	2528	19.4%	10531	80.6%		
Bourbon	13029	21.4%	5 12849	78.6%	3195	26.5%	8862	73.5%		
Boyle	3704	17.1%	5 17911	82.9%	3389	21.6%	12324	78.4%		
Clark	4482	15.2%	25053	84.8%	4005	19.4%	16690	80.6%		
Estill	2344	19.6%	5 9593	80.4%	2201	22.0%	7823	78.0%		
Fayette	44183	16.9%	216932	83.1%	39836	23.6%	129251	76.4%		
Franklin	6936	17.2%	33294	82.8%	6271	22.9%	21059	77.1%		
Garrard	2792	19.8%	5 11319	80.2%	2539	23.8%	8142	76.2%		
Harrison	2753	17.9%	5 12665	82.1%	2529	21.6%	9154	78.4%		
Jessamine	7337	17.5%	34696	82.5%	6644	22.5%	22888	77.5%		
Lincoln	4249	21.0%	5 15983	79.0%	3976	23.7%	12786	76.3%		
Madison	1069	16.1%	58114	83.9%	10184	20.5%	39513	79.5%		
Mercer	2869	16.4%	5 14605	83.6%	2601	20.6%	10000	79.4%		
Nicholas	1250	21.5%	4558	78.5%	1158	24.3%	3604	75.7%		
Powell	2046	19.3%	8552	80.7%	1923	21.3%	7095	78.7%		
Scott	6024	13.9%	37260	86.1%	5327	20.4%	20805	79.6%		
Woodford	3497	16.7%	5 17487	83.3%	3112	23.9%	9932	76.1%		

Exhibit 10 Baptist Health Lexington Health Insurance Coverage Status by Age and Income

Source: US Census Bureau, SAHIE/State and Income Characteristics





Exhibit 10 presents health insurance coverage status by age (under 65 years) and income (at or below 400 percent) of poverty for each county.

				2013						
		All Incor	ne Levels	At or Below 400% FPL						
County	Under 65 Uninsured	Percent Uninsured	Under 65 Insured		Under 65 Uninsured	Percent Uninsured	Under 65 Insured	Percent Insured		
Anderson	2809	9 15.0%	15859	85.0%	2528	19.4%	۶ <u>10531</u>	. 80.6%		
Bourbon	13029) 21.4%	12849	78.6%	3195	26.5%	6 8862	73.5%		
Boyle	3704	17.1%	17911	82.9%	3389	21.6%	<u>12324</u>	78.4%		
Clark	4482	2 15.2%	25053	84.8%	4005	19.4%	i 16690	80.6%		
Estill	2344	19.6%	9593	80.4%	2201	. 22.0%	5 782 3	78.0%		
Fayette	44183	3 16.9%	216932	83.1%	39836	23.6%	۶ <u>129251</u>	76.4%		
Franklin	6936	5 17.2%	33294	82.8%	6271	. 22.9%	2105 9	77.1%		
Garrard	2792	19.8%	11319	80.2%	2539	23.8%	6 8142	76.2%		
Harrison	2753	3 17.9%	12665	82.1%	2529	21.6%	9154	78.4%		
Jessamine	7337	7 17.5%	34696	82.5%	6644	22.5%	6 22888	77.5%		
Lincoln	4249	9 21.0%	15983	79.0%	3976	23.7%	۶ 12786	76.3%		
Madison	1069	9 16.1%	58114	83.9%	10184	20.5%	39513	79.5%		
Mercer	2869	9 16.4%	14605	83.6%	2601	. 20.6%	۶ <u>10000</u>	79.4%		
Nicholas	1250) 21.5%	4558	78.5%	1158	24.3%	3604	75.7%		
Powell	2046	5 19.3%	8552	80.7%	1923	21.3%	6 7095	78.7%		
Scott	6024	13.9%	37260	86.1%	5327	20.4%	20805	79.6%		
Woodford	3497	7 16.7%	17487	83.3%	3112	23.9%	6 9932	76.1%		

Exhibit 10 Baptist Health Lexington Health Insurance Coverage Status by Age and Income

Source: US Census Bureau, SAHIE/State and Income Characteristics



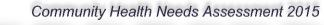




Exhibit 11 presents educational attainment by county for each of the 17 counties in Baptist Health Lexington's Community.

Baptist Health Lexington Education Attainment - Total Population 2014					
	2014 Pop	oulation			
	Graduated	Bachelor's Degree	Graduate/Professional		
County	From High School		Degree		
Anderson	26.0%	7.5%	5.2%		
Bourbon	27.4%	7.3%	3.5%		
Boyle	23.7%	8.3%	7.0%		
Clark	25.0%	8.3%	4.2%		
Estill	31.7%	2.2%	2.5%		
Fayette	13.9%	15.1%	11.3%		
Franklin	23.3%	11.6%	7.4%		
Garrard	30.3%	6.7%	3.1%		
Harrison	28.3%	4.8%	3.8%		
Jessamine	18.8%	10.7%	6.3%		
Lincoln	30.7%	3.5%	2.9%		
Madison	18.7%	9.8%	7.5%		
Mercer	27.9%	6.7%	5.7%		
Nicholas	28.4%	4.7%	2.9%		
Powell	29.9%	3.6%	3.4%		
Scott	19.8%	10.0%	6.8%		
Woodford	21.5%	12.3%	8.0%		

Exhibit 11





IV. Profiling the Community

B. Primary Data

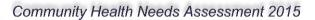
- 1. Lexington-Fayette County Community Health Improvement Plan (Appendix A)
- 2. Community Health Status Report Fayette County 2011 (Appendix B)
- 3. Community Assessment Aggregate Report Worksite Wellness Business/Industry Profile (Appendix C)

C. Secondary Data

Health Status of Community

The health of a community depends on many different factors including the environment, education and jobs, access to and quality of healthcare and individual behaviors. This section summarizes the health status of the seventeen (17) counties within the Baptist Health Lexington service area: Anderson, Bourbon, Boyle, Clark, Estill, Fayette, Franklin, Garrard, Harrison, Jessamine, Lincoln, Madison, Mercer, Nicholas, Powell, Scott and Woodford. This assessment is the results of an in-depth review of the 2014 Kentucky County Health Rankings compiled by the University of Wisconsin Population Health Institute in collaboration with the Robert Wood Johnson Foundation. Data analysis for each county included mortality and morbidity rates, health behaviors, clinical care, social and economic factors, and the physical environment. Additionally, each county received two summary ranks: Health Outcomes and Health Factors. Health outcomes represent how healthy a county is while health factors represent what influences the health of the county. Following are the health status summaries for each of our seventeen counties. (*Note: Kentucky has 120 counties*)







Anderson

Health Outcomes Rank – 24 Health Factors Rank – 5

Strengths:
Well insured
Low diabetes
Low children in poverty
Good quality of life measures
Decreased smoking rates

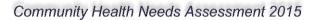
Challenges: Obesity Alzheimer's death rates Cardiovascular deaths Cancer deaths Physical inactivity

🌺 🌌 🐖 🎲 🐲

Leading Causes of Death: Heart Disease Cancer

	Anderson		
	County	Kentucky	Nation
Health Outcomes	,		
Mortality			
Premature death	8,278	8,900	5,200
Morbity			
Poor or fair health	18%	21%	10%
Poor physical health days	3.7	4.8	2.5
Poor mental health days	2.4	4.3	2.3
Low birthweight	9.80%	9.10%	5.90%
Health Factors			
Health Behaviors			
Adult smoking	19%	26%	14%
Adult obesity	33%	32%	25%
Food environment index	7.8	7.2	8.4
Physical inactivity	31%	29%	20%
Access to exercise opportunities	84%	72%	92%
Excessive drinking	0	12%	10%
Alcohol-impaired driving deaths	36%	29%	14%
Sexually transmitted infections	295	394	138
Teen births	47	48	20
Clinical Care	47	40	20
Uninsured	14%	16%	11%
Primary care physicians	2,716:1	1,551:1	1,045:1
Dentists	1,983:1	1,683:1	1,377:1
Mental health providers	1,148:1	621:01:00	386:01:00
Preventable hospital stays	1,148.1	94	41
	86%	85%	90%
Diabetic monitoring Mammography screening	62.20%	60.10%	70.70%
	62.20%	00.10%	70.70%
Social & Economic Factors	96%	86%	
High school graduation	90% 60.50%	58.10%	71.00%
Some college	7.10%	8.30%	4.00%
Unemployment			4.00%
Children in poverty	19%	26%	
Income inequality	3.2	5.1	3.7
Children in single-parent households	33%	34%	20%
Social associations	11.5	10.8	22
Violent crime	82	235	59
Injury deaths	75	81	50
Physical Environment			
Air pollution - particulate matter	13.3	13.5	9.5
Drinking water violations	0%	9%	0%
Severe housing problems	10%	14%	9%
Driving alone to work	81%	83%	71%
Long commute - driving alone	35%	28%	15%
Leading Causes of Death (Rate for all ages)			







Bourbon

Health Outcomes Rank – 35 Health Factors Rank – 36

Exhibit 13.2

Strengths:	C
Low Alzheimer's death rate	D
Low stroke deaths	U
Low unemployment rate	C
	S

Challenges: Diabetes Uninsured population Cardiovascular deaths Smoking Physical inactivity Obesity

Ma 🔤 🐖 🚳 🐲

Leading Causes of Death: Heart Disease Cancer

CAMBIN 13.2 Obesity			
	Bourbon		
	County	Kentucky	Nation
Health Outcomes			
Mortality			
Premature death	8,161	8,900	5,200
Morbidity			
Poor or fair health	16%	21%	10%
Poor physical health days	4.3	4.8	2.5
Poor mental health days		4.3	2.3
Low birthweight	9.70%	9.10%	5.90%
Health Factors			
Health Behaviors			
Adult smoking	21%	26%	14%
Adult obesity	32%	32%	25%
Food environment index	7.4	7.2	8.4
Physical inactivity	36%	29%	20%
Access to exercise opportunities	76%	72%	92%
Excessive drinking		12%	10%
Alcohol-impaired driving deaths	35%	29%	14%
Sexually transmitted infections	265	394	138
Teen births	51	48	20
Clinical Care			
Uninsured	19%	16%	11%
Primary care physicians	1,665:1	1,551:1	1,045:1
Dentists	1,538:1	1,683:1	1,377:1
Mental health providers	1,428:1	621:01:00	386:01:00
Preventable hospital stays	77	94	41
Diabetic monitoring	84%	85%	90%
Mammography screening	63.20%	60.10%	70.70%
Social & Economic Factors			
High school graduation	91%	86%	
Some college	48.80%	58.10%	71.00%
Unemployment	7.60%	8.30%	4.00%
Children in poverty	26%	26%	13%
Income inequality	5.2	5.1	3.7
Children in single-parent households	36%	34%	20%
Social associations	10.5	10.8	22
Violent crime	153	235	59
Injury deaths	91	81	50
Physical Environment			
Air pollution - particulate matter	13	13.5	9.5
Drinking water violations	46%	9%	0%
Severe housing problems	13%	14%	9%
Driving alone to work	79%	83%	71%
Long commute - driving alone	34%	28%	15%
	0170	23/0	10/1



Community Health Needs Assessment 2015



Boyle

Health Outcomes Rank – 30 Health Factors Rank – 26

Strengths:	Challenges:
Access to healthcare	Obesity
Low children in poverty	Cancer deaths
	Cardiovascular deaths
	Diabetes
	Smoking
	Alzheimer's death rate
	Uninsured population
Exhibit 13.3	Physical inactivity

Leading Causes of Death: Diseases of the heart Malignant neoplasms

Exhibit 13.3	Physical inactivity		
	Boyle County	Kentucky	Nation
Health Outcomes			
Mortality			
Premature death	8,518	3 8,900	5,200
Morbidity			
Poor or fair health	139	6 21%	5 109
Poor physical health days		4.8	
Poor mental health days	5.4		
Low birthweight	8.309	6 9.10%	5.90%
Health Factors			
Health Behaviors			
Adult smoking	219		
Adult obesity	309		
Food environment index	6.5		
Physical inactivity	269		
Access to exercise opportunities	629		
Excessive drinking		12%	
Alcohol-impaired driving deaths	109		
Sexually transmitted infections	513		
Teen births	40	48	20
Clinical Care			
Uninsured	169		
Primary care physicians	1,102:1	1,551:1	1,045:1
Dentists	1,319:1	1,683:1	1,377:1
Mental health providers	604:01:0		
Preventable hospital stays	68		
Diabetic monitoring	849		
Mammography screening	58.90%	60.10%	70.70%
Social & Economic Factors			
High school graduation	90%		
Some college	57.209		
Unemployment	9.60%		
Children in poverty	259		
Income inequality	4.8		
Children in single-parent households	419		
Social associations	16.4		
Violent crime	225		
Injury deaths		1 81	. 50
Physical Environment			
Air pollution - particulate matter	13.2		
Drinking water violations	29		
Severe housing problems	129		
Driving alone to work	799		
Long commute - driving alone	219	6 28%	159
Leading Causes of Death (Rate for all ages)			

🎎 🔤 帐 🕼 💓



Community Health Needs Assessment 2015



Clark

Health Outcomes Rank – 73 Health Factors Rank – 53

Strengths: Low diabetes Lung disease deaths

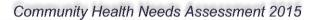
Challenges: Obesity Physical inactivity Uninsured population Alzheimer's death rate Smoking Cancer deaths Cardiovascular deaths

🏡 💹 🚧 🕵

Leading Causes of Death: Heart Disease Cancer

Exhibit 13.4			
	Clark		
	County	Kentucky	Nation
Health Outcomes	· · · · ·		
Length of Life			
Premature death	9,419	8,900	5,200
Quality of Life		-	
Poor or fair health	20%	21%	10%
Poor physical health days	6.5	4.8	2.5
Poor mental health days	4.8	4.3	2.3
Low birthweight	10.20%	9.10%	5.90%
Health Factors			
Health Behaviors			
Adultsmoking	40%	26%	14%
Adult obesity	31%	32%	25%
Food environment index	7.6	7.2	8.4
Physical inactivity	27%	29%	20%
Access to exercise opportunities	73%	72%	92%
Excessive drinking		12%	10%
Alcohol-impaired driving deaths	19%	29%	14%
Sexually transmitted infections	450	394	138
Teen births	55	48	20
Clinical Care			
Uninsured	16%	16%	11%
Primary care physicians	1,988:1	1,551:1	1,045:1
Dentists	2,226:1	1,683:1	1,377:1
Mental health providers	2,095:1	621:01:00	386:01:00
Preventable hospital stays	73	94	41
Diabetic monitoring	87%	85%	90%
Mammography screening	61.40%	60.10%	70.70%
Social & Economic Factors			
High school graduation	90%	86%	
Some college	57.30%	58.10%	71.00%
Unemployment	7.80%	8.30%	4.00%
Children in poverty	26%	26%	13%
Income inequality	4.6	5.1	3.7
Children in single-parent households	29%	34%	20%
Social associations	13.4	10.8	22
Violent crime	295	235	59
Injury deaths	109	81	50
Physical Environment			
Air pollution - particulate matter	13	13.5	9.5
Drinking water violations	41%	9%	0%
Severe housing problems	13%	14%	9%
Driving alone to work	83%	83%	71%
Long commute - driving alone	34%	28%	15%
Leading Causes of Death (Rate for all ages)			







Estill

Health Outcomes Rank – 97 Health Factors Rank – 82

Strengths:

Exhibit 13.5

Low Alzheimer's death rate	
LOW AIZHEITHEI S GEALTTALE	

Challenges:


Uninsured population Physical inactivity Diabetes Cardiovascular deaths Smoking Cancer deaths Accidents death rate Obesity

🎎 🌬 候 🞲 💈

Leading Causes of Death: Heart Disease Cancer

Length of Life12,4128,9005Premature death29%21%29%21%Poor of lar health 4ays4.54.84.8Poor physical health days6.64.35Low birthweight9.50%9.10%5.Health Factors9.50%9.10%5.Health Factors35%26%4.4Adult smoking36%26%26%Adult smoking36%26%26%Adult smoking35%26%26%Adult smoking35%29%25%Scessive drinking12%25%Stocessive drinking12%25%Alcohol-Impaired driving deaths152394Een births6548116%Dinisured18%16%110Dentists2,899:11,551:11,0Dentists2,289:11,551:11,0Orenities2,899:11,551:11,0Dentists2,260%60.10%70.Scielal & Scondinic Factors9%85%High schol graduation26%70.Scielal & Scondinic Factors12%14%High schol graduation2,40%26%Childen in single-parent households12%14%Violent crime72235Childen in single-parent households12%14%Scielal & Scondinic Factors12%14%High schol graduation12%14%Scielal & Scondinic Factors12% <th>-xinale - J. J Obesity</th> <th></th> <th></th> <th></th>	-xinale - J. J Obesity			
Health Outcomes Image: Control of the second s		Estill		
Health Outcomes Image: Control of the second s		County	Kentucky	Nation
Premature death12,4128,9005Quality of Life29%21%7Poor or fair health29%21%7Poor physical health days6.64.37Poor mental health days6.64.35Low birthweight9.50%9.10%5.Health Flattors36%26%7Adult sonoking36%26%7Adult sonoking31%32%7Adult sonoking31%32%7Adult sonoking6.87.27Physical inactivity33%29%7Adult sonoking6.87.27Adult sonoking76%72%7Adult sonoking76%72%7Adult sonoking1523947Adult sonoking1523947Adult sonoking1523941Atomole and advisored driving deaths152394Uninsured18%16%1Primary care physicians2,809:11,551:11,0Dentists2,070:11,683:11,33Primary care physicians2,809:11,551:11,0Dentists2,60%50.170.3661820.6%Adult sonography screening62.40%60.10%70.Sone college32.60%51.11.01.0Anamography screening555.11.11.0Children in poverty6.55.11.1 <t< td=""><td>Health Outcomes</td><td></td><td></td><td></td></t<>	Health Outcomes			
Duality of Life 29% 21% Poor or fair health 29% 21% Poor physical health days 4.5 4.8 Poor metal health days 6.6 4.3 Poor metal health days 9.50% 9.10% 5. Health Rehaviors 36% 26% 4.4 Adult smoking 36% 26% 4.5 Adult smoking 6.8 7.2 Physical matrixity 33% 29% Access to exercise opportunities 76% 72% 5.5 3.4 Alcohol-impaired driving deaths 152 394 16% 1152 394 Eren births 6.5 48 11.3 1.0 3.66:0 70. 55:1 1.0 3.66:0 <td>Length of Life</td> <td></td> <td></td> <td></td>	Length of Life			
Poor or fair health 298 218 Poor prisical health days 4.5 4.8 Poor metal health days 6.6 4.3 Low birthweight 9.509 9.108 5. Health Rectors 3686 2686 Adult smoking 3686 2686 Adult smoking 3686 2686 Adult obesity 3134 3236 Food environment index 6.8 7.2 Physical inactivity 3336 2996 Access to exercise opportunities 7676 7296 Excessive drinking 1796 2986 Actool-impaired driving deaths 152 394 Ereen births 65 48 111 Linkal Care 1896 1686 Uninsured 1,317:1 621:0100 386:00 Preventable hospital stays 105 94 Diabetic monitoring 2,0700:1 1,883:1 1.3 Mertal health providers 2,2070:1 1,683:1 1.3 Diabetic monitor	Premature death	12,412	8,900	5,200
Poor physical health days 4.5 4.8 Poor metal health days 6.6 4.3 Poor metal health days 9.50% 9.10% 5. Health Retors 9.50% 9.10% 5. Health Retors 36% 26% Adult smoking 36% 26% Adult smoking 36% 26% Adult smoking 6.8 7.2 Physical inactivity 33% 29% Access to exercise opportunities 76% 72% Scessive drinking 12% 4 Alcohol-impaired driving deaths 17% 29% Sexually transmitted infections 152 394 Perimary care physicians 2,899:1 1,551:1 1.0 Dentists 2,070:1 1,883:1 13.3 Orientsta 2,070:1 1,883:1 13.3 Obabetic monitoring 90% 85% 94 Obabetic monitoring 96% 86% 95 Some college 32.60% 58.10% 71. </td <td>Quality of Life</td> <td></td> <td></td> <td></td>	Quality of Life			
Poor mertal health days 6.6 4.3 Low birthweight 9.50% 9.10% 5. Health Ractors	Poor or fair health	29%	21%	10%
Low birthweight 9.10% 9.10% 5. Health Factors 36% 26% Adult smoking 36% 26% Adult smoking 31% 32% Code environment index 6.8 7.2 Physical inactivity 33% 29% Adult obesity 33% 29% Excess to excise opportunities 76% 72% Excessive drinking 12% 12% Alcohol-impaired driving deaths 152 394 Eene births 65 48 Clinical Care 10% 10% Drinsured 18% 16% Primary care physicians 2,899:1 1,551:1 1,0 Dentists 2,070:1 1,683:1 1,3 Obetict monitoring 90% 85% 6 Mammography screening 62.40% 60.10% 70. Social & Economic Factors 1 6 6 6 High school graduation 96% 86% 7 6 <tr< td=""><td>Poor physical health days</td><td>4.5</td><td>4.8</td><td>2.5</td></tr<>	Poor physical health days	4.5	4.8	2.5
Health Factors Health Factors Health Eacors Health Behaviors Adult snoking Signature Sig	Poor mental health days	6.6	4.3	2.3
Health Behaviors 36% 26% Adult smoking 36% 26% Adult smoking 31% 32% Food environment index 6.8 7.2 Physical inactivity 33% 29% Access to exercise opportunities 76% 72% Excessive drinking 12% 12% Alcohol-impaired driving deaths 152 394 Eene births 65 48 Clinical Care 152 394 Uninsured 18% 16% Primary care physicians 2,070:1 1,683:1 1,3 Mental health providers 1,317:1 621:01:00 386:00 Preventable hospital stays 105 94 100 Diabetic monitoring 90% 85% 6 Mammography screening 62.40% 60.10% 70. Social & Economic Factors 8.30% 71. 44% 55 5.1 1 Inemployment 8.70% 8.30% 4. 60% 60% <t< td=""><td>Low birthweight</td><td>9.50%</td><td>9.10%</td><td>5.90%</td></t<>	Low birthweight	9.50%	9.10%	5.90%
Adult smoking 36% 26% Adult smoking 31% 32% Food environment index 6.8 7.2 Physical inactivity 33% 29% Access to exercise opportunities 76% 72% Excessive drinking 12% 12% Alcohol-impaired driving deaths 17% 29% Sexually transmitted infections 65 48 Clinical Care 18% 16% Uninsured 18% 16% Primary care physicians 2,899:1 1,551:1 1,0 Dentists 2,070:1 1,683:1 1,3 Mental health providers 2,249 366:0 70. Social & Economic Factors 105 94 0 Diabetic monitoring 90% 85% 70. Social & Economic Factors 105 94 70. Jienemoloyment 8.07% 8.03% 4. Children in poverty 40% 26% 70. Social & Economic Factors 12	Health Factors			
Adult obesity 31% 32% Food environment index 6.8 7.2 Physical inactivity 33% 29% Access to exercise opportunities 76% 72% Excessive drinking 12% 12% Alcohol-Impaired driving deaths 152 394 Sexually transmitted infections 152 394 Ieen births 65 48 Clinical Care 1 10% Junisured 18% 16% Primary care physicians 2,899:1 1,551:1 1,0 Dentists 2,070:1 1,683:1 1,3 Mental health providers 1,317:1 621:01:00 386:0 Preventable hospital stays 105 94 96% 86% Diabetic monitoring 90% 85% 96% 86% 55 5 1 Unemployment 8.70% 8.30% 4. 4. 4. 4. 6.6% 6. 6.6% 6. 6.5 4. 6.5 4. 6.5 6.5 6.5 6.5 6.5 6.5 6.5	Health Behaviors			
Food environment index6.87.2Physical inactivity33%29%Access to excise opportunities76%72%Excessive drinking17%29%Alcohol-Impaired driving deaths17%29%Sexually transmitted infections152394Ieen births6548Clinical Care18%16%Uninsured18%16%Primary care physicians2,899:11,551:1Uninsured13,17:1621:01:00386:0Preventable hospital stays10594Olabetic monitoring90%85%Marmography screening62:40%60:10%Social & Economic Factors870%88.0%High school graduation96%86%Some college32.60%58.10%Children in poverty40%26%Income inequality5.55.1Children in single-parent households41%34%Social associations12.781Physical Environment12.913.5Injury deaths12781Physical Environment12.913.5Driving alone to work15%14%Driving alone to work15%14%Driving alone to work53%28%	Adult smoking	36%	26%	14%
Physical inactivity 33% 29% Access to exercise opportunities 76% 72% Excessive drinking 12% 12% Alcohol-Impaired driving deaths 17% 29% Sexually transmitted infections 152 394 Icen births 65 48 Uninsured 18% 16% Primary care physicians 2,899:1 1,551:1 1,0 Dentists 2,070:1 1,688:1 1,3 Mental health providers 1,317:1 621:01:00 386:00 Preventable hospital stays 105 94 00 Diabetic monitoring 90% 85% 00 Mammography screening 62.40% 60.10% 70. Social & Economic Factors 96% 86% 50 High school graduation 96% 86% 50 Some college 32.60% 58.10% 71. Children in single-parent households 41% 34% Social associations 12.4 10.8	Adult obesity	31%	32%	25%
Access to exercise opportunities 76% 72% Excessive drinking 17% 29% Alcohol-impaired driving deaths 152 394 Eeen births 65 48 Clinical Care 16% 17% Uninsured 18% 16% Primary care physicians 2,899:1 1,551:1 1,0 Dentists 2,070:1 1,683:1 1,33 Mental health providers 71 621:000 386:00 Preventable hospital stays 105 94 00% Diabetic monitoring 90% 85% 70. Social & Economic Factors 62.40% 60.10% 70. High school graduation 96% 86% 71. Some college 32.60% 58.10% 71. Linder in single-parent households 44% 34% 55 5.1 Children in single-parent households 12.4 10.8 100 100 100 100 100 100 100 100 100 100<	Food environment index	6.8	7.2	8.4
Excessive drinking12%Alcohol-impaired driving deaths17%29%Sexually transmitted infections152394Ieen births6548Clinical Care18%16%Uninsured18%16%Primary care physicians2,899:11,551:11,0Dentists2,070:11,683:11,3Mental health providers1,317:1621:01:00386:0Preventable hospital stays10594Diabetic monitoring90%85%Mamography screening62.40%60.10%Social & Economic Factors70.High school graduation96%86%Some college32.60%58.10%Income inequality5.55.1Children in single-parent households41%34%Social associations12.410.8Violent crime72235Injury deaths12781Physical Environment12.913.5Drinking water violations18%9%Severe housing problems15%14%Driving alone to work78%83%Long commute -driving alone53%28%	Physical inactivity	33%	29%	20%
Alcohol-Impaired driving deaths 17% 29% Sexually transmitted infections 152 394 Teen births 65 48 Clinical Care 18% 16% Uninsured 18% 16% Primary care physicians 2,899:1 1,551:1 1,0 Dentists 2,070:1 1,683:1 1,3 Mental health providers 1,317:1 621:01:00 386:0 Preventable hospital stays 105 94 90% 85% Mammography screening 62:40% 60.10% 70. Social & Economic Factors 1 1 1 1 High school graduation 96% 86% 55 5.1 1 Lonemployment 8.70% 8.30% 4. 4. Children in poverty 40% 26% 6. 6. 1.5 5.5 5.1 5.1 5.5 5.1 5.1 5.5 5.1 5.5 5.1 5.1 5.5 5.1 5.1 5.5 5.1 5.1 5.5 5.1 5.5 5.1 5.5	Access to exercise opportunities	76%	72%	92%
Sexually transmitted infections 152 394 Teen births 65 48 Clinical Care	Excessive drinking		12%	10%
Teen births6548Clinical Care Uninsured18%16%Primary care physicians2,899:11,551:11,0Dentists2,070:11,683:11,3Mental health providers1,317:1621:01:00386:0Preventable hospital stays105940Diabetic monitoring90%85%0Mammography screening62:40%60.10%70.Social & Economic Factors96%86%0High school graduation96%86%0Some college32:60%58.10%71.Unemployment8.70%8.30%4.Children in single-parent households41%34%Social associations12.410.81Violent trime722351Physical Environment12.913.51Air pollution - particulate matter12.913.51Oriving alone13%9%14%14%Diving alone13%14%14%14%Cong commute - driving alone53%28%1	Alcohol-impaired driving deaths	17%	29%	14%
Clinical Care 18% 16% Uninsured 18% 16% Primary care physicians 2,899:1 1,551:1 1,0 Dentists 2,070:1 1,683:1 1,3 Mental health providers 1,317:1 621:01:00 386:0 Preventable hospital stays 105 94 Diabetic monitoring 90% 85% Marmography screening 62:40% 60.10% 70. Social & Economic Factors 96% 86% 56 High school graduation 96% 86% 71. Some college 32.60% 58.10% 71. Unemployment 8.70% 8.30% 4. Children in poverty 40% 26% 60.0% Income inequality 5.5 5.1 5.1 Children in single-parent households 41% 34% Social associations 12.4 10.8 Violent crime 72 235 njury deaths 127 81 Physical Environmen	Sexually transmitted infections	152	394	138
Uninsured 18% 16% Primary care physicians 2,899:1 1,551:1 1,0 Dentists 2,070:1 1,683:1 1,3 Mental health providers 1,317:1 621:01:00 386:00 Preventable hospital stays 105 94 386:00 Diabetic monitoring 90% 85% 70. Social & Economic Factors 96% 86% 70. High school graduation 96% 86% 71. Jonemployment 87.0% 8.30% 4. Children in poverty 40% 26% 71. Unemployment 5.5 5.1 5.1 Children in single-parent households 41% 34% Social associations 12.4 10.8 Violent crime 72 235 injury deaths 127 81 Physical Environment 12.9 13.5 Orinking water violations 15% 14% Orinking water violations 15% 14% Orink	Teen births	65	48	20
Primary care physicians 2,899:1 1,551:1 1,0 Dentists 2,070:1 1,683:1 1,3 Mental health providers 1,317:1 621:01:00 386:0 Preventable hospital stays 105 94 90% Diabetic monitoring 90% 85% 96 Marmography screening 62.40% 60.10% 70. Social & Economic Factors 96% 86% 71. High school graduation 96% 86% 71. Unemployment 8.70% 8.30% 4. Children in poverty 40% 26% 71. Unemployment 5.5 5.1 5.1 Children in single-parent households 41% 34% Social associations 12.4 10.8 Violent crime Note this 127 81 72 235 njury deaths 127 81 74 Physical Environment 12.9 13.5 74 Air pollution - particulate matter 12.9 13.5 74% Drinking water violations 15% 14% </td <td>Clinical Care</td> <td></td> <td></td> <td></td>	Clinical Care			
Dentists 2,070:1 1,683:1 1,3 Mental health providers 1,317:1 621:01:00 386:0 Preventable hospital stays 105 94 90% Diabetic monitoring 90% 85% 94 Diabetic monitoring 621:01:00 386:0 70. Social & Economic Factors 62:40% 60.10% 70. High school graduation 96% 86% 71. Some college 32:60% 58.10% 71. Unemployment 8.70% 8.30% 4. Children in poverty 40% 26% 76. Income inequality 5.5 5.1 5.1 Children in single-parent households 41% 34% Social associations 12.4 10.8 Violent crime 72 235 injury deaths 127 81 Physical Environment 12.9 13.5 Orinking water violations 18% 9% Severe housing problems 15% 14% <td>Uninsured</td> <td>18%</td> <td>16%</td> <td>11%</td>	Uninsured	18%	16%	11%
Mental health providers 1,317:1 621:01:00 386:0 Preventable hospital stays 105 94 Diabetic monitoring 90% 85% Marmography screening 62.40% 60.10% 70. Social & Economic Factors 62.40% 60.10% 70. High school graduation 96% 86% 71. Some college 32.60% 58.10% 71. Unemployment 8.70% 8.30% 4. Children in poverty 40% 26% 70. Social associations 11.24 10.8 71. Children in single-parent households 41% 34% 55.5 5.1 Children in single-parent households 11.24 10.8 72 235 72 Injury deaths 12.7 81 72 73 73 Physical Environment 12.9 13.5 74% 74% 74% 74% 74% 74% 74% 74% 74% 74% 74% 74% 74%	Primary care physicians	2,899:1	1,551:1	1,045:1
Preventable hospital stays10594Diabetic monitoring90%85%Mammography screening62.40%60.10%70.Social & Economic Factors96%86%High school graduation96%86%71.Some college32.60%58.10%71.Unemployment8.70%8.30%4.Children in poverty40%26%60.10%Income inequality5.55.15.1Children in single-parent households41%34%Social associations12.410.8Violent crime72235njury deaths12781Physical Environment12.913.5Orinking water violations15%14%Severe housing problems15%14%Driving alone to work78%83%Long commute - driving alone53%28%	Dentists	2,070:1	1,683:1	1,377:1
Diabetic monitoring90%85%Mammography screening62.40%60.10%70.Social & Economic Factors96%86%High school graduation96%86%Some college32.60%58.10%71.Unemployment8.70%8.30%4.Children in poverty40%26%40%Income inequality5.55.15.1Children in single-parent households41%34%50cial associations12.410.8Violent crime7223511physical Environment12.7811Air pollution - particulate matter12.913.51Drinking water violations15%14%9%Severe housing problems15%14%14%Driving alone to work78%83%28%	Mental health providers	1,317:1	621:01:00	386:01:00
Mammography screening62.40%60.10%70.Social & Economic Factors96%86%High school graduation96%86%Some college32.60%58.10%71.Unemployment8.70%8.30%4.Children in poverty40%26%40%Income inequality5.55.15.1Children in single-parent households41%34%50cial associations12.410.8Violent crime7223511Physical Environment12.7811Air pollution - particulate matter12.913.51Drinking water violations15%14%9%Severe housing problems15%14%14%Driving alone to work78%83%28%	Preventable hospital stays	105	94	41
Social & Economic FactorsHigh school graduation96%86%Some college32.60%58.10%71.Unemployment8.70%8.30%4.Children in poverty40%26%Income inequality5.55.1Children in single-parent households41%34%Social associations12.410.8Violent crime72235Injury deaths12781Physical Environment Air pollution - particulate matter12.913.5Drinking water violations18%9%Severe housing problems15%14%Driving alone to work78%83%Long commute - driving alone53%28%	Diabetic monitoring	90%	85%	90%
High school graduation 96% 86% Some college 32.60% 58.10% 71. Unemployment 8.70% 8.30% 4. Children in poverty 40% 26% 40% Income inequality 5.5 5.1 5.1 Children in single-parent households 41% 34% 4. Social associations 12.4 10.8 4. Violent crime 72 235 5. njury deaths 127 81 4. Physical Environment 12.9 13.5 5.5 Drinking water violations 15% 14% 4. Drinking water violations 15% 14% 5.5 Driving alone to work 78% 83% 5.5 5.5	Mammography screening	62.40%	60.10%	70.70%
Some college 32.60% 58.10% 71. Unemployment 8.70% 8.30% 4. Children in poverty 40% 26% income inequality 5.5 5.1 Children in single-parent households 41% 34% Social associations 12.4 10.8 Violent crime 72 235 injury deaths 127 81 Physical Environment 12.9 13.5 Orinking water violations 18% 9% Severe housing problems 15% 14% Driving alone to work 78% 83% Long commute - driving alone 53% 28%	Social & Economic Factors			
Unemployment8.70%8.30%4.Children in poverty40%26%Income inequality5.55.1Children in single-parent households41%34%Social associations12.410.8Violent crime72235Injury deaths12781Physical Environment12.913.5Crinking water violations18%9%Severe housing problems15%14%Driving alone to work78%83%Long commute - driving alone53%28%	High school graduation	96%	86%	
Children in poverty40%26%Income inequality5.55.1Children in single-parent households41%34%Social associations12.410.8Violent crime72235Injury deaths12781Physical Environment12.913.5Orinking water violations15%14%Severe housing problems15%14%Driving alone to work78%83%Long commute - driving alone53%28%	Some college	32.60%	58.10%	71.00%
Income inequality5.55.1Children in single-parent households41%34%Social associations12.410.8Violent crime72235injury deaths12781Physical Environment12.913.5Orinking water violations18%9%Severe housing problems15%14%Driving alone to work78%83%Long commute - driving alone53%28%	Unemployment	8.70%	8.30%	4.00%
Children in single-parent households41%34%Social associations12.410.8Violent crime72235Injury deaths12781Physical Environment12.913.5Drinking water violations18%9%Severe housing problems15%14%Driving alone to work78%83%Long commute - driving alone53%28%	Children in poverty	40%	26%	13%
Social associations12.410.8Violent crime72235Injury deaths12781Physical Environment12.913.5Drinking water violations18%9%Severe housing problems15%14%Driving alone to work78%83%Long commute - driving alone53%28%	Income inequality	5.5	5.1	3.7
Violent crime72235Injury deaths12781Physical Environment12.913.5Drinking water violations18%9%Severe housing problems15%14%Driving alone to work78%83%Long commute - driving alone53%28%	Children in single-parent households	41%	34%	20%
njury deaths12781Physical Environment12.913.5Air pollution - particulate matter12.913.5Drinking water violations18%9%Severe housing problems15%14%Driving alone to work78%83%Long commute - driving alone53%28%	Social associations	12.4	10.8	22
Dysical Environment 12.9 Air pollution - particulate matter 12.9 Drinking water violations 18% Severe housing problems 15% Driving alone to work 78% Long commute - driving alone 53%	Violent crime	72	235	59
Air pollution - particulate matter12.913.5Drinking water violations18%9%Severe housing problems15%14%Driving alone to work78%83%Long commute - driving alone53%28%	Injury deaths	127	81	50
Drinking water violations18%9%Severe housing problems15%14%Driving alone to work78%83%Long commute - driving alone53%28%	Physical Environment			
Drinking water violations18%9%Severe housing problems15%14%Driving alone to work78%83%Long commute - driving alone53%28%	Air pollution - particulate matter	12.9	13.5	9.5
Driving alone to work 78% 83% Long commute - driving alone 53% 28%	Drinking water violations	18%	9%	0%
Long commute - driving alone 53% 28%	Severe housing problems	15%	14%	9%
	Driving alone to work	78%	83%	71%
	Long commute - driving alone	53%	28%	15%
Leaving Gauses of Dearin (Nate for all ages)	Leading Causes of Death (Rate for all ages)			





IV. Profiling the Community C. Secondary Data (continued)

Fayette

Health Outcomes Rank – 4 Health Factors Rank – 6


Strengths: Increased physical activity Access to healthcare Low smoking Challenges: Obesity High violent crime rate Cancer deaths Alzheimer's death rate Cardiovascular deaths

🌺 🌌 🐖 🞲 💈

Leading Causes of Death: Heart Disease Cancer

	Fayette		
	County	Kentucky	Nation
Health Outcomes	county	Kentucky	Nation
Mortality			
	6.667	8 000	5000
Premature death	6,667	8,900	5200
Morbidity	100	0.00	100/
Poor or fair health	13%	21%	10%
Poor physical health days	3.5	4.8	2.5
Poor mental health days	3.3	4.3	2.3
Low birthweight	8.6%	9.1%	6%
Health Factors			
Health Behaviors			
Adult smoking	16%	26%	14%
Adult obesity	27%	32%	25%
Food environment index	7	7.2	8.4
Physical inactivity	23%	29%	20%
Access to exercise opportunities	97%	72%	92%
Excessive drinking	11%	12%	10%
Alcohol-impaired driving deaths	33%	29%	14%
Sexually transmitted infections	511	394	138
Teen births	34	48	20
Clinical Care			
Uninsured	16%	16%	11%
Primary care physicians	868:01:00	1,551:1	1,045:1
Dentists	783:01:00	1,683:1	1,377:1
Mental health providers	370:01:00	621:01:00	16.08402778
Preventable hospital stays	53	94	41
Diabetic monitoring	87%	85%	90%
Mammography screening	65.00%	60.10%	71%
Social & Economic Factors			
High school graduation	83%	86%	
Some college	72.70%	58.10%	71%
Unemployment	6.50%	8.30%	4%
Children in poverty	22%	26%	13%
Income inequality	5.5	5.1	3.7
Children in single-parent households	38%	34%	20%
Social associations	11.3	10.8	2070
Violent crime	490	235	59
	450	233	50
Injury deaths		81	50
Physical Environment	10.1	13.5	0.5
Air pollution - particulate matter	13.1		9.5 0%
Drinking water violations	52%	9%	
Severe housing problems	17%	14%	9%
Driving alone to work	80%	83%	71%
Long commute - driving alone	18%	28%	15%
Leading Causes of Death(Rate for all Ages)			







Franklin

Health Outcomes Rank – 32 Health Factors Rank – 32


Strengths: Low Alzheimer's death rate Low Accidents death rate Challenges: Obesity Physical inactivity Uninsured population Cancer deaths Smoking Cardiovascular deaths

🏡 🌆 🥂 🚮 🕄

Leading Causes of Death: Heart Disease Cancer

	Franklin		
	County	Kentucky	Nation
Health Outcomes			
Length of Life			
Premature death	7,991	8,900	5200
Quality of Life	.,	-/	
Poor or fair health	16%	21%	10%
Poor physical health days	4	4.8	2.5
Poor mental health days	4.5	4.3	2.3
Low birthweight	9.9%	9.1%	6%
Health Factors	51575	51270	
Health Behaviors			
Adult smoking	28%	26%	14%
Adult obesity	32%	32%	25%
Food environment index	52/0	7.2	8.4
Physical inactivity	30%	29%	20%
Access to exercise opportunities	83%	72%	92%
Excessive drinking	11%	12%	10%
Alcohol-impaired driving deaths	28%	29%	10%
Sexually transmitted infections	598 46	394	138
Teen births	40	48	20
<u>Clinical Care</u>	4500	1.50/	
Uninsured	15%	16%	11%
Primary care physicians	2,490:1	1,551:1	1,045:1
Dentists	1,379:1	1,683:1	1,377:1
Mental health providers	955:01:00	621:01:00	16.08402778
Preventable hospital stays	88	94	41
Diabetic monitoring	86%	85%	90%
Mammography screening	58.30%	60.10%	71%
Social & Economic Factors			
High school graduation	84%	86%	
Some college	56.00%	58.10%	71%
Unemployment	6.80%	8.30%	4%
Children in poverty	24%	26%	13%
Income inequality	4.7	5.1	3.7
Children in single-parent households	43%	34%	20%
Social associations	22.7	10.8	22
Violent crime	274	235	59
Injury deaths	64	81	50
Physical Environment			
Air pollution - particulate matter	13.3	13.5	9.5
Drinking water violations	0%	9%	0%
Severe housing problems	14%	14%	9%
Driving alone to work	81%	83%	71%
Long commute - driving alone	19%	28%	15%
Leading Causes of Death (Rate for all Ages)	1970	2070	1570
country or or or on the state of the state o			







Garrard

Health Outcomes Rank – 47 Health Factors Rank – 52

Strengths:

Low cardiovascular death rate Low cancer death rate Low Alzheimer's death rate Low Lung disease death rate Low Accidents death rate

Challenges:


Obesity Physical inactivity Uninsured population Diabetes Smoking Availability of primary care physicians

🎊 💹 🥂 🔣 💈

Leading Causes of Death: Cancer

	Garrard		
	County	Kentucky	Nation
Health Outcomes	ocumy	nentaony	Hutteri
Length of Life			
Premature death	7,368	8,900	5200
Quality of Life	.,	-/	
Poor or fair health	19%	21%	10%
Poor physical health days	5	4.8	2.5
Poor mental health days	6.2	4.3	2.3
Low birthweight	10.4%	9.1%	6%
Health Factors	10.470	5.1/0	0/
Health Behaviors	250/	269/	1.40/
Adult smoking	25%	26%	14%
Adult obesity	36%	32%	25%
Food environment index	6.8	7.2	8.4
Physical inactivity	35%	29%	20%
Access to exercise opportunities	19%	72%	92%
Excessive drinking		12%	10%
Alcohol-impaired driving deaths	33%	29%	14%
Sexually transmitted infections	201	394	138
Teen births	48	48	20
Clinical Care			
Uninsured	18%	16%	11%
Primary care physicians	3,383:1	1,551:1	1,045:1
Dentists	4,229:1	1,683:1	1,377:1
Mental health providers	4,229:1	621:01:00	16.08402778
Preventable hospital stays	. 69	94	41
Diabetic monitoring	86%	85%	90%
Mammography screening	58.80%	60.10%	71%
Social & Economic Factors	5010077	0012070	
High school graduation	92%	86%	
Some college	47.60%	58.10%	71%
Unemployment	8.70%	8.30%	4%
Children in poverty	29%	26%	13%
	4.1	5.1	3.7
Income inequality	25%	34%	20%
Children in single-parent households			
Social associations	7.7	10.8	22
Violent crime	57	235	59
Injury deaths	73	81	50
Physical Environment			
Air pollution - particulate matter	13.1	13.5	9.5
Drinking water violations	0%	9%	0%
Severe housing problems	15%	14%	9%
Driving alone to work	82%	83%	71%
Long commute - driving alone	48%	28%	15%
Leading Causes of Death(Rate for all Ages)			







Harrison

Health Outcomes Rank – 87 Health Factors Rank – 47

Strengths: Low Alzheimer's death rate Low diabetes death rate

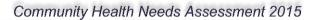
Challenges: Obesity Physical inactivity Uninsured population Cancer deaths Smoking Cardiovascular deaths

10: Det 🥢 🕼 🗄

Leading Causes of Death: Diseases of the heart Malignant neoplasms

	Harrison County	Kentucky	Nation
Health Outcomes	county	Rentdeky	Nation
Length of Life			
Premature death	12,287	8,900	5200
Quality of Life		,	
Poor or fair health	17%	21%	10%
Poor physical health days	4.1	4.8	2.5
Poor mental health days		4.3	2.3
Low birthweight	10.7%	9.1%	6%
Health Factors	100.70	512/0	
Health Behaviors			
Adult smoking	31%	26%	14%
Adult obesity	28%	32%	25%
Food environment index	7.3	7.2	8.4
Physical inactivity	31%	29%	20%
Access to exercise opportunities	43%	72%	92%
Excessive drinking	13/0	12%	10%
Alcohol-impaired driving deaths	30%	29%	14%
Sexually transmitted infections	193	394	138
Teen births	59	48	20
Clinical Care		40	20
Uninsured	17%	16%	11%
Primary care physicians	2,069:1	1,551:1	1,045:1
Dentists	2,009:1	1,683:1	1,045:1
Dentists	2,043.1	1,005.1	1,3/7.1
Mental health providers	2,315:1	621:01:00	16.08402778
Preventable hospital stays	106	94	41
Diabetic monitoring	86%	85%	90%
Mammography screening	49.40%	60.10%	71%
Social & Economic Factors			
High school graduation	90%	86%	
Some college	52.40%	58.10%	71%
Unemployment	7.40%	8.30%	4%
Children in poverty	25%	26%	13%
Income inequality	5.6	5.1	3.7
Children in single-parent households	34%	34%	20%
Social associations	12.9	10.8	22
Violent crime	161	235	59
Injury deaths	98	81	50
Physical Environment			
Air pollution - particulate matter	13.1	13.5	9.5
Drinking water violations	16%	9%	0%
Severe housing problems	14%	14%	9%
Driving alone to work	83%	83%	71%
Long commute - driving alone	39%	28%	15%
Leading Causes of Death(Rate for all Ages)		2071	10,0







Jessamine

Health Outcomes Rank – 5 Health Factors Rank – 24

Strengths:
Access to healthcare
Low cardiovascular death rate
Low stroke death rate
Low cancer death rate

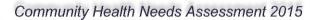
Challenges: Obesity Alcohol-impaired driving Smoking Alzheimer's death rate Physical inactivity

10: Det 🥢 🕼 💈

Leading Causes of Death: Cancer Heart Disease

Teen births424820Clinical Care17%16%11%Uninsured17%16%11%Primary care physicians1,418:11,551:11,045:1Dentists2,787:11,683:11,377:1Mental health providers1,618:1621:01:0016.08402776Diabetic monitoring90%655:00%60.10%Marmography screening65.80%60.10%71%Social & Economic Factors81%86%71%Unemployment7.10%8.30%44%Children in poverty22%26%13%Children in single-parent households29%34%20%Violent crime11.710.822Violent crime18023555Inyydeaths718155Drinking water violations24%9%0%		Jessamine		
Length OLL Permature death6,9638,900Quality of Life	Health Outcomer	County	Кептиску	Nation
Premature death6,9638,9005000Qoality of lark health15%21%10%Poor of raik health15%21%10%Poor phylical health days4,32.32.3Low birthweight7,4%9,1%6%Health Factors7,4%9,1%6%Health Factors7,5%2,5%14%Adult snoking27%28%25%Food environment index7,87,28,4%Physical inactivity28%29%29%Access to exercise opportunities82%72%16%Acholo-Imparted priving deaths42%29%16%Security transmitted infections306334138Security transmitted infections306334138Dentists2,787,11,663,11,377.1Winsured17%1,655,111,0453Preventable hospital stays5,29%94Dentists2,787,11,663,11,377.1Preventable hospital stays5,29%94Mammography screening56,0%5,8,0%71%Scalel & Commetting50%5,8,0%71%Mammography screening52,0%5,8,0%71%Scalel & Commetting11,710,62,7%Mammography screening52,0%5,8,0%71%Scalel & Commetting50%5,8,0%71%Mammography screening52,0%5,8,0%71%Scalel & Commetting11,7 <td< td=""><td></td><td></td><td></td><td></td></td<>				
Quality of Life15%16%Poor or lar health15%21%Poor or lar health days4.34.3Poor mat health days4.32.3We brithweight7.4%9.18Health Flators7.4%9.18Health Flators7.4%2.5%Adult shoring27%2.6%Adult shoring31%32%Food environment index7.87.2Physical inactivity2.8%2.9%Access to exercise opportunities82%2.9%Excessive drinking3.363.9%Alcohol-impareddriving deaths42%2.9%Sexually transmitted infections3.363.9%Sexually transmitted infections3.363.9%Dentists1.7%1.6%1.1%Priventable hospital stays5.29.9%Social & Economic Factors3.0%6.1.0%Priventable hospital stay5.80%60.10%Social & Economic Factors3.0%3.0%Social & Economic Factors3.0%3		6 963	8 900	5200
Poor of air health15%21%10%Poor priablealth days4.34.82.3Poor priablealth days44.32.3Low birthweight7.4%9.1%0%Health Eathractors7.4%9.1%0%Health Eathractors7.82.7%2.0%Physical inactivity28%2.9%2.0%Physical inactivity28%2.9%2.0%Actust so exercise opportunities8.2%7.2%1.0%Local object so exercise opportunities2.0%3.0%3.0%Sexally transmitted infections3.0%3.0%3.0%Uninsured1.7%1.0%1.0%1.0%Uninsured1.7%1.0%1.0%1.0%Uninsured1.1%1.0%1.0%1.0%Dentists2.787.11.683.11.053.11.0453Dentists2.787.21.683.11.077.11.0%Some olige62.00%58.10%71%1.0%Diabeti monitoring30%66.010%71%3.0%Some olige62.00%58.10%71%3.0%Some olige62.00%58.10%71%3.0%Social Socialities71.0%8.30%60Social Socialities71.0%8.30%60Some olige62.00%58.10%71%Social Socialities71.0%8.30%60Social Socialities71.0%8.30%60Social Sociations71.0%8.30%<		0,503	8,500	5200
Poor physical health days4.34.34.3Poor mental health days44.32.3Poor mental health days7.4%9.11%6%Health Flactors7.4%2.91%6%Health Flactors27%2.0%1.4%Health Endaviors27%2.0%1.4%Adult snoking7.87.28.6%Adult snoking2.8%2.9%2.9%Adult snoking2.8%2.9%2.9%Adult snoking2.8%2.9%2.9%Adult snoking2.8%2.9%2.9%Adult snoking2.8%2.9%2.9%Adult snoking2.8%2.9%2.9%Adult snoking3.0%3.0%3.0%Adots-inspired driving deaths4.2%2.9%1.4%Adots-inspired driving deaths4.4%1.9%1.9%Adult snoking3.0%3.0%3.0%3.0%Adult snoking3		150/	210/	10%
Poor metral health days44.32.3Health Factors9.1%6%Health Factors9.1%6%Health Factors9.1%6%Health Factors9.1%6%Adult snoking27%26%14%Adult snoking27%26%29%Adult snoking27%27%26%Adult snoking28%29%29%Adult snoking28%29%29%Access to exercise opportunities82%29%14%Access to exercise opportunities82%29%14%Excessive drinking42%29%14%Alcohol-impaireddriving deaths42%29%14%Excessive drinking306334138Teen briths41%15%1:1.04%3Uninsured11%1.6%11.1%Primary care physicians1.41%11.551:1.04%3Dentists1.41%11.6%11.1%77Metal health providers3.0%6.010%71%Social & Economic Factors3.0%6.010%71%Social & Economic Factors3.0%3.0%3.0%Infly shool graduation8.1%3.0%3.0%Chidren in single-parent households2.%3.0%3.0%Social & Economic Factors11.710.83.0%Infly shool graduation3.1%3.0%3.0%Chidren in single-parent households2.%3.0%3.0%Social & Economic Factors3.0				
Low birthweight 7,4% 9,1% 6% Health Factors		4.3		
Health Behaviors Health Behaviors Health Behaviors 27% 26% 14% Adultsmoking 27% 26% 14% Adultsmoking 31% 32% 25% Adultsmoking 31% 32% 25% Physical Inactivity 28% 29% 20% Access to exercise opportunities 82% 29% 20% Access to exercise opportunities 82% 29% 10% Alcohol-impaireddriving deaths 42% 29% 14% Alcohol-impaireddriving deaths 306 334 133 Teenbirths 42 48 22 Clinical Care 11% 1,418:1 1,4551:1 1,408:1 Uninsured 1,618:1 62,101:00 16,684:27% 16% 11% Diabetic monitoring 90% 85% 90% 85% 90% Mammography screening 50.00% 63.00% 71% 1.683:1 1.377:1 Unemployment 7,10% 8.30% 71% </td <td></td> <td>4</td> <td></td> <td></td>		4		
Health Behaviors 27% 26% 14% Adult noking 27% 26% 14% Adult obesity 31% 32% 25% Food environment index 7.8 7.2 8.4 Physical inactivity 28% 29% 29% Access to exercise opportunities 82% 72% 92% Accobin-impaired driving deaths 42% 29% 14% Sexually transmitted infections 306 334 138 Teen births 42 48 20 Uninsured 17% 1.66% 11% Primary care physicians 1,418:1 1,551:1 1,408:1 1,377:1 Mental health providers 1,618:1 621:01:0 16.680:277 1683:1 1,377:1 Mental health providers 1,618:1 621:01:0 16.680:277 1683:1 1,377:1 Mental health providers 2,787:1 1.683:1 1,377:3 1683:1 1,377:3 Social & Economic Factors 16% 65.80% 60.10%		7.4%	9.1%	070
Adultsmoking 27% 26% 14% Adultsmoking 31% 32% 25% Food environment index 7.3 7.2 8.4 Physical inactivity 28% 29% 29% Access to exercise opportunities 82% 72% 92% Excessive drinking 12% 10% 14% Alcohol-impaired driving deaths 42% 29% 14% Sexually transmitted infections 306 394 138 Teen births 42 48 22 Uninsured 17% 1.651 1.475 Dentist 2,787:1 1.663:1 1.377 Preventable hospital stays 52 94 44 Diabetic monitoring 90% 85% 90% Maamography screening 65.0% 60.10% 71% Social & Economic Factors 81% 86% 71% High school graduation 81% 86% 90% Social & Economic Factors 13% 13% 20%				
Adult obesity 31% 32% 25% Food environment index 7.8 7.2 8.4 Physical inactivity 28% 22% 20% Access to exercise opportunities 82% 72% 92% Excessive drinking 12% 10% Acchol-impaired driving deaths 42% 22% 14% Sexually transmitted infections 306 394 138 Ben births 42 44 22 Clinical Care 17% 16% 11% Uninsured 17% 16% 11% Primary care physicians 1,418:1 1,551:1 1,045:3 Dentists 2,787:1 1,683:1 1,377:7 Mental health providers 1,618 621:01:00 16.084027% Preventable hospital stays 52 94 44 Diabetic monitoring 90% 85% 90% Sone college 62.60% 65.10% 71% Index Economic Factors 11% 22% 26% High school graduation 81% 86% 52 Sone college 62.60% 53.10% 71% Income inequality 4.6 5.1 3.7 Indig Leaparent house		270/	250	4.40/
Food environment index7.87.28.8Physical inactivity28%29%20%Access to exercise opportunities82%72%92%Excessive drinking12%10%10%Alcohol-impaired driving deaths42%29%14%Sexually transmitted infections306394138Teen births424822Clinical Care10%11%11%Uninsured17%1.668:11.1%Primary care physicians1.618:1621:01:0016.08402778Dentists2,787:11.668:11.37:37Mental health providers1.618:1621:01:0016.08402778Ore and an anomal death providers1.618:1621:01:0016.08402778Diabetir consity2,787:11.668:11.37:37Mental health providers1.618:1621:01:0016.08402778Ore and an anomal death providers1.618:1621:01:0071%Social associations1.618:1621:01:0071%Ore and an anomal death providers2.8663:0071%Ore and an anom	-			
Physical inactivity28%29%20%Access to exercise oportunities82%72%92%Accessive drinking12%12%92%Alcohol-impaired driving deaths42%29%14%Sexually transmitted infections306394138Sexually transmitted infections424820Clinical Care424820Uninsured17%16%11%Primary care physicians1,418:11,551:11,045:3Dentists2,77:11,688:11,377:1Dentists2,77:11,688:11,377:1Marndig aphy screening50:0%60.10%71%Social & Economic Factors81%68%90%High school graduation81%68%71%Children in poverty22%22%23%Violer nt moverty22%22%34%Children in poverty22%26%313Social esociations11.710.822Violer nt moverty22%26%35Children in single-parent households29%34%20%Social esociations11.710.822Diviscial Environment7118155Airy of Unition - particulate matter7113.155Driving alone to work24%9%9%9%Driving alone to work28%83%71%Driving alone to work28%28%15%				
Access to exercise opportunities 82% 72% 92% Excessive drinking 12% 10% Alcohol-Impaireddriving deaths 42% 29% 14% Sexually transmitted infections 306 394 138 Teen births 42 48 02 Uninsured 17% 16% 11% Primary care physicians 1,418:1 1,551:1 1,045:1 Dentists 2,787:1 1,683:1 1,377 Mental health providers 1,618:1 621:01:00 16.08402778 Diabetic monitoring 90% 855 90% Mamography screening 52 94 43 Diabetic monitoring 90% 855 90% Mamography screening 65.80% 60.10% 71% Social & Economic Factors 81% 86% 71% High school graduation 81% 86% 71% Children in poverty 22% 26% 13% Children in gingle-parent households 11.7 <td< td=""><td></td><td></td><td></td><td></td></td<>				
Excessive drinking 12% 10% Alcohol-impaired driving deaths 42% 29% 14% Alcohol-impaired driving deaths 306 394 138 Teen births 42 48 20 Clinical Care				
Alcohol-impaired driving deaths 42% 29% 14% Sexually transmitted infections 306 394 138 Sexually transmitted infections 42 48 22 Clinical Care 17% 16% 11% Uninsured 17% 16% 11% Primary care physicians 1.418:1 1.555:1 1.045:3 Dentists 2,787:1 1.688:1 1.637:3 Preventable hospital stays 52 94 404 Diabetic monitoring 90% 85% 90% Marmography screening 65.80% 60.10% 71% Social & Economic Factors 11% 11% 11% High school graduation 81% 86% 71% Children in poverty 22% 26% 13% Income inequality 4.6 5.1 3.7 Inder sociations 11.7 10.48 22% Social ascociations 11.7 10.8 22% Social ascociations 11.7 10.8		82%		
Sexually transmitted infections306394138Teen births424822Clinical Care17%16%11%Uninsured17%16%11%Primary care physicians1,418:11,551:11,045:1Dentists2,787:11,683:11,377:1Mental health providers1,618:1621:01:0016.0840277Preventable hospital stays529444Diabetic monitoring90%65.60%60.10%Mammography screening65.80%60.10%71%Social & Economic Factors81%86%71%High school graduation81%86%33Some college62.60%58.10%71%Unemployment7.10%8.30%44%Children in poverty22%26%38Children in single-parent households29%34%20%Social associations11.710.822%Violent crime13.1359.5%Inyrydeaths718150Physical Environment718150Arypollution- particulate matter13.113.59.5%Drinking water violations24%9%0%Sever housing problems24%83%71%Drinking water violations24%83%71%Drinking water violations24%83%71%Drinking water violations24%83%71%Drinking water violations24%				
Teen births424820Clinical CareUninsured17%16%11%Primary care physicians1,418:11,5151:11,045:3Dentists2,787:11,683:11,377:3Mental health providers2,787:11,683:11,377:3Preventable hospital stays529444Diabetic monitoring90%655.0%60.10%71%Social & Economic Factors65.0%60.10%71%High school graduation81%86%71%Social exolege662.60%58.10%71%Unemployment7.10%8.30%44%Children in poverty22%22%23%Social associations11.710.822%Violent rime13.13.555Inyuo deaths718150Physical Environment718150Drinking water violations24%9%9%Severing alone24%9%9%Severing alone38%24%9%Severing alone38%28%35%Drinking water violations24%9%9%Severing alone38%28%35%Drinking alone38%28%35%Drinking alone38%28%35%Drinking alone38%28%35%Drinking alone38%28%35%				
Clinical Care 17% 165% 11% Uninsured 17% 1.65% 11% Primary care physicians 1,418:1 1,551:1 1,045:1 Dentists 2,787:1 1,638:1 1,377:1 Mental health providers 1,618:1 621:01:00 16.0840277 Preventable hospital stays 52 94 441 Diabetic monitoring 90% 85% 90% Mammography screening 65.80% 60.10% 71% Social & Economic Factors 1 1 1,51 3.7 High school graduation 81% 86% 11% 1.3 Some college 62.60% 58.10% 71% 1.3 Unemployment 7.10% 8.30% 44% 20% 26% 1.33% Children in single-parent households 29% 34% 20% 20% 24% 20% 20% 20% 20% 20% 21% 3.5 55 1.3.7 3.1 3.5 55 55				138
Uninsured 17% 16% 11% Primary care physicians 1,148:1 1,551:1 1,045:1 Dentists 2,787:1 1,683:1 1,377:1 Mental health providers 1,618:1 621:01:00 16.084:07:17 Preventable hospital stays 52 94 441 Diabetic monitoring 90% 85% 90% Mammography screening 65.80% 60.10% 71% Social & Economic Factors 1 1 1 1 High school graduation 81% 86% 71% 2 26% 13% Unemployment 7.10% 8.30% 44% 13% 13% 14% 13% 13% 14% 13% 13% 14% 13% 13% 14% 14% 14% 14% 14% 14% 14% 14% 14% 14% 14% 14% 14% 14% 14% 14% 14% 14% 14% 14% 14% 14% 14% 14%	Teen births	42	48	20
Primary care physicians 1,418:1 1,551:1 1,045:1 Dentists 2,787:1 1,683:1 1,377:1 Mental health providers 1,618:1 621:01:00 16.084027% Preventable hospital stays 52 94 44 Diabetic monitoring 90% 85% 90% Mammography screening 65.80% 60.10% 71% Social & Economic Factors 1 1 71% High school graduation 81% 86% 71% Some college 62.60% 58.10% 71% Unemployment 7.10% 8.30% 44% Children in poverty 22% 26% 13% Income inequality 4.6 5.1 3.7 Social associations 11.7 10.8 22% Violent crime 180 235 55 Injury deaths 71 81 55 Drinking water violations 24% 9% 0% Severe housing problems 13.1 13.5	<u>Clinical Care</u>			
Dentists 2,787:1 1,683:1 1,377:1 Mental health providers 1,618:1 621:01:00 16.08402776 Preventable hospital stays 52 94 441 Diabetic monitoring 90% 85% 90% Marmography screening 65.80% 60.10% 71% Social & Economic Factors 81% 86% 71% High school graduation 81% 86% 71% Some college 62.60% 58.10% 71% Unemployment 7.10% 8.30% 4% Children in poverty 22% 26% 13% Income inequality 4.6 5.1 3.7 Children is ngle-parent households 29% 34% 20% Social associations 11.17 10.8 222 Violent crime 180 235 55 Injury deaths 71 81 55 Physical Environment 13.1 13.5 9.5 Severe housing problems 24% 9%	Uninsured			11%
Mental health providers 1,618:1 621:01:0 16.08402778 Preventable hospital stays 52 94 441 Diabetic monitoring 90% 85% 90% Mammography screening 65.80% 60.10% 71% Social & Economic Factors 65.80% 86% 71% High school graduation 81% 86% 71% Some college 62.60% 58.10% 71% Unemployment 7.10% 8.30% 4% Children in poverty 22% 26% 13% Income inequality 4.6 5.1 3.1 Children in single-parent households 29% 34% 20% Social associations 11.17 10.8 22% Violent crime 180 235 55 Injury deaths 71 81 55 Physical Environment 13.1 13.5 9.5 Air pollution - particulate matter 13.1 13.5 9.5 Drising alone to work 82%	Primary care physicians	1,418:1	1,551:1	1,045:1
Preventable hospital stays 1 94 441 Diabetic monitoring 90% 85% 90% Mammography screening 65.80% 60.10% 71% Social & Economic Factors 65.80% 60.10% 71% High school graduation 81% 86% 58.10% 71% Some college 62.60% 58.10% 71% Unemployment 7.10% 8.30% 4% Children in poverty 22% 26% 13% Income inequality 4.6 5.1 3.7 Children in single-parent households 29% 34% 20% Social associations 11.7 10.8 22% Violent crime 180 235 55 Injury deaths 71 81 50 Physical Environment 13.1 13.5 9.5 Drinking water violations 24% 9% 0% Severe housing problems 17% 14% 9% Drinking one to work 88% 28%	Dentists	2,787:1	1,683:1	1,377:1
Diabetic monitoring90%85%90%Mammography screening65.80%60.10%71%Social & Economic Factors81%86%71%High school graduation81%86%71%Some college62.60%58.10%71%Unemployment7.10%8.30%4%Children in poverty22%26%13%Income inequality4.65.13.7Children in single-parent households29%34%20%Social associations11.710.822%Violent crime18022555Injury deaths718150Physical Environment13.113.59.5Air pollution - particulate matter13.113.59.5Drinking water violations24%9%9%Drinking under violations24%9%9%Drinking once to work82%83%71%Long commute - driving alone38%28%15%	Mental health providers	1,618:1	621:01:00	16.08402778
Mammography screening 65.80% 60.10% 71% Social & Economic Factors 81% 86% 71% High school graduation 81% 86% 71% Some college 62.60% 58.10% 71% Unemployment 7.10% 8.30% 4% Children in poverty 22% 26% 13% Income inequality 4.6 5.1 3.7 Children in single-parent households 29% 34% 20% Social associations 11.7 10.8 222 Violent crime 180 235 55 Injury deaths 71 81 50 Physical Environment 13.1 13.5 9.5 Drinking water violations 24% 9% 0% Severe housing problems 11% 14% 9% Driving alone to work 82% 83% 71%	Preventable hospital stays	52	94	41
Social & Economic FactorsHigh school graduation81%Some college62.60%Some college62.60%Unemployment7.10%Children in poverty22%26%13%Income inequality4.6Children in single-parent households29%Social associations11.7Violent crime180Injury deaths71Physical EnvironmentAir pollution - particulate matter13.1Drinking water violations24%Drinking water violations17%Driving alone to work82%Long commute - driving alone38%28%15%	Diabetic monitoring	90%	85%	90%
High school graduation 81% 86% Some college 62.60% 58.10% 71% Unemployment 7.10% 8.30% 4% Children in poverty 22% 26% 13% Income inequality 4.6 5.1 3.7 Children in single-parent households 29% 34% 20% Social associations 21.7 10.8 22 Violent crime 180 235 55 Injury deaths 71 81 50 Physical Environment 13.1 13.5 9.5 Drinking water violations 24% 9% 0% Drinking water violations 24% 9% 0% Driving alone to work 82% 83% 71%	Mammography screening	65.80%	60.10%	71%
Some college 62.60% 58.10% 71% Unemployment 7.10% 8.30% 4% Children in poverty 22% 26% 13% Income inequality 4.6 5.1 3.7 Children in single-parent households 29% 34% 20% Social associations 11.7 10.8 22 Violent crime 180 235 55 Injury deaths 71 81 55 Physical Environment 13.1 13.5 9.5 Drinking water violations 24% 9% 0% Severe housing problems 17% 14% 9% Driving alone to work 82% 83% 71%	Social & Economic Factors			
Unemployment 7.10% 8.30% 4% Children in poverty 22% 26% 13% Income inequality 4.6 5.1 3.7 Children in single-parent households 29% 34% 20% Social associations 11.7 10.8 22 Violent crime 180 235 55 Injury deaths 71 81 50 Physical Environment 13.1 13.5 9.5 Drinking water violations 24% 9% 0% Severe housing problems 17% 14% 9% Driving alone to work 82% 83% 71%	High school graduation	81%	86%	
Children in poverty22%26%13%Income inequality4.65.13.7Children in single-parent households29%34%20%Social associations11.710.822Violent crime18023555Injury deaths718150Physical Environment13.113.59.5Air pollution - particulate matter13.113.59.5Drinking water violations24%9%0%Severe housing problems17%14%9%Driving alone to work82%83%71%Long commute - driving alone38%28%15%	Some college	62.60%	58.10%	71%
Children in poverty22%26%13%Income inequality4.65.13.7Children in single-parent households29%34%20%Social associations11.710.822Violent crime18023555Injury deaths718150Physical Environment13.113.59.5Air pollution - particulate matter13.113.59.5Drinking water violations24%9%0%Severe housing problems17%14%9%Driving alone to work82%83%71%Long commute - driving alone38%28%15%	Unemployment	7.10%	8.30%	4%
Income inequality4.65.13.7Children in single-parent households29%34%20%Social associations11.710.822Violent crime18023555Injury deaths718150Physical Environment13.113.59.5Air pollution - particulate matter13.113.59.5Drinking water violations24%9%0%Severe housing problems17%14%9%Driving alone to work82%83%71%Long commute - driving alone38%28%15%		22%	26%	13%
Children in single-parent households 29% 34% 20% Social associations 11.7 10.8 22 Violent crime 180 235 55 Injury deaths 71 81 50 Physical Environment 13.1 13.5 9.5 Air pollution - particulate matter 13.1 13.5 9.5 Drinking water violations 24% 9% 0% Severe housing problems 17% 14% 9% Driving alone to work 82% 83% 71% Long commute - driving alone 38% 28% 15%		4.6	5.1	3.7
Social associations 11.7 10.8 222 Violent crime 180 235 55 Injury deaths 71 81 50 Physical Environment 13.1 13.5 9.5 Air pollution - particulate matter 13.1 13.5 9.5 Drinking water violations 24% 9% 0% Severe housing problems 17% 14% 9% Driving alone to work 82% 83% 71% Long commute - driving alone 38% 28% 15%		29%	34%	20%
Violent crime180235555Injury deaths718150Physical Environment13.113.59.5Air pollution - particulate matter13.113.59.5Drinking water violations24%9%0%Severe housing problems17%144%9%Driving alone to work82%83%71%Long commute - driving alone38%28%15%	Social associations	11.7	10.8	22
Injury deaths718150Physical Environment </td <td>Violent crime</td> <td>180</td> <td>235</td> <td>59</td>	Violent crime	180	235	59
Physical EnvironmentAir pollution - particulate matter13.1Drinking water violations24%Severe housing problems17%Driving alone to work82%Long commute - driving alone38%28%15%	Injury deaths			50
Air pollution - particulate matter 13.1 13.5 9.5 Drinking water violations 24% 9% 0% Severe housing problems 17% 14% 9% Driving alone to work 82% 83% 71% Long commute - driving alone 38% 28% 15%				
Drinking water violations 24% 9% 0% Severe housing problems 17% 14% 9% Driving alone to work 82% 83% 71% Long commute - driving alone 38% 28% 15%		13.1	13.5	9.5
Severe housing problems 17% 14% 9% Driving alone to work 82% 83% 71% Long commute - driving alone 38% 28% 15%				0%
Driving alone to work 82% 83% 71% Long commute - driving alone 38% 28% 15%	5			9%
Long commute - driving alone 38% 28% 15%				
		1 3870	2070	1370







Lincoln

Health Outcomes Rank – 86 Health Factors Rank – 87

Strengths:
Low diabetes death rate
Low stroke death rate

Challenges:

Cardiovascular deaths Physical inactivity Uninsured population Alcohol-impaired driving Smoking Cancer deaths Accidents death rate Lung disease death rate Obesity

10: Det 🥢 🕼 🗄

Leading Causes of Death: Heart Disease Cancer

	Lincoln		
	County	Kentucky	Nation
Health Outcomes			
Length of Life			
Premature death	10,742	8,900	5200
Quality of Life			
Poor or fair health	35%	21%	10%
Poor physical health days	7.7	4.8	2.5
Poor mental health days	5.1	4.3	2.3
Low birthweight	9.1%	9.1%	6%
Health Factors			
Health Behaviors			
Adult smoking	31%	26%	14%
Adult obesity	30%	32%	25%
Food environment index	7.1	7.2	8.4
Physical inactivity	36%	29%	20%
Access to exercise opportunities	34%	72%	92%
Excessive drinking		12%	10%
Alcohol-impaired driving deaths	45%	29%	14%
Sexually transmitted infections	405	394	138
Teen births	63	48	20
Clinical Care			
Uninsured	20%	16%	11%
Primary care physicians	2,224:1	1,551:1	1,045:1
Dentists	24,370:1	1,683:1	1,377:1
Mental health providers	903:01:00	621:01:00	16.08402778
Preventable hospital stays	92	94	41
Diabetic monitoring	89%	85%	90%
Mammography screening	50.80%	60.10%	71%
Social & Economic Factors			
High school graduation	90%	86%	
Some college	42.40%	58.10%	71%
Unemployment	11.10%	8,30%	4%
Children in poverty	31%	26%	13%
Income inequality	5.3	5.1	3.7
Children in single-parent households	34%	34%	20%
Social associations	12.7	10.8	22
Violent crime	54	235	59
Injury deaths	104	81	50
Physical Environment	104	01	
Air pollution - particulate matter	13.1	13.5	9.5
Drinking water violations	0%	9%	0%
Severe housing problems	17%	14%	9%
Driving alone to work	82%	83%	71%
Long commute - driving alone	35%	28%	15%
Leading Causes of Death(Rate for all Ages)	1 55%	2870	1370
Leaving Gauses of Dearing nate for an Ages			





Madison

Health Outcomes Rank – 16 Health Factors Rank – 8

Strengths:

Low cancer death rate Low accidents death rate Low lung disease death rate Low diabetes death rate Low stroke death rate

Challenges: Obesity Physical inactivity Smoking Cardiovascular deaths Uninsured population

🎎 🌬 候 🞲 💈

Leading Causes of Death: Heart Disease Cancer

	Madison		
	County	Kentucky	Nation
Health Outcomes			
Length of Life			
Premature death	7,581	5,200	8900
Quality of Life			
Poor or fair health	18%	10%	21%
Poor physical health days	4.2	2.5	
Poor mental health days	3.7	2.3	4.3
Low birthweight	8.9%	5.9%	9%
Health Factors			
Health Behaviors			
Adult smoking	22%	14%	26%
Adult obesity	29%	25%	32%
Food environment index	7.3	8.4	7.2
Physical inactivity	28%	20%	29%
Access to exercise opportunities	74%	92%	72%
Excessive drinking	7%	10%	12%
Alcohol-impaired driving deaths	31%	14%	29%
Sexually transmitted infections	370	138	394
Teen births	29	20	
Clinical Care			
Uninsured	17%	11%	16%
Primary care physicians	1,542:1	1,045:1	
Dentists	2,445:1	1,377:1	
Mental health providers	1,259:1	386:01:00	-
Preventable hospital stays	67	41	23.07303
Diabetic monitoring	90%	90%	85%
Mammography screening	60.50%	70.70%	60%
Social & Economic Factors	00.5070	70.70%	0070
High school graduation	92%		0.86
	65,60%	71.00%	58%
Some college	6.80%	4.00%	8%
Unemployment	23%	4.00%	26%
Children in poverty	23%		
Income inequality	6	3.7	
Children in single-parent households	34%	20%	34%
Social associations	9.4	22	
Violent crime	197	59	
Injury deaths	67	50	81
Physical Environment			
Air pollution - particulate matter	13	9.5	
Drinking water violations	10%	0%	9%
Severe housing problems	16%	9%	14%
Driving alone to work	79%	71%	
Long commute - driving alone	30%	15%	28%
Leading Causes of Death(Rate for all Ages)			1





Mercer

Health Outcomes Rank – 61 Health Factors Rank – 40

Strengths: Low stroke death rate

Challenges: Obesity Physical inactivity Diabetes Cardiovascular deaths Smoking Cancer deaths Availability of primary care physicians

and a

Su?

Leading Causes of Death: Diseases of the heart Malignant neoplasms

	Mercer		
	County	Kentucky	Nation
Health Outcomes			
Length of Life			
Premature death	7,984	8,900	520
Quality of Life			
Poor or fair health	15%	21%	109
Poor physical health days	4.2	4.8	2.
Poor mental health days	4.4	4.3	2.
Low birthweight	8.1%	9.1%	6%
Health Factors			
Health Behaviors			
Adultsmoking	24%	26%	149
Adult obesity	32%	32%	259
Food environment index	7.3	7.2	8.
Physical inactivity	28%	29%	209
Access to exercise opportunities	54%	72%	929
Excessive drinking		12%	109
Alcohol-impaired driving deaths	22%	29%	149
Sexually transmitted infections	292	394	13
Teen births	56	48	2
Clinical Care			
Uninsured	16%	16%	119
Primary care physicians	4,252:1	1,551:1	1,045:
Dentists	4,270:1	1,683:1	1,345.
Mental health providers	890:01:00	621:01:00	16.0840
Preventable hospital stays	71	94	10.0040
Diabetic monitoring	83%	85%	4 90%
-	52.30%	60.10%	719
Mammography screening	52.30%	00.10%	/17
Social & Economic Factors	07%	0.00/	
High school graduation	97%	86%	74.0
Some college	55.00%	58.10%	719
Unemployment	8.30%	8.30%	49
Children in poverty	24%	26%	139
Income inequality	4.7	5.1	3.
Children in single-parent households	33%	34%	209
Social associations	15.5	10.8	2
Violent crime	122	235	5
Injury deaths	83	81	5
Physical Environment			
Air pollution - particulate matter	13.2	13.5	9.
Drinking water violations	0%	9%	05
Severe housing problems	13%	14%	92
Driving alone to work	86%	83%	719
Long commute - driving alone	36%	28%	155
eading Causes of Death(Rate for all Ages)			





C. Secondary Data (continued)

Nicholas

Health Outcomes Rank – 110 Health Factors Rank – 69

Strengths:	
Low Alzheimer's death rate	

Challenges: Obesity Physical inactivity

Uninsured population Diabetes Cardiovascular deaths Smoking Cancer deaths Accidents death rate Lung disease death rate Availability of primary care physicians

in se 🐖 🔐 3

Leading Causes of Death: Heart Disease Cancer

lealth Outcomes ength of Life remature death uality of Life oor or fair health oor physical health days oor mental health days oow birthweight lealth Factors lealth Behaviors dult smoking dult obesity ood environment index hysical inactivity ccess to exercise opportunities xcessive drinking lcohol-impaired driving deaths exually transmitted infections een births linical Care ninsured	County 11,289 4 11.7% 30% 31% 8 35%	Kentucky 8,900 21% 4.8 4.3 9.1% 26% 32%	
ength of Life remature death uality of Life oor or fair health ealth Factors tealth Behaviors dult smoking dult smoking dult smoking dult obesity ood environment index hysical inactivity ccess to exercise opportunities xcessive drinking lcohol-impaireddriving deaths exually transmitted infections een births linical Care ninsured	4 11.7% 30% 31% 8	21% 4.8 4.3 9.1% 26%	10% 2.5 2.3
remature death uality of Life oor or fair health oor physical health days oor mental health days oor mental health days oow birthweight lealth Factors lealth Behaviors dult smoking dult obesity ood environment index hysical inactivity ccess to exercise opportunities xxcessive drinking lcohol-impaireddriving deaths exually transmitted infections een births linical Care ninsured	4 11.7% 30% 31% 8	21% 4.8 4.3 9.1% 26%	10% 2.5 2.3
uality of Life oor or fair health oor or fair health oor physical health days oor mental health days oor mental health days ow birthweight ister to be the second seco	4 11.7% 30% 31% 8	21% 4.8 4.3 9.1% 26%	10% 2.5 2.3
oor or fair health oor or fair health oor physical health days oor mental health days ow birthweight lealth Factors lealth Behaviors dult smoking dult smoking dult obesity ood environment index hysical inactivity ccess to exercise opportunities xcessive drinking lcohol-impaired driving deaths exually transmitted infections een births linical Care ninsured	11.7% 30% 31% 8	4.8 4.3 9.1% 26%	2.5
oor physical health days oor mental health days ow birthweight ealth Factors ealth Behaviors dult smoking dult obesity ood environment index hysical inactivity ccess to exercise opportunities xcessive errise opportun	11.7% 30% 31% 8	4.8 4.3 9.1% 26%	2.5 2.3
oor mental health days ow birthweight lealth Factors lealth Behaviors dult smoking dult obesity ood environment index hysical inactivity ccess to exercise opportunities xcessive drinking licohol-inpaired driving deaths exually transmitted infections een births linical Care ininsured	11.7% 30% 31% 8	4.3 9.1% 26%	2.3
ealth Factors ealth Behaviors dult smoking dult obesity ood environment index hysical inactivity cccess to exercise opportunities xccessive drinking lcohol-impaired driving deaths exually transmitted infections een births linical Care ininsured	30% 31% 8	9.1%	
ealth Factors ealth Behaviors dult smoking dult smoking dult obesity ood environment index hysical inactivity ccess to exercise opportunities xcessive drinking lcohol-impaired driving deaths exually transmitted infections een births linical Care inissured	30% 31% 8	26%	6%
ealth Behaviors dult smoking dult smoking dult obesity ood environment index hysical inactivity ccess to exercise opportunities xcessive drinking lcohol-impaired driving deaths exually transmitted infections een births linical Care inissured	31% 8	I	
dult smoking dult smoking dult obesity ood environment index hysical inactivity ccess to exercise opportunities xcessive drinking lcohol-impaired driving deaths exually transmitted infections een births linical Care ninsured	31% 8	I	
dult obesity ood environment index hysical inactivity ccess to exercise opportunities xcessive drinking lcohol-impaired driving deaths exually transmitted infections een births linical Care ninsured	31% 8	I	
ood environment index hysical inactivity ccess to exercise opportunities xcessive drinking Icohol-impaired driving deaths exually transmitted infections een births Inical Care inisured	8	2.00/	14%
hysical inactivity ccess to exercise opportunities xcessive drinking Icohol-impaired driving deaths exually transmitted infections een births Iinical Care Inisured	-	3270	25%
ccess to exercise opportunities xcessive drinking Icohol-impaired driving deaths exually transmitted infections een births Inical Care ininsured	35%	7.2	8.4
xcessive drinking Icohol-impaired driving deaths exually transmitted infections een births Iinical Care Ininsured		29%	20%
xcessive drinking Icohol-impaired driving deaths exually transmitted infections een births Iinical Care Ininsured	12%	72%	92%
exually transmitted infections een births linical Care ininsured		12%	10%
een births linical Care ninsured	0%	29%	14%
linical Care ninsured	243	394	138
ninsured	52	48	20
	19%	16%	11%
rimary care physicians	7,000:1	1,551:1	1,045:1
entists	2,346:1	1,683:1	1,377:1
Iental health providers	3,520:1	621:01:00	16.08402778
reventable hospital stays	132	94	41
iabetic monitoring	85%	85%	90%
Nammography screening	60.80%	60.10%	71%
ocial & Economic Factors			
igh school graduation	92%	86%	
ome college	55.80%	58.10%	71%
nemployment	10.40%	8.30%	4%
hildren in poverty	32%	26%	13%
ncome inequality	4.8	5.1	3.7
hildren in single-parent households	31%	34%	20%
ocial associations	11.4	10.8	
liolent crime	91	235	
njury deaths	107	81	50
hysical Environment	107	10	
ir pollution - particulate matter	13	13.5	9.5
rinking water violations	42%	9%	
evere housing problems	42%	14%	9%
		I	
riving alone to work	80% 50%	83% 28%	
ong commute - driving alone eading Causes of Death(Rate for all Ages)	50%		15%







IV. Profiling the Community C. Secondary Data (continued)

Powell

Health Outcomes Rank – 91 Health Factors Rank – 106

Strengths: Low violent crime rate

Challenges:

Obesity Physical inactivity Cardiovascular deaths Availability of primary care physicians Diabetes Smoking Cancer deaths Alzheimer's death rate Accidents death rate Lung disease death rate Uninsured population

Leading Causes of Death: Diseases of the heart Malignant neoplasms

Exhibit	13.15
---------	-------

	Powell		
	County	Kentucky	Nation
Health Outcomes			
Length of Life			
Premature death	13,168	8,900	5200
Quality of Life			
Poor or fair health	22%	21%	10%
Poor physical health days	5	4.8	2.5
Poor mental health days		4.3	2.3
Low birthweight	9.2%	9.1%	6%
Health Factors			
Health Behaviors			
Adult smoking	45%	26%	14%
Adult obesity	32%	32%	25%
Food environment index	7	7.2	8.4
Physical inactivity	32%	29%	20%
Access to exercise opportunities	82%	72%	92%
Excessive drinking		12%	10%
Alcohol-impaired driving deaths	17%	29%	14%
Sexually transmitted infections	208	394	138
Teen births	80	48	20
Clinical Care			
Uninsured	17%	16%	11%
Primary care physicians	12,483:1	1,551:1	1,045:1
Dentists	2,499:1	1,683:1	1,377:1
Mental health providers	2,499:1	621:01:00	16.08402778
Preventable hospital stays	133	94	41
Diabetic monitoring	84%	85%	90%
Mammography screening	58.50%	60.10%	71%
Social & Economic Factors			
High school graduation	94%	86%	
Some college	40.00%	58.10%	71%
Unemployment	10.10%	8.30%	4%
Children in poverty	41%	26%	13%
Income inequality	6.6	5.1	3.7
Children in single-parent households	45%	34%	20%
Social associations	9.6	10.8	
Violent crime	63	235	
Injury deaths	149	81	50
Physical Environment			
Air pollution - particulate matter	12.9	13.5	9.5
Drinking water violations	0%	9%	0%
Severe housing problems	18%	14%	
Driving alone to work	79%	83%	71%
Long commute - driving alone	47%	28%	15%
Leading Causes of Death (Rate for all Ages)	4770	2070	15/
and a second second second second			42





Scott

Health Outcomes Rank – 6 Health Factors Rank –

Strengths:

Increased physical activity Well insured Low diabetes Low cancer death rate Low lung disease death rate Low accidents death rate Low smoking **Challenges:** Obesity High violent crime rate

🛝 💹 🦟 🔣 🕄

Leading Causes of Death: Heart Disease Cancer

Health Outcomes Instrume Instrume Length of Life 6,461 8,900 52 Quality of Life 0 1 1 Poor or lar health 18% 21% 11 Poor or lar health days 3.5 4.3 2 Door metal health days 3.5 4.3 2 Low birthweight 7.78 9.18 0 Health Factors 7.78 9.18 0 Adult snoking 15% 26% 1 Adult obesity 32% 32% 22 Food environment index 7.9 7.2 6 Physical inactivity 22% 29% 20 Access to exercise oportunities 63% 72% 99 Access to exercise oportunities 33% 29% 11 Exessive drinking 11% 12% 11 Alcoho-limpaired driving deaths 33% 16%31 1.3 Uninsured 13% 16%31 1.3 Preaulaty to scolar scola		Scott		
Length of Life6,4618,90052/2Quality of Life18%21%11Poor physical health days5.94.821%Door physical health days3.54.322Poor metal health days3.54.322Low birthweight7.7%9.1%26%Health Entors7.97.226%Adult smoking15%26%21Adult smoking15%26%21Adult smoking15%26%21Adult smoking15%26%21Adult smoking15%26%21Adult smoking15%26%21Adult smoking15%26%21Adult smoking11%12%29%Acces to exercise opportunities63%72%29%Excessive drinking11%12%11%Accos to exercise opportunities33%29%11Sexually transmitted Infections27139411Teen births3330:11.683:11.377Uninsured13%16%111.494Primary care physicians1.752:11.551:11.044Dentists330:11.683:11.377Meand Babb providers2.378:1621:01:0016.084027Preventable hospital stays6885%90Diabetic monitoring86%86%25Social & Economic Factors3252511Inger deating5081<	Exhibit 13.16	County	Kentucky	Nation
Premature death 6,461 8,900 522 Quality of Life	Health Outcomes			
Quality of Life - - Poor or physical health days 5.9 4.8 22 Poor mental health days 3.5 4.3 22 Poor mental health days 3.5 4.3 22 Poor mental health days 3.5 4.3 22 Health Editors - - - Health Editors - - - Health Editors - - - Adult smoking 15% 26% 11 Adult smoking 15% 26% 22 Physical inactivity 22% 29% 20 Access to exercise opportunities 63% 72% 99 Access to exercise opportunities 33% 29% 11 Exessive drinking 11% 12% 11 Inical Care 13% 16% 11 Uninsured 1,752:1 1,551:1 1,040 Preventable hospital stays 68 94 65 Obactits constring 59.80% </td <td>Length of Life</td> <td></td> <td></td> <td></td>	Length of Life			
Poor orfair health 18% 21% 11 Poor physical health days 3.5 4.8 22 Dow Intrivelight 7.7% 9.1% 0 Health Factors 7.7% 9.1% 0 Health Factors 7.7% 9.1% 0 Adult obsity 3.2% 3.2% 2.2% Food environment index 7.9 7.2 2.8 Physical inactivity 2.2% 2.9% 0.20 Access to exercise opportunities 6.3% 7.2% 0.9% Secusity transmitted infections 2.1% 3.3% 2.9% 1.0% Secusity transmitted infections 2.71 3.94 1.1 1.04 Densits 3.330:1 1.683:1 1.37 1.137 1.14 1.04 Vininsured 1.752:1 1.551:1 1.040 1.6084027 1.056 1.137 Primary care physicians 1.752:1 1.551:1 1.040 0.604027 1.058 0.94 0.94 0.94 0.97 0.96 </td <td></td> <td>6,461</td> <td>8,900</td> <td>5200</td>		6,461	8,900	5200
Poor physical health days 5.9 4.8 2 Poor mental health days 3.5 4.3 2 Poor mental health days 7.7% 9.18% 0 Health Flactors ************************************				
Poor mertal health days 3.5 4.3 2 Low birthweight 7.7% 9.1% 0 Health Edators 0 Health Behaviors 32% 25% Adult snoking 15% 26% 11 Adult snoking 32% 32% 22% Food environment index 7.9 7.2 6% Physical inactivity 22% 29% 22% Access to exercise opportunities 63% 72% 9% Excessive drinking 11% 12% 110 Accost to exercise opportunities 63% 29% 11 Sexually transmitted infections 271 394 1 Teen births 33% 12% 10 Oninsured 13% 16% 11 Primary care physicians 1,752:1 1,551:1 1,044 Dentists 3,330:1 1,683:1 1,377 Preventable hospital stays 68 94 40 Obsetic monitoring 86			21%	10%
Low birthweight 7.7% 9.1% 6 Health Factors <td></td> <td></td> <td></td> <td>2.5</td>				2.5
Health Factors Image: Constraint of the second	Poor mental health days			2.3
Health Behaviors 15% 26% 14 Adult smoking 15% 26% 14 Adult smoking 32% 32% 22 Fod environment index 7.9 7.2 8 Physical inactivity 22% 29% 20% Access to exercise opportunities 63% 72% 99 Excessive drinking 11% 12% 11 Alcohol-Impaired driving deaths 33% 29% 14 Alcohol-Impaired driving deaths 33% 29% 14 Alcohol-Impaired driving deaths 33% 29% 14 Clinical Care 38 48 15 Uninsured 1,752,1 1,551,1 1,044 Primary care physicians 2,378,1 621:01:00 16.084027 Orest and the providers 2,378,1 621:01:00 16.084027 Orest and the providers 2,378,1 621:01:00 16.084027 Social & Economic Factors 86% 85% 99 Marmography screenining <	Low birthweight	7.7%	9.1%	6%
Adult smoking 15% 26% 11 Adult smoking 32% 32% 22% 22% 22% 22% 22% 22% 22% 22% 22% 22% 22% 22% 22% 22% 22% 22% 22% 22% 22% 22% 22% 22% 22% 22% 22% 22% 22% 22% 22% 22% 22% 22% 22% 22% 22% 22% 22% 22% 22% 22% 22% 22% 22% 22% 22% 22% 22% 22% 22% 22% 22% 22% 22% 22% 22% 22% 22% 22% 22% 22% 22% 22% 22% 22% 22% 22% 24% 21 12% 11 11 11 11 11 11 11 11 11 11 11 11 11 11 11 11 11 11 11 11	Health Factors			
Adult obesity 32% 32% 25 Food environment index 7.9 7.2 28 Food environment index 7.9 7.2 28 Physical inactivity 22% 29% 29% Access to exercise opportunities 63% 72% 99 Excessive drinking 11% 12% 10 Accobit - Impaired driving deaths 33% 29% 11 Sexually transmitted infections 271 394 11 Teen births 38 48 11 Clinkal Care 33% 16% 13 Uninsured 1,752:1 1,551:1 1,049 Dentists 3,330:1 1,668:11 1,377 Mental health providers 2,378:1 621:01:00 16.084027 Diabetic monitoring 86% 85% 90 Marting phy screening 59.08% 60.10% 77 Social & Economic Factors 4 51 33% 24 High school graduation 64% <	Health Behaviors			
Food environment index 7.9 7.2 8 Physical inactivity 22% 29% 22% Access to excrice opportunities 63% 72% 90% Excessive drinking 11% 12% 11% Alcohol-Impaired driving deaths 33% 29% 14 Sexually transmitted infections 271 394 1 Teen births 38 48 1 Uninsured 13% 16% 11 Primary care physicians 1,752:1 1,551:1 1,04% Dentists 3,330:1 1,683:1 1,3727 Preventable hospital stays 68 94 1 Olabetic monitoring 88% 85% 99 Marmography screening 59.80% 60.10% 77 Social & Economic Factors 1 1 1 High school graduation 84% 86% 30% 24 Children in poverty 114% 26% 1 3 Unemployment 6.70%	Adult smoking	15%	26%	14%
Physical inactivity 22% 29% 20% Access to exercise opportunities 63% 72% 03 Exessive drinking 11% 12% 01 Alcohol-impaired driving deaths 33% 29% 14 Sexually transmitted infections 271 334 1 Teen births 38 48 1 Clinical Care 13% 16% 11 Uninsured 1,752:1 1,551:1 1,042 Primary care physicians 1,752:1 1,551:1 1,042 Dentists 3,330:1 1,683:1 1,377 Mental health providers 2,378:1 621:01:00 16.08407 Preventable hospital stays 68 94 040 Diabetic monitoring 86% 85% 09 Marmography screening 59.80% 60.10% 71 Social & Economic Factors 14% 66% 71 High school graduation 84% 86% 65% Some college 64.90% 58.10% 71 Children in single-parent households 30% 34% 62 Social associations 9,2 10.8 71 Social associations 9,2 10.8 71 </td <td>Adult obesity</td> <td>32%</td> <td>32%</td> <td>25%</td>	Adult obesity	32%	32%	25%
Access to exercise opportunities63%72%92Excessive drinking11%12%10Accobal-impaired driving deaths33%29%11Sexually transmitted infections27139411Teen births384811Clinical Care13%16%11Uninsured13%16%11Primary care physicians1,752:11,551:11,045Dentists3,330:11,683:11,377Mental health providers2,378:1621:01:0016.08402Preventable hospital stays689490Diabetic monitoring86%85%90Mammography screening59.80%60.10%77Social & Economic Factors84%86%50High school graduation84%86%50Social associations9.210.877Unemployment6.70%8.30%40Children in poverty14%26%11Children in single-parent households30%34%20Social associations9.210.877Uplent crime33522551Injury deaths508177Physical Environment13.213.550Physical Environment13.213.550Physical Environment13.414%50Physical Environment14%14%50Physical Environment14%14%50Physical	Food environment index	7.9	7.2	8.4
Excessive drinking 11% 12% 10 Alcohol-impaired driving deaths 33% 29% 14 Sexually transmitted infections 271 394 11 Teen births 38 48 11 Uninsured 13% 16% 11 Primary care physicians 1,752:1 1,551:1 1,045 Dentists 3,330:1 1,683:1 1,377 Mental health providers 2,378:1 621:01:00 16.084027 Preventable hospital stays 68 94 10 Diabetic monitoring 86% 85% 90 Marmography screening 59.80% 60.10% 71 Social & Economic Factors 84% 86% 10 High school graduation 84% 86% 10 10 Social & Economic Factors 14% 26% 11 10 10 Income inequality 4.1 5.1 32 10 10 10 Children in single-parent households 30%	Physical inactivity	22%	29%	20%
Alcohol-Impaired driving deaths33%29%14Sexually transmitted infections2713941Sexually transmitted infections3848Clinical Care3848Uninsured13%16%11Primary care physicians1,752:11,551:11,045Dentists3,330:11,683:11,377Mental health providers2,378:1621:01:0016.084027Preventable hospital stays689494Diabetic monitoring86%85%90Mammography screening59.80%60.10%71Social & Economic Factors84%86%71High school graduation84%86%71Children in single-parent households30%34%20Social associations9.210.811Violent crime33523511Physical Environment33523511Air pollution - particulate matter13.213.59Drinking water violations0%9%00Severe housing problems14%14%9Driving alone to work83%83%77Long commute - driving alone28%28%11	Access to exercise opportunities	63%	72%	92%
Sexually transmitted infections 271 394 11 Teen births 38 48 11 Clinical Care 13% 16% 11 Uninsured 13% 16% 11 Primary care physicians 1,752:1 1,551:1 1,042 Dentists 3,330:1 1,683:1 1,377 Mental health providers 2,378:1 621:01:00 16.084027 Preventable hospital stays 68 94 68 Diabetic monitoring 86% 85% 99 Marmography screening 59.80% 60.10% 71 Social & Economic Factors 84% 86% 71 High school graduation 84% 86% 71 Some college 64.90% 58.10% 71 Unemployment 6.70% 8.30% 40 Children in single-parent households 30% 34% 20 Social associations 9.2 10.8 1 35 Violent crime 335 235 <td>Excessive drinking</td> <td>11%</td> <td>12%</td> <td>10%</td>	Excessive drinking	11%	12%	10%
Teen births 38 48 Clinical Care Uninsured 13% 16% 11 Primary care physicians 1,752:1 1,551:1 1,044 Dentists 3,330:1 1,683:1 1,377 Mental health providers 2,378:1 621:01:00 16.084027 Preventable hospital stays 68 94 94 Diabetic monitoring 86% 85% 99 Mammography screening 59.80% 60.10% 71 Social & Economic Factors 84% 86% 71 High school graduation 84% 86% 71 Some college 64.90% 58.10% 71 Unemployment 6.70% 8.30% 71 Children in single-parent households 30% 34% 26% Social associations 9.2 10.8 71 Physical Environment 335 235 71 Air pollution - particulate matter 13.2 13.5 92 <t< td=""><td>Alcohol-impaired driving deaths</td><td>33%</td><td>29%</td><td>14%</td></t<>	Alcohol-impaired driving deaths	33%	29%	14%
Clinical Care 13% 16% 11 Primary care physicians 1,752:1 1,551:1 1,045 Dentists 3,330:1 1,683:1 1,377 Mental health providers 2,378:1 621:01:00 16.084027 Preventable hospital stays 68 94 - Diabetic monitoring 86% 85% 90 Marmography screening 59.80% 60.10% 71 Social & Economic Factors 84% 86% 85% Unemployment 64.90% 58.10% 71 Children in poverty 14% 26% 13 Income inequality 4.1 5.1 3 Children in single-parent households 30% 34% 20 Social associations 9.2 10.8 3 3 Violent crime 335 235 3 3 3 3 3 3 3 3 3 3 3 3 3 3 3 3 3 3	Sexually transmitted infections	271	394	138
Uninsured 13% 16% 11 Primary care physicians 1,752:1 1,551:1 1,045 Dentists 3,330:1 1,683:1 1,377 Mental health providers 2,378:1 621:01:00 16.084027 Preventable hospital stays 68 94 68 94 Diabetic monitoring 86% 85% 90 60:10% 71 Social & Economic Factors 59.80% 60:10% 71 66 94 66 94 66 94 66 94 66 96 96 96 96 96 96 96 96 96 96 96 96 96 96 96 96 96 96 96 96 96 96 96 96 96 96 96 96 96 96 96 96 96 96 96 96 96 96 96 96 96 96 96 96 96 96 96	Teen births	38	48	20
Primary care physicians 1,752:1 1,551:1 1,045 Dentists 3,330:1 1,683:1 1,377 Mental health providers 2,378:1 621:01:00 16.084027 Preventable hospital stays 68 94 94 Diabetic monitoring 86% 85% 99 Marmography screening 59.80% 60.10% 71 Social & Economic Factors 84% 86% 85% High school graduation 84% 86% 68 Some college 64.90% 58.10% 71 Unemployment 6.70% 8.30% 4 Children in single-parent households 30% 34% 20 Social associations 9.2 10.8 335 235 Injury deaths 50 81 91 91 Physical Environment 13.2 13.5 92 92 Initry pollution - particulate matter 13.2 13.5 92 92 Drinking water violations 0% 9% 0 96 96 96 Drinking alone to work <td< td=""><td>Clinical Care</td><td></td><td></td><td></td></td<>	Clinical Care			
Dentists 3,330:1 1,683:1 1,377 Mental health providers 2,378:1 621:01:00 16.084027 Preventable hospital stays 68 94 90 Diabetic monitoring 86% 85% 90 Marmography screening 59.80% 60.10% 71 Social & Economic Factors 84% 86% 71 High school graduation 84% 86% 71 Some college 64.90% 58.10% 71 Unemployment 6.70% 8.30% 44 Children in single-parent households 30% 34% 20 Social associations 9.2 10.8 45 Violent crime 335 235 45 Injury deaths 50 81 45 Physical Environment 13.2 13.5 5 Air pollution - particulate matter 13.2 13.5 5 Drinking water violations 0% 9% 0 5 Drinking alone to work 83%	Uninsured	13%	16%	11%
Mental health providers 2,378:1 621:01:00 16.084027 Preventable hospital stays 68 94 94 96 Diabetic monitoring 86% 85% 96 96 97 Social & Economic Factors 59.80% 60.10% 71 71 71 Social & Economic Factors 84% 86% 60.10% 71 71 Igh school graduation 84% 86% 60.10% 71 Unemployment 6.70% 8.30% 71 Unemployment 6.70% 8.30% 71 Children in poverty 14% 26% 12 Income inequality 4.1 5.1 32 Children in single-parent households 30% 34% 20 Social associations 9.2 10.8 35 21 Violent crime 335 235 35 35 35 35 35 35 35 35 35 35 35 35 35 35 35	Primary care physicians	1,752:1	1,551:1	1,045:1
Preventable hospital stays 68 94 Diabetic monitoring 86% 85% 90 Marmography screening 59.80% 60.10% 71 Social & Economic Factors 84% 86% 71 High school graduation 84% 86% 71 Some college 64.90% 58.10% 71 Unemployment 6.70% 8.30% 71 Children in poverty 14% 26% 113 Income inequality 4.1 5.1 32 Children in single-parent households 30% 34% 20 Social associations 9.2 10.8 335 215 Injury deaths 50 81 11 11 11 11 11 11 11 11 11 11 11 11 11 11 11 11 11 11 11 11 11 11 11 11 11 11 11 11 11 11 11 <	Dentists	3,330:1	1,683:1	1,377:1
Diabetic monitoring 86% 85% 900 Mammography screening 59.80% 60.10% 71 Social & Economic Factors 84% 86% 71 High school graduation 84% 86% 71 Some college 64.90% 58.10% 71 Unemployment 6.70% 8.30% 71 Children in poverty 14% 26% 13 Income inequality 4.1 5.1 33 Children in single-parent households 30% 34% 20 Social associations 9.2 10.8 71 Violent crime 335 235 71 Injury deaths 50 81 71 Physical Environment 13.2 13.5 75 Drinking water violations 0% 9% 0 71 Drinking water violations 13.4% 14% 9% 71 Drinking water violations 0% 9% 71 71 Drinking water violations <t< td=""><td>Mental health providers</td><td>2,378:1</td><td>621:01:00</td><td>16.08402778</td></t<>	Mental health providers	2,378:1	621:01:00	16.08402778
Mammography screening 59.80% 60.10% 71 Social & Economic Factors 84% 86% 71 High school graduation 84% 86% 71 Some college 64.90% 58.10% 71 Unemployment 6.70% 8.30% 71 Children in poverty 14% 26% 13 Income inequality 4.1 5.1 33 Children in single-parent households 30% 34% 20 Social associations 9.2 10.8 33 35 35 Violent crime 335 235 35 35 35 35 35 35 35 35 35 35 35 35 35 35 35 35 35 35 35 35 35 35 35 35 35 35 35 35 35 35 35 35 35 35 35 35 35 35 35 35 35 <td< td=""><td>Preventable hospital stays</td><td>68</td><td>94</td><td>41</td></td<>	Preventable hospital stays	68	94	41
Social & Economic FactorsHigh school graduation84%86%Some college64.90%58.10%71Unemployment6.70%8.30%4Children in poverty14%26%13Income inequality4.15.13Children in single-parent households30%34%20Social associations9.210.83Violent crime3352353Injury deaths50813Physical Environment Air pollution - particulate matter13.213.59Drinking water violations0%9%00Severe housing problems14%14%9Driving alone to work83%83%71Long commute - driving alone28%28%15	Diabetic monitoring	86%	85%	90%
High school graduation 84% 86% Some college 64.90% 58.10% 71 Unemployment 67.70% 8.30% 71 Children in poverty 14% 26% 11 Income inequality 4.1 5.1 33 Children in single-parent households 30% 34% 20 Social associations 9.2 10.8 34% 20 Violent crime 335 235 34 34 34 34 34 34 34 34 34 34 34 34 34 34 34 34 34 34 34 34 34 34 34 34 34 34 34 34 34 34 34 34 34 34 34 34 34 34 34 34 34 34 34 34 34 34 34 34 34 34 34 34 34 34 34 34	Mammography screening	59.80%	60.10%	71%
Some college 64.90% 58.10% 71 Unemployment 6.70% 8.30% 4 Children in poverty 14% 26% 11 Income inequality 4.1 5.1 3 Children in single-parent households 30% 34% 20 Social associations 9.2 10.8 3 Violent crime 335 235 3 Injury deaths 50 81 3 Physical Environment 13.2 13.5 9 Air pollution - particulate matter 13.2 13.5 9 Drinking water violations 0% 9% 0 9 Severe housing problems 14% 14% 9 9 Driving alone to work 83% 83% 71 15	Social & Economic Factors			
Unemployment6.70%8.30%4Children in poverty14%26%13Income inequality4.15.133Children in single-parent households30%34%20Social associations9.210.833Violent crime33523533Injury deaths508133Physical Environment13.213.599Crinking water violations0%9%00Severe housing problems14%14%95Driving alone to work83%83%71Long commute - driving alone28%28%15	High school graduation	84%	86%	
Children in poverty14%26%13Income inequality4.15.133Children in single-parent households30%34%20Social associations9.210.8335Violent crime33523533Injury deaths508130%Physical Environment13.213.59%Children on single-parent households0%9%00%Physical Environment13.213.59%Drinking water violations0%9%00%Severe housing problems14%14%9%Driving alone to work83%83%71Long commute - driving alone28%28%15	Some college	64.90%	58.10%	71%
Income inequality4.15.133Children in single-parent households30%34%20Social associations9.210.8335Violent crime33523533Injury deaths5081335Physical Environment13.213.599Children or particulate matter13.213.599Drinking water violations0%9%00Severe housing problems14%14%99Driving alone to work83%83%71Long commute - driving alone28%28%15	Unemployment	6.70%	8.30%	4%
Children in single-parent households30%34%20Social associations9.210.820Violent crime335235235Injury deaths508120Physical Environment13.213.599Air pollution - particulate matter13.213.599Drinking water violations0%9%00Severe housing problems14%14%99Driving alone to work83%83%71Long commute - driving alone28%28%15	Children in poverty	14%	26%	13%
Social associations9.210.8Violent crime335235Injury deaths5081Physical Environment13.213.5Air pollution - particulate matter13.213.5Drinking water violations0%9%Severe housing problems14%14%Driving alone to work83%83%Long commute - driving alone28%28%	Income inequality	4.1	5.1	3.7
Social associations9.210.8Violent crime335235Injury deaths5081Physical Environment13.213.5Air pollution - particulate matter13.213.5Drinking water violations0%9%Severe housing problems14%14%Driving alone to work83%83%Long commute - driving alone28%28%		30%	34%	20%
Violent crime335235Injury deaths5081Physical Environment13.213.5Air pollution - particulate matter13.213.5Drinking water violations0%9%Severe housing problems14%14%Driving alone to work83%83%Long commute - driving alone28%28%	Social associations	9.2	10.8	22
Injury deaths5081Physical Environment13.213.5Air pollution - particulate matter13.213.5Drinking water violations0%9%Severe housing problems14%14%Driving alone to work83%83%Long commute - driving alone28%28%	Violent crime	335		59
Physical EnvironmentAir pollution - particulate matter13.2Drinking water violations0%Severe housing problems14%Driving alone to work83%Long commute - driving alone28%	Iniury deaths			50
Air pollution - particulate matter13.213.59Drinking water violations0%9%0Severe housing problems14%14%9Driving alone to work83%83%71Long commute - driving alone28%28%15				
Drinking water violations 0% 9% 00 Severe housing problems 14% 14% 9% Driving alone to work 83% 83% 71 Long commute - driving alone 28% 28% 15		13.2	13.5	9.5
Severe housing problems 14% 14% 14% 14% 14% 14% 14% 14% 14% 14% 14% 14% 14% 14% 14% 14% 14% 14% 14% 14% 14% 14% 14% 14% 14% 14% 14% 14% 14% 14% 14% 14% 14% 14% 14% 14% 14% 14% 14% 14% 14% 14% 14% 14% 14% 14% 14% 14% 14% 14% 14% 14% 14% 14% 14% 14% 14% 14% 14% 14% 14% 14% 14% 14% 14% 14% 14% 14% 14% 14% 14% 14% 14% 14% 14% 14% 14% 14% 14% 14% 14% 14% 14% 14% 14% 14% 14% 14% 14% 14% 14% 14% <th14%< th=""> <th14%< th=""> <th14%< th=""></th14%<></th14%<></th14%<>				0%
Driving alone to work83%71Long commute - driving alone28%15				9%
Long commute - driving alone 28% 28% 15				71%
				15%
	Leading Causes of Death(Rate for all Ages)	2010	2070	2070





IV. Profiling the Community C. Secondary Data (continued)

Woodford

Health Outcomes Rank – 10 Health Factors Rank – 3

Strengths: Low cardiovascular deaths Low smoking Low diabetes Low lung disease death rate Challenges: Obesity Physical inactivity Cancer deaths (lung, colorectal, prostate) Diabetes Motor vehicle deaths

34 3

Leading Causes of Death: Diseases of the heart Malignant neoplasms

	Woodford		
	County	Kentucky	Nation
Health Outcomes			
Length of Life			
Premature death	6,985	8,900	5200
Quality of Life			
Poor or fair health		21%	10%
Poor physical health days	3.2		2.5
Poor mental health days	2.9	4.3	2.3
Low birthweight	8.9%	9.1%	6%
Health Factors			
Health Behaviors			
Adultsmoking	14%	26%	14%
Adult obesity	31%	32%	25%
Food environment index	7.6	7.2	8.4
Physical inactivity	31%	29%	20%
Access to exercise opportunities	66%	72%	92%
Excessive drinking		12%	10%
Alcohol-impaired driving deaths	21%	29%	14%
Sexually transmitted infections	179	394	138
Teen births	27	48	20
Clinical Care			
Uninsured	16%	16%	11%
Primary care physicians	1,791:1	1,551:1	1,045:1
Dentists	1,805:1	1,683:1	1,377:1
Mental health providers	1,330:1	621:01:00	16.08403
Preventable hospital stays	55	94	41
Diabetic monitoring	89%	85%	90%
Mammography screening	63.90%	60.10%	71%
Social & Economic Factors			
High school graduation	97%	86%	
Some college	61.10%	58.10%	71%
Unemployment	6.10%	8.30%	4%
Children in poverty	16%	26%	13%
Income inequality	4	5.1	3.7
Children in single-parent households	31%	34%	20%
Social associations	13.2	10.8	22
Violent crime	124	235	59
Injury deaths	89	81	50
Physical Environment			
Air pollution - particulate matter	13.2	13.5	9.5
Drinking water violations	41%	9%	0%
Severe housing problems	12%		9%
Driving alone to work	80%		71%
Long commute - driving alone	34%		15%
Leading Causes of Death(Rate for all Ages)			





D. Other Hospital Resources

Baptist Health Lexington has 383 acute care beds and is one of five acute care facilities located in Fayette County. *Exhibit* 14 summarizes hospital services available to the residents of the 17 counties in the Baptist Health Lexington Community.

🏡 🐭 🕋

100 3

Exhibit14 Baptist Health Lexington Summary of Acute and Critical Access Hospitals

Hospital	Address	Facility Type	Licensed Beds
	360 Amsden Avenue Versailles,		
Bluegrass Community Hospital	Kentucky 40383-1286	Critical Access	25
Bourbon Community Hospital	9 Linville Drive Paris, Kentucky 40361-2196	Acute Care	56
Baptist Health Lexington	1740 Nicholasville Road Lexington, Kentucky 40503-1499	Acute Care	383
Clark Regional Medical Center	1107 West Lexington Avenue Winchester, Kentucky 40391-1138	Acute Care	75
Ephraim McDowell Fort Logan Hospital	110 Metker Trail Stanford, 40484	Critical Access	25
Ephraim McDowell Reg Medical Ctr	217 South Third Street Danville, Kentucky 40422-9983	Acute Care	197
Frankfort Regional Medical Center	299 King's Daughters Drive Frankfort, Kentucky 40601-4186	Acute Care	173
Georgetown Community Hospital	1140 Lexington Road Georgetown, Kentucky 40324-9362	Acute Care	75
Harrison Memorial Hospital	1210 Kentucky Highway 36E Cynthiana, Kentucky 41031-7498	Acute Care	61
Marcum And Wallace Memorial Hospital	60 Mercy Court Irvine, Kentucky 40336-1331	Critical Access	25
Nicholas County Hospital	2323 Concrete Road Carlisle, Kentucky 40311- 9721	Critical Access	16
Pattie A Clay Regional Medical Ctr	801 Eastern Bypass Richmond, Kentucky 40475-2405	Acute Care	105
Saint Joseph Berea	305 Estill Street Berea, Kentucky 40403-1909	Critical Access	25
Saint Joseph East	150 North Eagle Creek Drive Lexington, Kentucky 40509-1807	Acute Care	152
Saint Joseph Hospital	One St Joseph Drive Lexington, Kentucky 40504-3754	Acute Care	453
The James B Haggin Memorial Hospital	464 Linden Avenue Harrodsburg, Kentucky 40330-1862	Critical Access	25
UKHealthCare Good Samaritan Hospital	310 South Limestone Street Lexington, Kentucky 40508-3008	Acute Care	261
University of KY Hospital	8oo Rose Street, N10o Lexington, Kentucky 40536-0293	Acute Care	489





Other Health Care Facilities and Providers

Exhibit 15 presents the market share of each hospital that had discharges from the 17 counties in the Baptist Health Lexington community. The table represents data from the four most recent years that are available, showing the number and percentages of total inpatient discharges for each hospital. Baptist Health Lexington consistently shows a market share of 18 percent as well as more than 13,000 inpatient discharges every year over the last four years.

Acute	Acute Care Discharges by Hospital (2011 through 2014)							
	2011		2012	2	2013	3	2014	l
	Total		Total		Total		Total	
Hospital	Discharges P	Percent	Discharges	Percent	Discharges	Percent	Discharges	Percent
Baptist Health Lexington	16,155	18.70%	13,891	16.62%	13,612	16.52%	13,161	16.02%
University of Kentucky Hospital	14,687	17.00%	15,153	18.13%	15,171	18.41%	15,156	18.45%
Saint Joseph Hospital	13,283	15.40%	11,894	14.23%	11,482	13.94%	10,398	12.66%
Saint Joseph East	7,877	9.10%	6,643	7.95%	6,788	8.24%	7,536	9.17%
Ephraim McDowell Reg								
Medical Center	6,308	7.30%	5,663	6.78%	5,444	6.61%	5,675	6.91%
UK Healthcare Good Samaritan								
Hospital	6,227	7.20%	6,399	7.66%	6,505	7.90%	6,689	8.14%
Frankfort Regional Medical								
Center	4,575	5.30%	6,399	7.66%	6,505	7.90%	6,689	8.14%
Pattie A Clay Regional Medical								
Center	3,549	4.10%	2,764	3.31%	2,618	3.18%	2,484	3.02%
Clark Regional Medical Center	2,604	3.00%	2,299	2.75%	2,114	2.57%	2,137	2.60%
Georgetown Community								
Hospital	1,871	2.20%	1,757	2.10%	1,749	2.12%	1,855	2.26%
Harrison Memorial Hospital	1,650	1.90%	1,385	1.66%	1,296	1.57%	1,117	1.36%
Bourbon Community Hospital	1,532	1.80%	1,441	1.72%	1,307	1.59%	1,412	1.72%
Ephraim McDowell Fort Logan								
Hospital	922	1.10%	680	0.81%	580	0.70%	538	0.65%
Saint Joseph Berea	938	1.10%	825	0.99%	698	0.85%	859	1.05%
Other Providers	4,184	4.80%	6,372	7.63%	6,520	7.91%	6,454	7.86%
Total	86,362	100.00%	83,565	100.00%	82,389	100.00%	82,160	100.00%

Exhibit 15 Baptist Health Lexington Patient Analysis: Acute Care Discharges by Hospital (2011 through 2014)





The following is a brief description of the hospitals listed in *Exhibit 14:*

Bluegrass Community Hospital- BGCH is a 25- bed facility located in the heart of horse country in Versailles, KY. The hospital proudly serves Woodford and Anderson Counties in Central Kentucky. Licensed as a critical access hospital, it offers a broad range of inpatient, surgical, emergency and diagnostic services.

Source: bluegrasscommunityhospital.com/about_bluegrass.aspx

Bourbon Community Hospital- Bourbon Community Hospital is a 58-bed acute care facility in the heart of the Bluegrass. They offer the latest in technology in a quiet hometown atmosphere. The medical staff consists of 140 physicians covering 22 specialties. Bourbon Community Hospital is part of LifePoint Hospitals.

Source:.bourbonhospital.com/careers/physician_opportunities.aspx

Clark Regional Medical Center- Clark Regional Medical Center is a 79-bed, community hospital. It has over 150 physicians, 400 employees, and 100 volunteers on its staff. Clark Regional also operates a continuum of care center in Winchester and a rural health clinic in Powell County. Construction has been completed on a new 131,000-square-foot facility, featuring state-of-the-art technology including new and expanded services including diagnostic and emergency Services, home-like labor and delivery suites, private patient rooms, and a skilled nursing facility. Clark Regional is a part of LifePoint Hospitals.

Source: clarkregional.org/about_crmc.aspx

Eastern State Hospital- Eastern State is located in Lexington, KY and cares for adults whose needs can no longer be met by society. As an inpatient part of a behavioral health system, Eastern State Hospital provides mental health, mental retardation and substance abuse services. It is an entity of Bluegrass Regional Mental Health and is managed by UK Health System.

Source: bluegrass.org/entities/ESH/mission.shtm

Ephraim McDowell Fort Logan Hospital- Located in Stanford, Kentucky, Ephraim McDowell Fort Logan Hospital is a 25- bed critical access hospital offering quality health care and round-the-clock emergency services. Fort Logan Hospital is part of Ephraim McDowell Health.

Source: emhealth.org/index.php/locations/emrmc

Ephraim McDowell Regional Medical Center- The Medical Center is a 222-bed hospital located in downtown Danville. The facility is dedicated to serving the needs in Boyle and surrounding counties. State-of-the-art technology provides the medical staff with fast, accurate information and advanced techniques to diagnose and treat illnesses. Ephraim McDowell Regional Medical Center is the core of Ephraim McDowell Health.

Source: emhealth.org/index.php/locations/emrmc





Frankfort Regional Medical Center- Frankfort Regional Medical Center is a 173-bed hospital, located off I-64 in Central Kentucky approximately 50 miles from Lexington. The medical center serves Franklin, Anderson and surrounding counties. There are nearly 200 physicians practicing, along with 460 registered nurses and clinical staff.

Source: frankfortregional.com/about/

Georgetown Community Hospital- Georgetown Community Hospital is a 75-bed acute care facility where patients have access to a broad range of quality healthcare, utilizing the most advanced technology including bariatric, orthopedic, and general surgery; women's services; and outpatient services including physical therapy and radiology. The hospital continues to add new medical services and to grow the number of specialist and primary care physicians.

Source: georgetowncommunityhospital.com/about_us/georgetown_community_hospital.aspx

Harrison Memorial Hospital- HMH is a 61-bed hospital serving Harrison and surrounding counties. Harrison Memorial is a locally owned and controlled, not-for-profit facility. There are currently 20 physicians on the active medical staff and more than 50 consulting physicians. The facility has recently expanded to include a new emergency department, state-of-the-art labor and delivery suites, newborn nursery and new space dedicated to specialty clinics.

Source: harrisonmemhosp.com/about.html

Marcum And Wallace Memorial Hospital- MWMH is a licensed critical access hospital located in Irving, KY. This modern facility serves as a regional referral center for a wide geographic region, including Estill, Lee, Powell, Clark, Jackson, Madison, Owsley and Wolfe counties. MWMH is sponsored by Catholic Health Partners (CHP), one of the largest not-for-profit health systems in the nation.

Source: marcumandwallace.org/about_marcum.asp

Nicholas County Hospital- Nicolas County Hospital is a 16 bed critical access hospital serving Nicholas and surrounding counties. Numerous outpatient diagnostic services are offered along with a Rural Health Clinic. In addition to in/out patient services specialty service clinics are offered in urology, podiatry and two cardiology clinics. Nicholas County Hospital is operated by Johnson Mathers Health Care (JMHC), which is a private, not-for-profit organization.

Source: johnsonmathers.org/hospital.htm

Baptist Health Richmond- Baptist Health Richmond is a 105-bed (acute care), not-for profit, privately owned and operated healthcare facility. Baptist Health Richmond is located in the foothills of Appalachia, in Central Kentucky in the community of Richmond. Baptist Health Richmond's immediate service area is Madison, Estill, Garrard and Jackson counties. The Baptist Health Richmond Medical Staff consists of approximately 70 physicians and medical specialists.

Source: pattieaclay.org/cms/About+Us/2.html





Ridge Behavioral Health System- Located in Lexington, KY, The Ridge is a 110-bed hospital, providing psychiatric and chemical dependency services to children, adolescents and adults on an inpatient and outpatient basis. Care is provided according to an established code of ethical conduct and strict adherence to patient rights.

Source: ridgebhs.com

Saint Joseph Berea- Saint Joseph Berea is a 25-bed critical access hospital serving the residents of Madison, Jackson, Rockcastle, Estill and Garrard counties. The hospital includes a fully staffed No Wait Emergency Department, Berea Family Medicine, Breast Center, Berea Specialty Clinic, Diabetes and Nutrition Center, Cardiovascular Services, Senior Renewal Center, Sleep Wellness Center, Surgical Services, and Wound Care Center. Saint Joseph Berea is part of KentuckyOne Health.

Source: sjhlex.org/Berea

Saint Joseph East- Saint Joseph East, a community hospital with 217 beds, is located in the rapidly growing southeastern part of Lexington, Kentucky. At Saint Joseph East, maternal and childcare, cardiovascular services, ambulatory surgery and 24-hour emergency care are supported through traditional inpatient and outpatient programs. Additional specialty services include the Heart Institute, Breast Center, Sleep Wellness Center and the Center for Weight Loss Surgery. Saint Joseph East is part of KentuckyOne Health.

Source: sjhlex.org/east

Saint Joseph Hospital- Saint Joseph Hospital is Lexington's first hospital. Founded in 1877, it has grown into a 433-bed medical center, with a full range of services, including the national award-winning Heart Institute and leading edge da Vinci robotic surgery. Saint Joseph Hospital is part of KentuckyOne Health.

Source: sjhlex.org/hospital

Shriners Hospital for Children- Shriners Hospitals for Children® — Lexington, is a 50-bed pediatric orthopedic hospital. The family-centered approach to care is designed to support the whole family during the acute and reconstructive phases of a child's injury. Located in Lexington, Ky., the hospital treats children from all over the country and around the world, and has unique relationships with some of the top hospitals and universities in the world.

Source: shrinershospitalsforchildren.org/en/Hospitals/Locations/Lexington/Mission.aspx

The James B Haggin Memorial Hospital- The Hospital, located in Harrodsburg, KY, has 21 acute care\swing\observation beds, 34 long-term care beds, and 4 critical care beds. The facility is 50,000 square feet and serves over 25,000 patients annually. The James B. Haggin Memorial Hospital, the 7th largest employer, is an integral part of Mercer County.

Source: hagginhosp.org/about.html





UK HealthCare Good Samaritan Hospital- UK Good Samaritan Hospital is a 302- bed acute-care facility. With more than 600 clinical and ancillary staff and a medical staff of more than 600 physicians, UK Good Samaritan is able to offer a broad range of health care services to meet the needs of the residents of central and eastern Kentucky.

Source: http://ukhealthcare.uky.edu/Default.aspx?id=2743#.T_RAZ4EpnMA

University of Kentucky Hospital- Opened in 1962, the University of Kentucky Albert B. Chandler Hospital, a 569-bed acute care hospital, is part of the UK HealthCare patient care enterprise. UK Chandler Hospital has Central and Eastern Kentucky's only Level I trauma center, and handles the most severe traumas. It has the only Level III neonatal intensive care unit in the area to treat the sickest infants. The hospital also offers 100 intensive care beds, a post-anesthesia care unit, 17 operating rooms, 14-bed labor and delivery, and 26 mother-baby rooms.

Source: ukhealthcare.uky.edu/ChandlerPavH/





E. Community Health Care Resources

Other Health Care Facilities and Providers

Ambulatory Surgery Centers:

Baptist Physicians Surgery Center- Lexington, KY Commonwealth Eye Surgery Center- Lexington, KY Commonwealth Urology- Lexington, KY Dermatology Associates of Kentucky- Lexington, KY Kentucky Surgery Center- Lexington, KY Lexington Clinic- Lexington, KY Lexington Surgery Center- Lexington, KY Shriners Hospital for Children- Lexington, KY

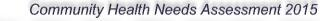
Health Departments and Local Health Centers:

Anderson County Health Department Bourbon County Health Department Boyle County Health Department Clark County Health Department Estill County Health Department Franklin County Health Department Lexington-Fayette County Health Department Garrard County Health Department Jessamine County Health Department Lincoln County Health Department Madison County Health Department Mercer County Health Department Powell County Health Department Wedco District Health Department Local Health Centers in:

- Harrison County
- Nicholas County
- Scott County

Woodford County Health Department







E. Community Health Care Resources (continued)

Other Health Care Facilities and Providers

Home Health Agencies Almost Family-Lexington, KY Counties Served: Anderson, Bourbon, Boyle, Clark, Fayette, Franklin, Garrard, Harrison, Jessamine, Madison, Mercer, Scott, Woodford Amedisys Home Health- Danville, KY Counties Served: Boyle Amedisys Home Health- Georgetown, KY Counties Served: Anderson, Boone, Bourbon, Boyle, Bullitt, Campbell, Clark, Estill, Fayette, Franklin, Garrard, Harrison, Jessamine, Kenton, Lincoln, Madison, Mercer, Nicholas, Oldham, Owen, Pendleton, Powell, Scott, Shelby, Spencer, Woodford Amedisys Home Health-Lexington, KY **Counties Served:** Fayette Amedisys Home Health- Mt. Sterling, KY Counties Served: Bath, Clark, Fayette, Jessamine, Menifee, Montgomery, Scott, Woodford Amedisys Home Health- Paris, KY Counties Served: Bourbon Cardinal Hill Home Health-Lexington, KY Counties Served: Fayette, Franklin, Jessamine, Madison, Woodford Caretenders of Central Kentucky- Danville, KY Counties Served: Boyle, Garrard, Mercer Caretenders of Central Kentucky- Frankfort, KY Counties Served: Anderson, Franklin, Harrison, Scott, Woodford Caretenders of Central Kentucky- Richmond, KY Counties Served: Clark, Madison Caretenders Visiting Services of Central Kentucky-Lexington, KY Counties Served: Anderson, Bourbon, Boyle, Clark, Fayette, Franklin, Garrard, Harrison, Jessamine, Madison, Mercer, Scott, Woodford Baptist Health Lexington Home Health Agency-Lexington, KY Counties Served: Anderson, Bourbon, Boyle, Clark, Fayette, Franklin, Garrard, Harrison, Jessamine, Madison, Mercer, Scott, Woodford Cumberland Valley District Home Health Agency- McKee, KY Counties Served: Carter, Garrard, Todd *Clark County Home Health Agency-* Winchester, KY Counties Served: Clark





E. Community Health Care Resources (continued)

Other Health Care Facilities and Providers

Extra Care Private Duty Nursing-Lexington, KY Counties Served: Anderson, Bell, Boone, Bourbon, Breathitt, Campbell, Carroll, Clay, Fayette, Franklin, Gallatin, Grant, Harlan, Harrison, Jessamine, Kenton, Knott, Leslie, Letcher, Magoffin, Morgan, Nicholas, Owen, Perry, Scott, Wolfe, Woodford Family Choice Home Care- Richmond, KY Counties Served: Madison Franklin County Home Health Agency- Frankfort, KY **Counties Served:** Franklin Gentiva Health Services- Danville, KY Counties Served: Boyle, Mercer Gentiva Home Health Services- Lexington, KY Counties Served: Bourbon, Clark, Estill, Fayette, Franklin, Harrison, Jessamine, Madison, Nicholas, Powell, Scott, Woodford Gentiva Health Services- Stanford, KY Counties Served: Garrard, Lincoln Heritage Hospice, Inc. - Danville, KY Counties Served: Boyle, Garrard, Lincoln, Mercer Home Instead/Victory Senior Care- Frankfort, KY Counties Served: Franklin Home Instead Senior Care-Lexington, KY Counties Served: Bourbon, Clark, Fayette, Garrard, Harrison, Jessamine, Madison, Montgomery Hospice Care Plus, Inc.- Berea, KY Counties Served: Estill, Jackson, Lee, Madison, Owsley, Rockcastle Hospice Care Plus, Inc. - Compassionate Care Center- Richmond, KY Counties Served: Madison Hospice East, Inc.- Winchester, KY Counties Served: Clark, Powell Hospice of the Bluegrass- Cynthiana, KY Counties Served: Harrison Hospice of the Bluegrass- Frankfort, KY Counties Served: Franklin Hospice of the Bluegrass-Lexington, KY Counties Served: Anderson, Bell, Boone, Bourbon, Breathitt, Campbell, Carroll, Clay, Fayette, Floyd, Franklin, Gallatin, Grant, Harlan, Harrison, Jessamine, Kenton, Knott, Knox, Laurel, Leslie, Letcher,

Magoffin, Morgan, Nicholas, Owen, Perry, Pike, Scott, Whitley, Wolfe, Woodford





E. Community Health Care Resources (continued)

Hospice and Palliative Care of the Ohio Valley- Owensboro, KY Counties Served: Harrison, Kenton, Mercer, Owsley, Pulaski Innovative Senior Care Home Health-Lexington, KY Counties Served: Bourbon, Fayette, Franklin, Jessamine, Scott Lifeline Home Health Care-Lexington, KY Counties Served: Fayette Lifeline Home Health Care- Nicholasville, KY Counties Served: Anderson, Jessamine, Woodford Lifeline Home Health Care- Somerset KY Counties Served: Allen, Anderson, Butler, Caldwell, Casey, Christian, Clinton, Crittenden, Cumberland, Daviess, Edmonson, Fayette, Fulton, Green, Hardin, Hart, Jessamine, Lincoln, Livingston, Logan, Lyon, McCreary, Pulaski, Russell, Simpson, Taylor, Todd, Trigg, Warren, Wayne, Woodford Lifeline Home Health Care- Stanford, KY Counties Served: Lincoln McDowell Home Health Agency- Danville, KY Counties Served: Anderson, Boyle, Casey, Garrard, Lincoln, Marion, Mercer Mepco Home Health-Berea, KY Counties Served: Madison Mepco Home Health-Irvine, KY Counties Served: Estill, Madison Mepco Home Health- Richmond, KY Counties Served: Estill, Madison, Powell Nurses Registry and Home Health- Georgetown, KY Counties Served: Anderson, Estill, Franklin, Owen, Woodford Nurses Registry and Home Health-Lancaster, KY Counties Served: Boyle, Garrard, Jessamine, Mercer Nurses Registry and Home Health-Lexington, KY Counties Served: Anderson, Bourbon, Boyle, Clark, Estill, Fayette, Franklin, Garrard, Harrison, Jessamine, Madison, Mercer, Nicholas, Owen, Scott, Woodford Nurses Registry and Home Health-Paris, KY Counties Served: Bourbon, Harrison, Nicholas Nurses Registry and Home Health- Winchester, KY Counties Served: Clark Saint Joseph ANC- Lexington, KY Counties Served: Anderson, Bourbon, Boyle, Clark, Estill, Fayette, Franklin, Garrard, Harrison, Jessamine, Lincoln, Madison, Mercer, Powell, Scott, Woodford





E. Community Health Care Resources (continued)

Other Health Care Facilities and Providers

Senior Helpers of the Bluegrass- Lexington, KY Counties Served: Anderson, Bourbon, Clark, Fayette, Franklin, Jessamine, Madison, Scott, Shelby, Woodford

Wedco District Health Department Home Health Agency- Cynthiana, KY **Counties Served:** Bourbon, Harrison, Nicholas, Scott

Wedco District Health Department Home Health Agency- Paris, KY **Counties Served:** Bourbon

Alcohol/Drug/Substance Abuse Assistance

Agency Name:	Alcoholics Anonymous			
Address:	1093 S. Broadway, Lexington,	Ку 40504		
Contact Person		E-mail:		
Phone:	(859) 467-8019	Website:	<u>www.area26.net</u> (Click on District Meetings on the right, then lick on Meeting on the left and choose the city we wish.	
Purpose:	Provides support groups for those recovering from alcohol and/or drug dependency. Open to any alcohol dependent person. Call or visit the website for meetings' schedule and locations			

Agency Name:	Al-Ateen			
Address:	845 Lane Allen Rd., Lexington, Ky 40504			
Contact Person	E-mail:			
Phone:	(859) 277-1877	Website:	www.lexingtonafg.com	
Purpose:	Provides a support group for concerned persons who have friends, relatives, or spouses who are affected by alcohol abuse. Call for meeting dates and times. Eligible to anyone associated with a person affected by alcohol.			

Agency Name:	Bluegrass Regional Prevention Center			
Address:	1351 Newtown Pike, Lexingtor	1, Ky 40511		
Contact Person	E-mail:			
Phone:	(859) 225-3296	Website:	www.bluegrass.org	
Purpose:	Provides an early intervention program to address the issues of alcohol, tobacco and other drugs. Free referral service to teens that are considered high risk for alcohol and substance abuse. Serving 17 Counties across Kentucky.			





E. Community Health Care Resources (continued)

Alcohol/Drug/Substance Abuse Assistance (continued)

Agency Name:	Bluegrass Regional Prevention Center			
Address:	401 Gibson Lane, Richmond, K	<y 40475<="" th=""><th></th></y>		
Contact Person	E-mail:			
Phone:	(859) 624-3622 Website:			
Purpose:	Provides an early intervention program to address the issues of alcohol, tobacco and other drugs. Free referral service to teens that are considered high risk for alcohol and substance abuse. Serving 17 Counties across Kentucky			

Agency Name:	Celebrate Recovery			
Address:	15 Redwing Drive, Winchester KY 40391			
Contact Person	Dickie Everman E-mail: dickie@calvarychristian.net			
Phone:	(859) 948-9291	Website:	www.calvarychristian.net	
Purpose:	A Christ-centered recovery program working to provide fellowship and celebrate God's healing power in our lives.			

Agency Name:	Chrysalis House			
Address:	251E. Maxwell Street, Lexington, Ky 40508			
Contact Person	Web: <u>www.chrysalishouse.org</u>			
Phone:	(859) 231-6396/225-9912	Phone:	1800-713-0954	
Purpose:	Provides treatment facility for adult women for recovery			

Agency Name:	Clark County Agency for Substance Abuse Policy			
Address:	24 W. Lexington, Ave. Suite 2:	18, Winchest	er, Ky 40391	
Contact Person	Janna Smith	E-mail:	jannasmith@clarkcountyasap.org	
Phone:	(859) 744-1599	Website:	www.clarkcountyasap.org	
Purpose:	and needs to develop strategi work to secure new resources opportunities while providing treatment services to the com	of the commu es that best u to sustain ex critical substa munity. Con	nity they identify gaps in services itilize existing resources. They also isting initiatives and create new ance abuse prevention and	





E. Community Health Care Resources (continued)

Alcohol/Drug/Substance Abuse Assistance (continued)

Agency Name:	Cooper/Clayton Smoking Cessation			
Address:	Clark County Health Department 400 Professional Ave.			
Contact Person	Website: www.clarkcountyhealthdept.org			
Phone:	(859) 744-4482 Website: www.stopsmoking4ever.org			
Purpose:	This highly successful program helps people stop their smoking addiction with education, skill training and social support. Classes are free. Please call for information about our 12 one-hour weekly sessions.			

Agency Name:	Division of Substance Abuse			
Address:	100 Fair Oaks Lane 4E-D, Frankfort, Ky 40621			
Contact Person	E-mail:			
Phone:	(502) 564-2880 Website:			
Purpose:	Provides Assistance for Alcohol/Drug Abuse			

Agency Name:	Hillcrest Hall		
Address:	2479 Grassy Rd., Mt. Sterling, Ky 40353		
Contact Person		E-mail:	
Phone:	(859) 498-6574	Website:	
Purpose:	Inpatient Substance Abuse, referred by court order, boys 13-18 yrs. old		

Agency Name:	Hope Center		
Address:	36o W. Loudon Ave., Lexington, Ky 40508		
Contact Person		E-mail:	
Phone:	(859) 252-7881	Website:	www.hopectr.org
Purpose:	Coordinates and provides life sustaining/life building services to the homeless and at risk. Services include recovery program, food, health clinic, shelter, counseling, Hispanic services, education, employment counseling and referral, detoxification, and mental health services. Eligible to all homeless persons.		

Agency Name:	Liberty Place Recovery Center for Women, LLC			
Address:	218 Lake Street, Richmond, Ky 40475			
Contact Person	Jeri S. Allison E-mail: jeriallison@bellsouth.net			
Phone:	(859) 625-0104 Fax: (859) 625-1088			
Purpose:	Long term Residential Treatment program for people older than 18 yrs of age			

Agency Name:	Parent Assistance Program		
Address:	Hotline		
Contact Person		E-mail:	
Phone:	(800) 955-6422	Website:	
Purpose:	Offers confidential services that provides professional short term counseling and assessment in the areas of substance abuse/alcoholism, marital or family dysfunction, grief and loss, and stress and anxiety		





E. Community Health Care Resources (continued)

Alcohol/Drug/Substance Abuse Assistance (continued)

Agency Name:	Phoenix House Apartments			
Address:	50 N. Main St., Winchester, Ky 40391			
Contact Person	E-mail:			
Phone:	(859) 745-6516 Website:			
Purpose:	Addiction help, Therapeutic Rehabilitation and Case Management Programs for Adults with Severe and Persistent Mental Illness			

Agency Name:	PRIDE Program		
Address:	869 Sparta Court, Lexington, I	Ку 40504	
Contact Person		E-mail:	
Phone:	(859) 425-1210	Website:	www.blugrass.org/a-fayette.php
Purpose:	To provide outpatient services for pregnant women with substance abuse problems.		

Agency Name:	Ridge Behavioral Health System		
Address:	3050 Rio Dosa Dr., Lexington, Ky 40509		
Contact Person	E-mail:		
Phone:	1800-753-4673	Website:	www.ridgebhs.com/indexnew.html
Purpose:	Inpatient /Outpatient mental health, chemical dependency, eating disorders, adolescent crisis intervention and substance abuse, treatment for children with severe emotional or behavioral problems. No dementia or Alzheimer's patients.		

Agency Name:	Samaritan Center for Behavioral Health		
Address:	310 S. Limestone St., Lexington, Ky 40508		
Contact Person	E-mail:		
Phone:	1800-776-2673	Website:	www.samaritanhospital.com
Purpose:	Inpatient mental health. SBHL is committed to provide safe, compassionate, quality care to individuals who experience behavioral/emotional problems as well as drug/alcohol related issues. (For children and adolescents only). Don't treat dementia.		

Agency Name:	United Way of the Bluegrass		
Address:			
Contact Person		E-mail:	
Phone:	211	Website:	
Purpose:	Help finding assistance with Food, Shelter, Support for Children, families and seniors, Health Access, Volunteer opportunities, or when you just don't know who to call		





E. Community Health Care Resources (continued)

Alcohol/Drug/Substance Abuse Assistance (continued)

Agency Name:	Vocational Rehabilitation Services			
Address:	15 Lexington Ave., Winchester, Ky 40391			
Contact Person	E-mail:			
Phone:	(859) 737-7134/246-2185 Website: 1888-640 7908			
Purpose:	placement, and rehabilitation	ounseling, as: treatment. S	with physical and/or mental sessment, employment training and ervices are available to anyone who ess, or birth defect. Open Tuesday	

Agency Name:	The Way to Recovery		
Address:	120 W. Broadway Winchester, KY 40391		
Contact Person	John Pichler	E-mail:	Jpichler1@gmail.com
Phone:	(859) 355-5517	Website:	
Purpose:	Christian-based abuse recovery program.		

Child Care Assistance

Agency Name:	Department of Community E	Department of Community Base Services		
Address:	1113 Pioneer Dr., Winchester,	1113 Pioneer Dr., Winchester, Ky 40391		
Contact Person	Fax:			
Phone:	(859) 737-7018	Website:		
Purpose:	Helps low-income families and students with child-care assistance. To receive assistance you must be in school or working. Services are based on family size and income.			

Agency Name:	Foothills Community Action Agency (Main Office)		
Address:	309 Spangler Dr., Richmond, Ky 40475		
Contact Person	Vicki Jozefowicz	Fax:	(859) 624-2046
Phone:	(606) 723-4492	Website:	www.foothillscap.org
Purpose:	Program, Community Service Assistance, Family Preservation	Block Grant, on/Family Re very Meals, S	unification, Food Pantry, Head enior Citizens centers, Supportive





E. Community Health Care Resources (continued)

Child Care Assistance (continued)

Agency Name:	Foothills Community Action Agency/Outreach Office		
Address:	32 Meadows St., Winchester, Ky 40391 (Generation Center Location)		
Contact Person	Respite Program-Senior Center		
Phone:	(859) 744-3235	Website:	www.foothillscap.org
Purpose:	Community Service Block Gra Family Preservation/Family Re Care, Home Delivery Meals, So	nt, Compassi eunification, I enior Citizens	n, Community Nutrition Program, on Capital, Energy Assistance, Food Pantry, Head Start, Home s centers, Supportive Housing , Winter Care, Youth Programs

Agency Name:	United Way of the Bluegrass		
Address:			
Contact Person		E-mail:	
Phone:	211	Website:	
Purpose:	Help finding assistance with Food, Shelter, Support for Children, families and seniors, Health Access, Volunteer opportunities, or when you just don't know who to call		

Churches

Agency Name:	Clark County Association of C	Clark County Association of Churches		
Address:	282 Runnymede Rd., Winches	282 Runnymede Rd., Winchester, Ky 40391		
Contact Person		E-mail:		
Phone:	(859) 744-0019	Website:		
Purpose:	Services include Operation Happiness, ministry to transients, Good Friday community worship service, weekly Tuesday morning devotions at the Generations Center, etc.			

Agency Name:	Eastside Baptist Church		
Address:	148 E Broadway, Winchester, Ky 40391		
Contact Person	Pastor Joe Price	E-mail:	
Phone:	(859) 737-4444	Website:	
Purpose:			





E. Community Health Care Resources (continued)

Churches (continued)

Agency Name:	First Baptist Church		
Address:	32 E. Lexington Ave., Winches	ster, Ky 40392	L
Contact Person	Dr. John Owen	E-mail:	fbcwinchesterky@hotmail.com
Phone:	(859) 744-2884	Website:	www.fbcwinchesterky.org
Purpose:			

Agency Name:	St. Vincent de Paul Society, St. Joseph's Church		
Address:	254 S. Main St., Winchester, Ky 40391		
Contact Person		E-mail:	
Phone:	(859) 744-4917	Website:	
Purpose:			

Agency Name:	Trinity United Methodist Church Thrift Store		
Address:	306 N. Main St., Winchester, Ky 40391		
Contact Person	E-mail:		
Phone:	(859) 744-6383	Website:	
Purpose:	Thrift Store and Pantry. Next door from the church. Please call for information.		

Clothing Assistance

Agency Name:	Central-Conkwright Family Resource Center FRYSC				
Address:	360 Mt. Sterling Rd., Winchester, Ky 40391				
Contact Person	Eva Miller	E-mail:	eva.miller@clark.kyschools.us		
Phone:	(859) 744-1369 Fax: 859-745-3927				
Purpose:	To provide clothing to persons in the community free of charge. Referral and appointment required. Referrals from schools, community organizations or agencies. Please call 744-1369 to make referrals.				

Agency Name:	Clark County Community Service Center			
Address:	30 Taylor Ave., Winchester, K	30 Taylor Ave., Winchester, Ky 40391		
Contact Person	Assistant Office Personnel	E-mail:	clarkcommunity@bellsouth.net	
Phone:	(859) 744-5034	Fax:	(859) 737-1910	
Purpose:	To provide families with emer household items. Also operat information and referrals to co when funds exist. Also provid happiness (phone lines open 1	es a used clo ommunity re es Christmas	thing thrift store. Provides sources and some utility assistance Help through the Operation	





E. Community Health Care Resources (continued)

Clothing Assistance (continued)

Agency Name:	Eastside Baptist Church	1		
Address:	148 E. Broadway St., Wir	148 E. Broadway St., Winchester, Ky 40391		
Contact Person	Pastor Joe Price	E-mail:		
Phone:	(859) 737-4444	Website:		
Purpose:				

Agency Name:	Goodwill Industries of Kentucky			
Address:	1509 By-Pass Rd., Winchest	1509 By-Pass Rd., Winchester, Ky 40391		
Contact Person		E-mail:		
Phone:	(859) 737-5922	Website:		
Purpose:				

Agency Name:	Pilot View Family Resource Center			
Address:	7501 Ironworks Rd., Winchester, Ky 40391			
Contact Person	Martina Hensley E-mail: Martina.hensley@clark.kyschools.us			
Phone:	(859) 842-5231 Website:			
Purpose:	Helps reduce barriers which interfere with students learning with students learning by providing students and family services such as school supplies, clothing, food, and parenting classes. Serves children and families enrolled.			

Agency Name:	Salvation Army		
Address:	30 Taylor Ave., Winchester, Ky 40391		
Contact Person	Scott E-mail:		
Phone:	(859) 745-4566	Website:	
Purpose:	Provides emergency financial aid, used furniture, clothing and food. Services include emergency situations, food and medications. <i>Chemical dependency and detox needs met in Lexington only</i> .		

Agency Name:	Trapp Family Resource Center			
Address:	11400 Irvine Rd., Winchester, Ky 40391			
Contact Person	Martina Hensley E-mail: <u>Martina.hensley@clark.kyschools.us</u>			
Phone:	(859) 744-0027	Website:		
Purpose:	Helps reduce barriers which interfere with students learning with students			
	learning by providing students and family services such as school supplies, clothing, food, and parenting classes. Serves children and families enrolled.			





E. Community Health Care Resources (continued)

Clothing Assistance (continued)

Agency Name:	Trinity United Methodist Church Thrift Store		
Address:	306 N. Main St., Winchester, Ky 40391		
Contact Person	E-mail:		
Phone:	(859) 744-6383 Website:		
Purpose:	Thrift Store and Pantry. Next door from the church. Please call for information.		

Counseling

Agency Name:	Bluegrass Rape Crisis Center		
Address:	P.O.Box 1603, Lexington, Ky 40588		
Contact Person	Angela Gibbs E-mail: Angela.Gibbs@bluegrassrapecrisis.org		
Phone:	(859) 744-3002 (Winch.) Fax: (859) 253-0282		
Purpose:	24 hours confidential Crisis Line: 1800-656-4673		

Agency Name:	Clark County Attorney's Office Division of Victims Advocacy			
Address:	17 Cleveland Ave., Winchester, Ky 40391			
Contact Person	E-mail: <u>scalvert@clarkcoatty.com</u>			
Phone:	(859) 737-7006 Website:			
Purpose:	and assault. Services include a filing criminal charges, crisis ir shelter and other emergency s	assistance in itervention s services, assis	nale victims of domestic violence obtaining protective orders and ervices, assistance with emergency stance in obtaining medical care for sault, etc. Services are available to	

Agency Name:	Clark County Comprehensive Care			
Address:	26 N. Highland St., Winchester, Ky 40391 (moving soon to Professional Ave.)			
Contact Person	E-mail:			
Phone:	(859) 744-2562 Website: <u>www.bluegrass.org</u>			
Purpose:	parenting skills training, and re	, substance a eferral for in-	se services. Services include buse assessment and counseling, patient treatment and residential sed of mental health and substance	





E. Community Health Care Resources (continued)

Counseling (continued)

Agency Name:	Clark County Homeless Coalition				
Address:	P.O. Box 4692, Winche	P.O. Box 4692, Winchester, Ky 40391			
Contact Person	Karen Cinnamond E-mail: clarkcountyhomelesscoalition@gmail.com				
Phone:	(859) 744-8733	Website: www.clarkcountyhomelesscoalition.org			
Purpose:	Build and Support a shelter for Clark County that will provide life renewal programming, job training, counseling, educational opportunities, mentoring, and financial planning and counseling.				

Agency Name:	G A P Grandparents as Parents			
Address:	501 South Keeneland Dr., Richmond, Ky 40475			
Contact Person	Amy Robertson E-mail: Amy.robertson@headstart1.org			
Phone:	(859) 623-7233 Website:			
Purpose:	resources, practical answers an education and discussion on to	nd discussion opics relevant milar situatio	Frandchildren. Info on available s on common parenting questions, t o relative caregivers, speakers, a ons, computer training, referrals s.	

Agency Name:	Hope Center			
Address:	36o W. Loudon Ave., Lexington, Ky 40508			
Contact Person	E-mail:			
Phone:	(859) 252-7881 Website: www.hopectr.org			
Purpose:	Recovery Program, Mental He Employment Program, Transit	alth Program ional Housin	men and women, Detention Center n, Social Services, Health Clinic, g Program, Hispanic Program, VA ace Apartments, Mobile Outreach	

Agency Name:	Hospice East		
Address:	407 Shoppers Dr., Winchester,	Ку 40391	
Contact Person		E-mail:	
Phone:	(859) 744-9866	Website:	www.hospicecp.org
Purpose:	(859) 744-9866Website:www.hospicecp.orgNurses coordinate pain and symptom control, personal care and housekeeping services, teaching the family to care for the loved one, short-term private duty nurse during periods of crisis. Provides all necessary drugs, medical supplies, oxygen and medical equipment, short-term inpatient care when pain becomes too difficult to manage at home. Social workers assist with emotional issues and end of life planning when desired, Chaplains provide spiritual support to both the patient and family, when desired, volunteers provide additional friendship and support. Provide bereavement care and counseling to family and friends. Regardless of location of care, home, nursing home and/or hospital.		





E. Community Health Care Resources (continued)

Counseling (continued)

Agency Name:	Parent Assistance Program		
Address:	Hotline		
Contact Person		E-mail:	
Phone:	(800) 955-6422	Website:	
Purpose:	Offers confidential services that provides professional short term counseling and assessment in the areas of substance abuse/alcoholism, marital or family dysfunction, grief and loss, and stress and anxiety		

Disabilities

Agency Name:	ARC of the Bluegrass			
Address:	898 Georgetown St., Lexington, Ky 40511			
Contact Person	Barbara Ellerbrook Fax: (606)231-9695			
Phone:	(606) 233-1483 Website:			
Purpose:	Provides housing, apartment and group home, supported apartments, independent living, case management and programs for persons with development disabilities.			

Agency Name:	Clark County Association for Handicapped Citizens				
Address:	150 Maryland Ave., Winchester, Ky 40391				
Contact Person		E-mail:			
Phone:	(859) 744-3183	(859) 744-3183 Website:			
Purpose:	targeting persons with disabil management, development o rehabilitation, job placement	Addresses problems related to socialization, job skills and job placement targeting persons with disabilities. Services offered include assessment, case management, development of individual service plan, work and adult rehabilitation, job placement and training, transportation, referrals and follow- up. Services are available to adults with disabilities 18 years			

Agency Name:	Clark County Head Start			
Address:	32 Meadow St., Winchester, Ky 40391			
Contact Person	Corina Patrick	Corina Patrick E-mail:		
Phone:	(859) 744-2653 Website:			
Purpose:	To provide low-income pre-school children or pre-school children with disabilities with a comprehensive program to meet their emotional, social, health, nutritional, and psychological needs, and to strengthen the family unit. Includes center-based components and home visits.			





E. Community Health Care Resources (continued)

Disabilities (continued)

Agency Name:	Clark County Preschool			
Address:	19 Wainscott Ave., Winchester, Ky 40391			
Contact Person	E-mail:			
Phone:	(859) 744-1722 Fax: (859)744-1724			
Purpose:	To provide pre-school for 3-4 years old children with in need of speech therapy,			
	occupational therapy or physic	occupational therapy or physical therapy		

Agency Name:	Commission for Children with Special Health			
Address:	333 Waller Ave., Ste. 300, Lexington, Ky 40504			
Contact Person	E-mail:			
Phone:	(859) 252-3170 Phone: 1800-817-3874			
Purpose:	Provides outpatient medical services for diagnosis and treatment of the physically disabled from birth to age 21. Eligible to anyone o to 21 years of age in the Bluegrass area. A child must be referred by a concerned citizen.			

Agency Name:	First Steps		
Address:	343 Waller Ave. Suite 201, Lexington, Ky 40504		
Contact Person	Phone: 1800-454-2764		
Phone:	(859) 271-9448 Fax: (859) 272-6893		
Purpose:	Early Intervention for children with slow or delayed development		

Agency Name:	Kentucky Department for the Blind			
Address:	153 Patchen Dr., Ste 17, Lexing	153 Patchen Dr., Ste 17, Lexington, Ky 40517		
Contact Person	E-mail:			
Phone:	(859) 246-2111	Website:		
Purpose:	Provides individuals who have visual disabilities with opportunities that will enable them to become more independent and productive in the workplace, community, school, and home.			

Agency Name:	Kentucky School for the Deaf			
Address:	303 S. Second St., Dany	303 S. Second St., Danville, Ky 40423		
Contact Person		E-mail:		
Phone:	(859) 239-7017	Website:		
Purpose:				





E. Community Health Care Resources (continued)

Disabilities (continued)

Agency Name:	Learning Resource Center			
Address:	100 Vaught Rd., Winchester, Ky 40391			
Contact Person	Sherri Grizzle E-mail:			
Phone:	(859) 744-2762 Website: <u>www.clarkschools.net/preschool</u>			
Purpose:	Provides answer for Special Education questions (Annex of the Board of education)			

Agency Name:	Vocational Rehabilitation Services			
Address:	15 Lexington Ave., Winchest	15 Lexington Ave., Winchester, Ky 40391		
Contact Person		E-mail:		
Phone:	(859) 737-7134 Website: 1888-640 7908			
Purpose:	disabilities. Services include of placement, and rehabilitation	Provides multi-service programs for those with physical and/or mental disabilities. Services include counseling, assessment, employment training and placement, and rehabilitation treatment. Services are available to anyone who has a condition resulting from accident, illness, or birth defect.		

Education and School Services (Adults/Children)

Agency Name:	Big Brother/Big Sister of Winchester			
Address:	325 North Estill Ave., Richmond, Ky 40475			
Contact Person	Candace French E-mail: <u>cfrench@bbs.org</u>			
Phone:	(859) 624-2318 ex 541 Website: <u>www.bbbwinchester.org</u>			
Purpose:	Mentoring program for kids 6-13. The Richmond office serves Madison, Clark, Bourbon and Montgomery counties.			

Agency Name:	Bluegrass Community Tech	Bluegrass Community Technical College			
Address:	2020 Rolling Hills Lane, Winchester, Ky 40391				
Contact Person	Bruce Manley	y E-mail: <u>Bruce.manley@kctcs.edu</u>			
Phone:	(859) 737-3098	Website:	www.bluegrass.kctcs.edu		
Purpose:	(859) 737-3098Website:www.bluegrass.kctcs.eduBluegrass Community and Technical College (BCTC) is one of the fastest- growing two-year community and technical colleges in the state. Our mission, as a member of the Kentucky Community and Technical College System, is to provide excellence in teaching and learning. Though comprehensive and responsive programs and services, the college sustains a strong partnership with our communities to improve economic vitality and quality of life in the region. BCTC offers daytime, evening and weekend classes at six convenient campus locations as well as online course. We have several academic and technical programs that fit your needs, including two-year associate degrees, certificates and diplomas in dozen of sought-after careers. Whatever BCTC program you choose, you'll benefit from caring, experienced professors, helpful staff, and excellent facilities.				





E. Community Health Care Resources (continued)

Agency Name:	Bush/Shearer Family Resource Center			
Address:	Bush: 250 N. Main St. Shea	Bush: 250 N. Main St. Shearer: 244 East Broadway		
Contact Person	Susan Birch E-mail: <u>Susan.Birch@clark.kyschools.us</u>			
Phone:	(859) 745-3905 / 745-2497 Fax: (859) 745-0109 / 745-3933			
Purpose:	Helps reduce barriers which interfere with students learning by providing student and family services such as school supplies, clothing, food, and parenting classes. Serves children and families enrolled.			

Agency Name:	Central-Conkwright Family Resource Center FRYSC				
Address:	360 Mt. Sterling Rd., Winchester, Ky 40391				
Contact Person	Eva Miller	Eva Miller E-mail: <u>eva.miller@clark.kyschools.us</u>			
Phone:	(859) 744-1369	859) 744-1369 Fax: 859-745-3927			
Purpose:	promote: Early learning and so achievement and well-being; FRYSC coordinate: preschool training; family literacy service	uccessful trar and graduatio child care; af es; health ser ; substance a	on and transition into adult life. ter-school child day care; families in vices and referrals; career buse education and counseling;		

Agency Name:	Clark County Children's Council			
Address:	Located at all the elementary schools after school			
Contact Person	Amy Penn E-mail:			
Phone:	(859) 745-1905 Website:			
Purpose:	To provide creative, recreational, and educational opportunities for school-age children of working parents			

Agency Name:	Clark County Community Education Program			
Address:	24 W. Lexington Ave., Suite 22	24 W. Lexington Ave., Suite 220, Winchester, Ky 40391		
Contact Person	Cora L. Heffner	Cora L. Heffner E-mail: <u>cora.heffner@clark.kyschools.us</u>		
Phone:	(859) 745-3946	Website:	www2.clarkschools.net	
Purpose:	education through service lear students in public schools, sch	To provide lifelong learning opportunities for adults and assist with Pre K-12 education through service learning projects, recruitment of volunteers to help students in public schools, school and community partnerships. Various enrichment and job skills available for youth and adults.		





E. Community Health Care Resources (continued)

Agency Name:	Clark County Extension Service			
Address:	1400 Fortune Dr., Winchester,	1400 Fortune Dr., Winchester, Ky 40391		
Contact Person	Sandy Kennedy	Sandy Kennedy E-mail: scrawfor@uky.edu		
Phone:	(859) 744-4682 Fax: (859) 744-4698			
Purpose:	To provide homemakers education and activities, farm-related education and guidance, self-esteem and nutrition programs, as well as 4-H clubs. Expanded Food and Nutrition Education Program to provide families with information on health food preparation, meals and budgeting classes.			

Agency Name:	Clark County Head Start			
Address:	32 Meadow St., Winchester, K	y 40391		
Contact Person	Corina Patrick	Corina Patrick E-mail:		
Phone:	(859) 744-2653 Website:			
Purpose:	To provide low-income pre-school children or pre-school children with disabilities with a comprehensive program to meet their emotional, social, health, nutritional, and psychological needs, and to strengthen the family unit. Includes center-based components and home visits.			

Agency Name:	Clark County Homeless Coalition				
Address:	P.O. Box 4692, Winchest	P.O. Box 4692, Winchester, Ky 40391			
Contact Person		E-mail:	clarkcountyhomelesscoalition@gmail.com		
Phone:	(859)	Website:			
Purpose:	Build and Support a shelter for Clark County that will provide life renewal programming, job training, counseling, educational opportunities, mentoring, an financial planning and counseling.				

Agency Name:	Clark County Literacy Council/Adult Education Center			
Address:	52 N. Maple Street, Winchest	52 N. Maple Street, Winchester, Ky 40391		
Contact Person	Kaye Wiseman	E-mail:	Fwiseman_cae@roadrunner.com	
Phone:	(859) 744-1975	Website:	www.winchesteradulteducation.org	
Purpose:	Earn your GED, Learn to Read, Improve your Reading Skills, Complete the Kentucky Employability Certificate Program, Learn English as a second language, Prepare for the Compass Test, Refresh your academic skills in order to enter a Post Secondary Program.			





E. Community Health Care Resources (continued)

Agency Name:	Clark County Public Library		
Address:	370 S. Burns Ave., Winchester, Ky 40391		
Contact Person	Jeff Gurnee	E-mail:	Jeff.clarkbooks@gmail.com
Phone:	(859) 744-5661	Website:	www.clarkpublib.org
Purpose:			

Agency Name:	Clark Middle Youth Service Center			
Address:	1 Educational Plaza, Winchester, Ky 40391			
Contact Person	Rick Mitchell E-mail:			
Phone:	(859) 744-5008 Website:			
Purpose:	To reduce the barriers which interfere with students' learning by providing student and family services			

Agency Name:	Eastern Kentucky University		
Address:	521 Lancaster Avenue, Richmond, Ky 40475		
Contact Person		E-mail:	
Phone:	(859) 622-2106/622-2001	Website:	www.eku.edu
Purpose:	Collage Education		

Agency Name:	English Language Learner Program/Homeless Education Program				
Address:	Fannie Bush Elementary, 2	Fannie Bush Elementary, 250 North Main St., Winchester, Ky 40391			
Contact Person	Ruth Gatewood E-mail: Ruthann.Gatewood@clark.kyschools				
Phone:	(859) 808-0085	Website:			
Purpose:	To provide Family Basic Supports, Community referrals, Educational English Classes, Bilingual Consultation & Communication Between Families and Schools.				

Agency Name:	Foothills Community Action Agency (Main Office)		
Address:	309 Spangler Dr., Richmond, Ky 40475		
Contact Person	Vicki Jozefowicz	Fax:	(859) 624-2046
Phone:	(606) 723-4492	Website:	www.foothillscap.org
Purpose:	Adult Day Care, Affordable Rental Program, Child Care, Community Nutrition Program, Community Service Block Grant, Compassion Capital, Energy Assistance, Family Preservation/Family Reunification, Food Pantry, Head Start, Home Care, Home Delivery Meals, Senior Citizens centers, Supportive Housing Programs, Transportation, Weatherization, Winter Care, Youth Programs		





E. Community Health Care Resources (continued)

Agency Name:	Foothills Community Action Agency/Outreach Office		
Address:	32 Meadows St., Winchester, Ky 40391 (Generation Center Location)		
Contact Person			Respite Program-Senior Center
Phone:	(859) 744-3235	Website:	www.foothillscap.org
Purpose:	Adult Day Care, Affordable Rental Program, Child Care , Community Nutrition Program, Community Service Block Grant, Compassion Capital, Energy Assistance, Family Preservation/Family Reunification, Food Pantry, Head Start, Home Care, Home Delivery Meals, Senior Citizens centers, Supportive Housing Programs, Transportation, Weatherization, Winter Care, Youth Programs		

Agency Name:	Foothills Community Action Agency (Richmond Location)		
Address:	311 Spangler Dr., Richmond, Ky 40475		
Contact Person		E-mail:	
Phone:	(859) 624-4116	Fax:	(859) 624-2049
Purpose:	Free Couple/individual Financial Coaching and Financial Peace with Financial		
	Partners		

Agency Name:	George Rogers Clark Youth Service Center		
Address:	620 Boone Ave., Winchester, Ky 40391		
Contact Person	John Lennon	E-mail:	John.lennon@clark.kyschools.us
Phone:	(859) 744-6111 ex 1189	Website:	
Purpose:	To help remove obstacles in the way of student education.		

Agency Name:	Hannah McClure Family Resource Center		
Address:	30 Beckner St., Winchester, Ky 40391		
Contact Person	Michelle Mitchell	E-mail:	
Phone:	(859) 744-6922	Fax:	(859) 745-2147
Purpose:	To reduce barriers which interfere with students' learning by providing student and family services		

Agency Name:	Migrant Education Program		
Address:	330 Mt. Sterling Rd., Winchester, Ky 40391		
Contact Person	Heather Rhorer	E-mail:	Heather.Rhorer@clark.kyschool.us
Phone:	(859) 808-0122	Phone:	(859) 745-3900
Purpose:	To provide resources for students of migrant families and out-of-school youth such as clothing, school supplies, referrals to other agencies (Health Department, ESL Classes, Adult Ed, Food Banks, etc), provide in school and summer tutoring programs, and to advocate for students' rights. Clothing bank visits require a referral from a school or community organization or agency. Please call 745-3900 to make a referral		





E. Community Health Care Resources (continued)

Education and School Services (Adults/Children) (continued)

Agency Name:	National College of Business and Technology			
Address:	139 S. Killarney Lane, Richmond, Ky 40475			
Contact Person	E-mail:			
Phone:	(859) 623-8956 Website: <u>www.ncbt.edu</u>			
Purpose:	College Education (call for different locations, including Lexington)			

Agency Name:	Parks and Recreation Department			
Address:	15 Wheeler Ave., Winchester, Ky 40391			
Contact Person	Jeff Lewis	E-mail:	winchesterpandr@gmail.com	
Phone:	(859) 744-9554 Website:			
Purpose:	Recreational opportunities, fitness classes, line dance class, sports programs.			

Agency Name:	Pilot View Family Resource Center			
Address:	7501 Ironworks Rd., Winchester, Ky 40391			
Contact Person	Martina Hensley E-mail: Martina.hensley@clark.kyschools.us			
Phone:	(859) 842-5231 Website:			
Purpose:	Helps reduce barriers which interfere with students learning with students learning by providing students and family services such as school supplies, clothing, food, and parenting classes. Serves children and families enrolled.			

Employment

Agency Name:	Access Richmond		
Address:	403 Gibson Lane, Richmond, k	<y 40475<="" td=""><td></td></y>	
Contact Person	Eddie Felly	E-mail:	
Phone:	(859) 624-3624 ext 629	Website:	
Purpose:			

Agency Name:	Clark County Homeless Coalition				
Address:	P.O. Box 4692, Winchest	P.O. Box 4692, Winchester, Ky 40391			
Contact Person	Karen Cinnamond E-mail: clarkcountyhomelesscoalition@gmail.com				
Phone:	(859) 744-8733	Website:	www.clarkcountyhomelesscoalition.org		
Purpose:	Build and Support a shelter for Clark County that will provide life renewal programming, job training, counseling, educational opportunities, mentoring, an financial planning and counseling.				





E. Community Health Care Resources (continued)

Employment (continued)


Agency Name:	Department for Employment Services and Training			
Address:	15 W. Lexington, Ave., Winchester, Ky 40391			
Contact Person	Diane Travis	Diane Travis E-mail: Diane.travis@ky.gov		
Phone:	(859) 737-7793	Fax:	(859) 737-7310	
Purpose:	claimants to return to school f are Vocational Rehabilitation a individuals for unemployment to assist employees in matters	o administer for additional and Bluegras , to determir s of unemplo nent and to a	the TRADE program which assist training. Co-located in our office s ADD. Purpose is to register he qualifications to receive benefits, yment compensation, to assist ssist employers in finding qualified	

Agency Name:	Foothills Community Action Agency (Main Office)			
Address:	309 Spangler Dr., Richmond, Ky 40475			
Contact Person	Vicki Jozefowicz	Vicki Jozefowicz Fax: (859) 624-2046		
Phone:	(606) 723-4492	Website:	www.foothillscap.org	
Purpose:	Program, Community Service Assistance, Family Preservation	Block Grant, on/Family Reu very Meals, Se	unification, Food Pantry, Head enior Citizens centers, Supportive	

Agency Name:	Foothills Community Action Agency/Outreach Office			
Address:	32 Meadows St., Winchester, Ky 40391 (Generation Center Location)			
Contact Person	Respite Program-Senior Center			
Phone:	(859) 744-3235	Website:	www.foothillscap.org	
Purpose:	Program, Community Service Assistance, Family Preservatic Start, Home Care, Home Deliv	Adult Day Care, Affordable Rental Program, Child Care , Community Nutrition Program, Community Service Block Grant, Compassion Capital, Energy Assistance, Family Preservation/Family Reunification, Food Pantry, Head Start, Home Care, Home Delivery Meals, Senior Citizens centers, Supportive Housing Programs, Transportation, Weatherization, Winter Care, Youth		

Agency Name:	Migrant Farmworkers Employment partnership		
Address:			
Contact Person	Esperanza Rivera	E-mail:	Esperanza.rivera@uky.edu
Phone:	(859) 559-7631	Website:	
Purpose:	Develop and implement an innovative continuum-of-services system for the identification, assessment, and job placement of migrant and seasonal farmworkers and their family members with disabilities		







E. Community Health Care Resources (continued)

Employment (continued)

Agency Name:	Regional Kentucky Works Program			
Address:	1111 Pioneer Dr., Winchester, Ky 40391			
Contact Person	Gina Dicks E-mail: Gina.dicks@BigSandy.org			
Phone:	(859) 737-7730 ex 2500	(859) 737-7730 ex 2500 Fax: (859) 737-7030		
Purpose:	Work with the K-TAP recipients to help them achieve self-sufficiency through			
-	Education, Jon Training, Job P	lacement or	Community Service	

Agency Name:	United Women			
Address:	309 Spangler Drive, Richmond	309 Spangler Drive, Richmond, Ky 40475		
Contact Person	Sandra Powell	E-mail:		
Phone:	(859) 624-2046	Website:		
Purpose:	Is composed of women from Central America whose goal is to learn skills that can help them become economically independent, receiving training in sewing skills, crochet and jewelry, the program also focuses on housing assistance and self-development. Participants also take English Classes.			

Agency Name:	Vocational Rehabilitation Services			
Address:	15 Lexington Ave., Winchester, Ky 40391			
Contact Person	E-mail:			
Phone:	(859) 737-7134 Website: 1888-640 7908			
Purpose:	disabilities. Services include co placement, and rehabilitation	Provides multi-service programs for those with physical and/or mental disabilities. Services include counseling, assessment, employment training and placement, and rehabilitation treatment. Services are available to anyone who has a condition resulting from accident, illness, or birth defect.		

Agency Name:	Winchester Sun		
Address:			
Contact Person	John Nelson	E-mail:	John.nelson24@gmail.com
Phone:	(859)	Website:	www.winchestersun.com
Purpose:	Find Kentucky Jobs		

Food Assistance

Agency Name:	Angel Food Ministries			
Address:	Grace Bible Church Main Street, Winchester, Ky 40391			
Contact Person	E-mail:			
Phone:	(859) 744-7537/749-2868 Website: www.angelfoodministries.com			
Purpose:	Food Boxes and Holiday packages at low cost. Monthly Menus. Can pick up menu and/or ordering at the Grace Bible Church located on Main Street across from the Post Office. Accepts cash and Food Stamps. Please call for information on ordering and pick-up dates.			





E. Community Health Care Resources (continued)

Food Assistance (continued)

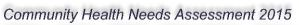
Agency Name:	Arc of Mercy – Our Daily Bread		
Address:	240 Winn Ave., Winchester, Ky 40391		
Contact Person	E-mail:		
Phone:	(859) 745-0700/745-0767	Website:	
Purpose:	Provides food to those in need. Operates "Our Daily Bread" food program. Meals are served daily Monday through Friday, Friday night and Sunday afternoon at the church. Delivers food to shut-ins.		

Agency Name:	Church of God Cathedral		
Address:	3313 Lexington Rd., Winchester, Ky 40391		
Contact Person		E-mail:	
Phone:	(859) 744-6939	Website:	
Purpose:			

Agency Name:	Clark County Community Service Center			
Address:	30 Taylor Ave., Winchester, Ky 40391			
Contact Person	Assistant Office Personnel	E-mail:	clarkcommunity@bellsouth.net	
Phone:	(859) 744-5034 Fax: (859) 737-1910			
Purpose:	To provide families with emerge household items. Also operate information and referrals to co when funds exist. Also provide Happiness Program (phone lin	es a used clot ommunity res es Christmas	hing thrift store. Provides cources and some utility assistance Help through the Operation	

Agency Name:	Community Action Partnership			
Address:	32 Meadow St., Winchester, Ky 40391			
Contact Person	E-mail:			
Phone:	(859) 744-3235 Website:			
Purpose:	Emergency Services, Energy Assistance, Food Assistance, Family Development, Weatherization & Home Rehab, Rental Housing Assistance, Money Management assistance, Employment assistance, Donations, Volunteers Opportunities			







E. Community Health Care Resources (continued)

Food Assistance (continued)

Agency Name:	Department of Community Based Services		
Address:	1113 Pioneer Dr., Winchester, Ky 40391		
Contact Person	Family Support/Food Stamps	E-mail:	
Phone:	(859) 737-7730	Website:	
Purpose:	(859) 737-7730Website:The Department for Community Based Services (DCBS) is responsible for child and adult protection, foster care and adoption, and services to enhance family self sufficiency. Services included foster care, juvenile services, adoptions and abuse and neglect 		

Agency Name:	First Baptist Church		
Address:	32 E. Lexington Ave., Winches	ster , Ky 4039:	1
Contact Person	Dr. John Owen	E-mail:	fbcwinchesterky@hotmail.com
Phone:	(859) 744-2884	Website:	www.fbcwinchesterky.org
Purpose:			

Agency Name:	Foothills Community Action Agency/Outreach Office			
Address:	32 Meadows St., Winchester, Ky 40391 (Generation Center Location)			
Contact Person		Respite Program-Senior Center		
Phone:	(859) 744-3235	Website:	www.foothillscap.org	
Purpose:	Program, Community Service Assistance, Family Preservation	Block Grant, on/Family Rei very Meals, S	unification, Food Pantry, Head enior Citizens centers, Supportive	

Agency Name:	Foothills Community Action Agency (Main Office)		
Address:	309 Spangler Dr., Richmond, Ky 40475		
Contact Person	Vicki Jozefowicz	Fax:	(859) 624-2046
Phone:	(606) 723-4492	Website:	www.foothillscap.org
Purpose:	Program, Community Service Assistance, Family Preservation	Block Grant, on/Family Rei very Meals, S	unification, Food Pantry, Head enior Citizens centers, Supportive







E. Community Health Care Resources (continued)

Food Assistance (continued)

Agency Name:	Pilot View Family Resource Center			
Address:	7501 Ironworks Rd., Winchester, Ky 40391			
Contact Person	Martina Hensley E-mail: Martina.hensley@clark.kyschools.us			
Phone:	(859) 842-5231 Website:			
Purpose:	Helps reduce barriers which interfere with students learning with students learning by providing students and family services such as school supplies, clothing, food, and parenting classes. Serves children and families enrolled.			

Agency Name:	Trapp Family Resource Center			
Address:	11400 Irvine Rd., Winchester	11400 Irvine Rd., Winchester, Ky 40391		
Contact Person	Martina Hensley E-mail: <u>Martina.hensley@clark.kyschools.us</u>			
Phone:	(859) 744-0027	Website:		
Purpose:	Helps reduce barriers which interfere with students learning with students learning by providing students and family services such as school supplies, clothing, food, and parenting classes. Serves children and families enrolled.			

Agency Name:	Trinity United Methodist Church Thrift Store		
Address:	306 N. Main St., Winchester, Ky 40391		
Contact Person	E-mail:		
Phone:	(859) 744-6383	Website:	
Purpose:	Thrift Store and Pantry. Next door from the church. Please call for information.		

Health Services

Agency Name:	American Cancer Society		
Address:	160 Moore Dr. Suite 201, Lexington, Ky 40503		
Contact Person	E-mail: 1800-227-2345 24 Hrs. 7 days a week		
Phone:	(859) 276-3223	Website:	www.cancer.com
Purpose:	Services include hospital equipment for the home, transportation services, medical information on cancer, visitation programs, surgical bandages and miscellaneous gift items. Service is given only on request or as approved by the patient's physician.		

Agency Name:	American Heart Association		
Address:	210 Malabu Dr., Lexington, Ky 40503		
Contact Person	Jennifer Ebert	E-mail:	
Phone:	(859) 278-1632	Website:	
Purpose:	Fund Raising Office		





E. Community Health Care Resources (continued)

Agency Name:	Baptist Express Care		
Address:	1859 Bypass Road		
Contact Person	Camilla Hutchinson	E-mail:	
Phone:	(859) 355-1882	Website:	www.baptistexpresscare.com
Purpose:	Designed to provide convenient and affordable basic healthcare. No		
-	appointment is necessary. Most insurance plans accepted.		

Agency Name:	Berea Health Ministry Clinic		
Address:	132 Mini Mall Dr. (Boone Square Mall), Berea, Ky 40403		
Contact Person		E-mail:	
Phone:	(859) 986-1274	Website:	
Purpose:	Accept all medical cards, non-insured patients pay \$15.00 co-pay plus labs and/or other fees		

Agency Name:	Berea Whitehouse Clinic		
Address:	104 Legacy Dr., Berea, Ky 40403		
Contact Person		E-mail:	
Phone:	(859) 986-2719	Website:	
Purpose:	Charges according to family income		

Agency Name:	Bluegrass Farmworker Health Center		
Address:	1306 Versailles Rd., Lexington, Ky		
Contact Person	Ruth Brown E-mail:		
Phone:	1877-527-2583/859-259- 2635	Fax:	(859) 254-7854
Purpose:	Bilingual Services (Spanish/English), Adults and Children, Charges according to family income, Pharmacy Assistance, Screening and Treatment for Hypertension and Diabetes, Free HIV test, Immunizations and School Physicals.		

Agency Name:	Clark County Health Department			
Address:	400 Professional Ave., Winchester, Ky 40391			
Contact Person		E-mail:		
Phone:	(859) 744-4482	Website:	www.clarkhealthdept.org	
Purpose:	include family planning, medie	cal screening program, par meet progra		





E. Community Health Care Resources (continued)


Agency Name:	Clark Immediate Care		
Address:			
Contact Person		E-mail:	
Phone:	(859) 745-1160	Website:	
Purpose:	Emergency Medical Care		

Agency Name:	Clark County Home Health		
Address:	273 Shoppers Dr., Winchester, Ky 40391		
Contact Person	Gerri Gentry	E-mail:	Regene.Collier@ky.gov
Phone:	(859) 744-1488	Website:	www.clarkhomehealth.com
Purpose:	To provide skilled nursing care, personal care, physical therapy, occupational therapy, speech therapy, EPSDT services and homemaker services to homebound patients under physician care.		

Agency Name:	Clark Regional Medical Center			
Address:	1107 W. Lexington Ave., Winchester, Ky 40391			
Contact Person		E-mail:		
Phone:	(859) 745-3500	Website:	www.Clarkregional.org	
Purpose:	Provides quality health care services by professionals and caring staff, which meets the medical needs of patients in an effective and cost efficient manner. Services provided include: emergency medical services, lifeline emergency response system, support group, social services and discharge planning, traditional care unit and swing beds. Services are provided to anyone in need of health care or services.			

Agency Name:	Department of Community Based Services		
Address:	1113 Pioneer Dr., Winchester, Ky 40391		
Contact Person	Medicaid Office	E-mail:	
Phone:	(859) 737-7730	Website:	
Purpose:	and adult protection, foster ca self sufficiency. Services includ abuse and neglect Investigations. The Division of local staff for the Food Stamp TAP) Program, and Medicaid Programs. Protection and Per	The Department for Community Based Services (DCBS) is responsible for child and adult protection, foster care and adoption, and services to enhance family self sufficiency. Services included foster care, juvenile services, adoptions and abuse and neglect Investigations. The Division of Family Support provides technical support to local staff for the Food Stamp Program, Kentucky Temporary Assistance (K-	







E. Community Health Care Resources (continued)

Agency Name:	Fountain Circle Health and Rehabilitation				
Address:	200 Glenway Rd., Winchester,	200 Glenway Rd., Winchester, Ky 40391			
Contact Person	Dennise McNatt	Dennise McNatt E-mail:			
Phone:	(859) 744-1800	(859) 744-1800 Website:			
Purpose:	the patients who come for sho	Nursing Home, provides a full range of medical services to treat residents and the patients who come for short term, episodic medical or rehabilitation care. (Alzheimer's Care Unit, long term care, nutrition services, outpatient services			

	HANDS Program			
Address:	400 Professional Ave., Winchester, Ky 40391			
Contact Person	Shawna Thomerson E-mail: ShawnaD.thomerson@ky.gov			
Phone:	(859) 744-4482	Website:		
Purpose:	To assist first-time parents with critical development points during their child's first years of life through home visitation. HANDS believes all families deserve to be healthy, happy and safe. Bilingual Services available.			

Agency Name:	Hospice East			
Address:	407 Shoppers Dr., Winchester,	407 Shoppers Dr., Winchester, Ky 40391		
Contact Person		E-mail:		
Phone:	(859) 744-9866	Website:		
Purpose:	services, teaching the family to nurse during periods of crisis. oxygen and medical equipmer too difficult to manage at hom and end of life planning when both the patient and family, w	o care for the Provides all r nt, short-term ne. Social wo desired, Chap hen desired, le bereaveme	ent care and counseling to family	

Agency Name:	Lexington Community College Dental Hygiene Program			
Address:	470 Cooper Drive, Lexington, I	470 Cooper Drive, Lexington, Ky 40506		
Contact Person	E-mail:			
Phone:	(859) 246-6857 Website:			
Purpose:	To provide graduates who care for the oral health needs of the public. Fees from \$10-\$65 depending on services and what year dental student provides the services.			





E. Community Health Care Resources (continued)

Agency Name:	Lexington-Fayette County Health Department			
Address:	650 Newtown Pike, Lexington, Ky 40508			
Contact Person	E-mail:			
Phone:	(859) 252-2371	Website:	www.lexingtonhealthdepartment.org	
Purpose:	Primary Care Medical Clinic, Triage, Dental Clinic, WIC. Bilingual Services available.			

Agency Name:	Lions Club			
Address:	P.O. Box 405, Winchester, Ky 40391			
Contact Person	E-mail:			
Phone:	(859) Website:			
Purpose:	Provides glasses for the needy and underprivileged and financial assistance with hearing aids. Applications can be obtained from school counselors and from the Clark County Health Department.			

Agency Name:	New Beginnings of Winchester (formerly AA Pregnancy Care Ct.)						
Address:	139 Jefferson St., Winchester, Ky 40391						
Contact Person	Billy Jo Graham E-mail: thestaff@newbeginningsofwinchester.com						
Phone:	(859) 744-5688	(859) 744-5688 Website:					
Purpose:	Provides assistance to expectant women, mothers and families. Free pregnancy						
	tests, help with diapers, baby clothes, parenting classes, etc.						

Agency Name:	Planned Parenthood of the Bluegrass			
Address:	508 W. Second St., Lexington, Ky 40508			
Contact Person	E-mail:			
Phone:	(859) 252-0448 Website: www.ppky.org			
Purpose:	Pregnancy test, Emergency Pill and Prenatal Care, call for more information or visit our web page.			

Agency Name:	Prescription Assistance			
Address:				
Contact Person		E-mail:		
Phone:	(859) 744-4482 (Clark)	Website:		
Purpose:	Please call your Local Health Department for a list of Participants			
-	Pharmaceutical Companies			





E. Community Health Care Resources (continued)

Agency Name:	Rapha Ministries			
Address:	137 N. Main St., Winchester, Ky 40391			
Contact Person	Stacy Baker E-mail: raphaministries@bellsouth.net			
Phone:	(859) 737-4022 Website:			
Purpose:	Medical Services. Always call to check schedule of services, due to daily			
	changes			

Agency Name:	Razkalla Butros, MD.		
Address:	1145 W. Lexington Ave., Suite A, Winchester, Ky 40391		
Contact Person	E-mail:		
Phone:	(859) 744-0301	Fax:	(859) 744-0608
Purpose:	Internal Medicine (Family Practice) and Nephrology. Takes all the medical		
	cards. For patient with no insurance, \$85.00 cash first visit and \$60.00 after.		

Agency Name:	Shriner's Hospital for O	Shriner's Hospital for Children		
Address:	1900 Richmond Rd., Lex	1900 Richmond Rd., Lexington, Ky 40502		
Contact Person		E-mail:		
Phone:	(859) 266-2101	Website:		
Purpose:				

Agency Name:	Transportation LKLP		
Address:	To find out your local broker, call Dept. of Transportation 1888-941-7433		
Contact Person	E-mail:		
Phone:	1800-245-2826 (Clark)	Website:	
Purpose:	Offers transportation to Medicaid covered services for Medicaid Members for non-emergency/non ambulance, emergency ambulance and non-emergency ambulance/stretcher. Does not cover rides to pick up medicines at the pharmacy.		

Agency Name:	United Way of the Bluegrass		
Address:			
Contact Person		E-mail:	
Phone:	211	Website:	
Purpose:	Help finding assistance with Food, Shelter, Support for Children, families and seniors, Health Access, Volunteer opportunities, or when you just don't know who to call		

Agency Name:	Whitehouse Clinic		
Address:	401 Highland Park, Richmond, Ky		
Contact Person		E-mail:	
Phone:	(859) 626-7700	Website:	
Purpose:	Charges according to family income		





E. Community Health Care Resources (continued)

Health Services (continued)

Agency Name:	WIC Program			
Address:	400 Professional Ave., Winchester, Ky 40391			
Contact Person	Cara O'Neill E-mail: Caraj.oneill@ky.gov			
Phone:	(859) 744-4482 Website: www.clarkhealthdept.org			
Purpose:	Provides nutritional education and healthy food to women who are pregnant, who are breastfeeding their babies, or have given birth in the last 6 months, Infants newborn to 12 months and Children age 1 to 5 years.			

Agency Name:	Winchester Taxi		
Address:	625 N. Maple St., Winchester, Ky 40391		
Contact Person		E-mail:	
Phone:	(859) 745-3000	Website:	
Purpose:	Taxi Services		

Mental Health Services

Agency Name:	Bluegrass IMPACT		
Address:	1351 Newtown Pike, Lexington, Ky 40508		
Contact Person	Phone: 1800-928-1000		
Phone:	(859) 254-3106	Website:	
Purpose:	To assist individuals and families in the enhancement of their emotional, mental and physical well being by providing mental health, mental retardation/development disabilities and substance abuse services. Call for information and locations.		

Agency Name:	Clark County Comprehensive Care			
Address:	325 Professional Avenue, Winchester, Ky 40391			
Contact Person	E-mail:			
Phone:	(859) 744-2562 Website: <u>www.bluegrass.org</u>			
Purpose:	parenting skills training, and re	, substance a eferral for in-	se services. Services include buse assessment and counseling, patient treatment and residential eed of mental health and substance	





E. Community Health Care Resources (continued)

Mental Health Services (continued)

Agency Name:	KY SEED				
Address:	325 Professional Ave. Winches	325 Professional Ave. Winchester, Ky 40391			
Contact Person	Michelle D. Sames	Michelle D. Sames E-mail: <u>mdsames@bluegrass.org</u>			
Phone:	(859) 744-2562	Hotline:	1800-928-8000		
Purpose:	(859) 744-2562Hotline:1800-928-8000KY SEED is a federal initiative in Kentucky to improve mental health services for the birth to 5 years old population. Young children showing signs of severe emotional disabilities can receive services through the Bluegrass IMPACT program. Regions in the state are gradually being added. Bluegrass East was recently added which includes Clark County. Children and families in need of these services can apply to the KY IMPACT program through Bluegrass East. Young children who do not meet IMPACT criteria, but are still in need of mental health services, can request an in-take through Comprehensive Care. It's not a separate listing, but staff is becoming trained to recognize and meet the mental health needs of this young population.				

Agency Name:	Phoenix House Apartments		
Address:	50 N. Main St., Winchester, Ky 40391		
Contact Person	E-mail:		
Phone:	(859) 745-6516	Website:	
Purpose:	Addiction help, Therapeutic Rehabilitation and Case Management Programs for Adults with Severe and Persistent Mental Illness		

Agency Name:	Pioneer House			
Address:	325 Professional Ave., Winchester, Ky 40391			
Contact Person	Jeff Bliffen E-mail:			
Phone:	(859) 737-9108	Website:		
Purpose:	and physical well being by pro services, and to serve those we communities to ensure that se	viding menta ho have limite ervice gaps ar	ncement of their emotional, mental, Il health and mental retardation ed options, and to plan with re addressed. Services are available m chronic mental health problems.	

Agency Name:	Ridge Behavioral Health System			
Address:	3050 Rio Dosa Dr., Lexington,	3050 Rio Dosa Dr., Lexington, Ky 40509		
Contact Person		E-mail:		
Phone:	1800-753-4673	Website:	www.ridgebhs.com/indexnew.html	
Purpose:	Inpatient /Outpatient mental health, chemical dependency, eating disorders, adolescent crisis intervention and substance abuse, treatment for children with severe emotional or behavioral problems. No dementia or Alzheimer's patients.			





E. Community Health Care Resources (continued)

Mental Health Services (continued)

Agency Name:	Samaritan Center for Behavioral Health		
Address:	310 S. Limestone St., Lexington, Ky 40508		
Contact Person	E-mail:		
Phone:	1800-776-2673	Website:	www.samaritanhospital.com
Purpose:	Inpatient mental health. SBHL is committed to provide safe, compassionate, quality care to individuals who experience behavioral/emotional problems as well as drug/alcohol related issues. (For children and adolescents only). Don't treat dementia.		

Housing/Housing Assistance/Utilities etc.

Agency Name:	American Red Cross			
Address:	2410 W. Lexington Ave., Winc	2410 W. Lexington Ave., Winchester, Ky 40391		
Contact Person	Phone: 1800-450-5018			
Phone:	(859) 744-5586 Website: <u>www.redcrosslexky.org</u>			
Purpose:	family help), international service	Provides disaster services, armed forces emergency services (messaging & family help), international services (psycho-social support to refugees and their sponsors as well as international aid), health and safety education (first aid,		

Agency Name:	Beverly White Towers		
Address:	4 N. Maple St., Winchester, Ky 40391		
Contact Person		E-mail:	
Phone:	(859) 744-0521	Website:	
Purpose:			

Agency Name:	Brown Proctor Apartments		
Address:	108 S. Main St., Winchester, Ky 40391		
Contact Person		E-mail:	
Phone:	(859) 744-0323	Website:	
Purpose:			





E. Community Health Care Resources (continued)

Housing/Housing Assistance/Utilities etc. (continued)

Agency Name:	Community Action Partnership			
Address:	32 Meadow St., Winchester, K	32 Meadow St., Winchester, Ky 40391		
Contact Person	E-mail:			
Phone:	(859) 744-3235 Website:			
Purpose:	Emergency Services, Energy Assistance, Food Assistance, Family Development, Weatherization & Home Rehab, Rental Housing Assistance, Money Management assistance, Employment assistance, Donations, Volunteers Opportunities			

Agency Name:	Clark County Community Service Center			
Address:	30 Taylor Ave., Winchester, Ky	30 Taylor Ave., Winchester, Ky 40391		
Contact Person	Assistant Office Personnel	E-mail:	clarkcommunity@bellsouth.net	
Phone:	(859) 744-5034	Fax:	(859) 737-1910	
Purpose:	To provide families with emer- household items. Also operat- information and referrals to co- when funds exist. Also provide happiness (phone lines open 1	es a used clot ommunity res es Christmas	hing thrift store. Provides sources and some utility assistance Help through the Operation	

Agency Name:	Clark County Homeless Coalition					
Address:	P.O. Box 4692, Winchester, Ky 40391					
Contact Person	Karen Cinnamond E-mail: clarkcountyhomelesscoalition@gmail.com					
Phone:	(859)	359) Website: www.clarkcountyhomelesscoalition.org				
Purpose:	Build and Support a shelter for Clark County that will provide life renewal programming, job training, counseling, educational opportunities, mentoring, an financial planning and counseling.					

Agency Name:	Community Housing		
Address:	20 Court St., Winchester, Ky 40391		
Contact Person		E-mail:	
Phone:	(859) 745-7969	Phone:	1800-219-9574
Purpose:	Housing Assistance		





E. Community Health Care Resources (continued)

Housing/Housing Assistance/Utilities etc. (continued)

Agency Name:	Foothills Community Action Agency/Outreach Office			
Address:	32 Meadows St., Winchester, Ky 40391 (Generation Center Location)			
Contact Person		Respite Program-Senior Center		
Phone:	(859) 744-3235	Website:	www.foothillscap.org	
Purpose:	Program, Community Service Assistance, Family Preservation	Block Grant, on/Family Reu very Meals, So	unification, Food Pantry, Head enior Citizens centers, Supportive	

Agency Name:	Fountain Circle Health and Rehabilitation			
Address:	200 Glenway Rd., Winchester, Ky 40391			
Contact Person	Dennise McNatt	Dennise McNatt E-mail:		
Phone:	(859) 744-1800 Website:			
Purpose:	Nursing Home, provides a full range of medical services to treat residents and the patients who come for short term, episodic medical or rehabilitation care. (Alzheimer's Care Unit, long term care, nutrition services, outpatient services and other services)			

Agency Name:	Foothills Community Action Agency (Main Office)			
Address:	309 Spangler Dr., Richmond, Ky 40475			
Contact Person	Vicki Jozefowicz	Vicki Jozefowicz Fax: (859) 624-2046		
Phone:	(606) 723-4492	Website:	www.foothillscap.org	
Purpose:	Program, Community Service Assistance, Family Preservation	Block Grant, on/Family Rev very Meals, S	unification, Food Pantry, Head enior Citizens centers, Supportive	

Agency Name:	Housing Authority of Winchester				
Address:	200 Canewood Dr., Winchester, Ky 40391				
Contact Person		E-mail:			
Phone:	(859) 744-2960	(859) 744-2960 Website: <u>www.kyhousingassn.com</u>			
Purpose:	housing, utility assistance and under a designated income lim	Provides low-rent housing to low-income families. Services include affordable housing, utility assistance and handicapped accessible housing. Anyone who is under a designated income limit and meets all other requirements stated in the Housing Authority Admissions and Occupational Policy is eligible.			





E. Community Health Care Resources (continued)

Housing/Housing Assistance/Utilities etc. (continued)

Agency Name:	Housing Authority of Winchester				
Address:	200 Canewood Dr., Wincheste	200 Canewood Dr., Winchester, Ky 40391			
Contact Person		E-mail:			
Phone:	(859) 744-2960	(859) 744-2960 Website: <u>www.kyhousingassn.com</u>			
Purpose:	housing, utility assistance and under a designated income lim	Provides low-rent housing to low-income families. Services include affordable housing, utility assistance and handicapped accessible housing. Anyone who is under a designated income limit and meets all other requirements stated in the Housing Authority Admissions and Occupational Policy is eligible.			

Agency Name:	Kentucky Housing Corporation		
Address:			
Contact Person		E-mail:	
Phone:	1800-633-8896	Website:	
Purpose:	Information about buying a home and Mortgages Assistance Program		

Agency Name:	Kentucky Housing Corporation Rental Assistant		
Address:			
Contact Person		E-mail:	
Phone:	1877-552-7368	Phone:	1877-552-7362
Purpose:	Rental Assistance Program		

Agency Name:	R.E.A.C.H., Inc.	
Address:		
Contact Person		E-mail:
Phone:	(606) 258-3535	Website:
Purpose:	Home Program for first time homeowners or those who have owned a home in the past 3 years	

Agency Name:	Transitional Living Program				
Address:	203 E. Fourth St., Lexington, Ky 40508				
Contact Person	E-mail:				
Phone:	(859) 252-2874	(859) 252-2874 Website:			
Purpose:	live at home from an environm	nent where al nclude housir vocation	roung adults ages 16-21 that cannot I their needs are cared for to one of ng, independent living skills, job eligible.		





E. Community Health Care Resources (continued)

Housing/Housing Assistance/Utilities etc. (continued)

Agency Name:	United States Department of Agriculture			
Address:	30 Taylor Ave., Winchester, Ky 40391			
Contact Person	E-mail:			
Phone:	(859) 745-2828 ext. 4 Website:			
Purpose:	Provides small, low interest loans for home repair. Call for eligibility guidelines.			

Agency Name:	United Way of the Bluegrass		
Address:			
Contact Person		E-mail:	
Phone:	211	Website:	
Purpose:	Help finding assistance with Food, Shelter, Support for Children, families and seniors, Health Access, Volunteer opportunities, Or when you just don't know who to call		

Agency Name:	Westwood Apartments		
Address:	900 Westwood Dr., Winches	ter, Ky 40391	
Contact Person		E-mail:	
Phone:	(859) 745-2808	Website:	
Purpose:			

Legal Assistance

Agency Name:	Appalachian Research and Defense Fund			
Address:	218 W. Main St., Richmond, Ky 40476			
Contact Person	E-mail:			
Phone:	(859) 624-1394 Website:			
Purpose:	Provides free legal help for low income people and groups, who cannot afford a private attorney. (Does not handle criminal court cases, parking tickets or traffic violations)			

Agency Name:	Bluegrass Domestic Violence Program		
Address:			
Contact Person		E-mail:	
Phone:	1800-544-2022	Website:	
Purpose:			





E. Community Health Care Resources (continued)

Legal Assistance (continued)

Agency Name:	Bluegrass Rape Crisis Center		
Address:	P.O.Box 1603, Lexington, ky 40588		
Contact Person	Angie Gibbs E-mail: Angela.gibbs@bluegrassrapecrisis.org		
Phone:	1800-656-4673	Fax:	(859) 253-0282
Purpose:			

Agency Name:	Clark County Attorney's Office				
Address:	17 Cleveland Ave., Winchester, Ky 40391				
Contact Person	Brian N. Thomas	Brian N. Thomas E-mail:			
Phone:	(859) 745-0220	(859) 745-0220 Website: <u>www.clarkcoaaty.com</u>			
Purpose:	branch. Services include prose legal advisor to the Fiscal cour Clark in all legal matters, colle checks, assisting in the prosec	Serves both the executive branch of county government and the judicial branch. Services include prosecution of all cases in District Court, serving as legal advisor to the Fiscal court and county offices, representing the county of Clark in all legal matters, collecting delinquent real estate taxes and cold checks, assisting in the prosecution of domestic violence cases, assisting in the collection of child support, and various other statutory duties. Eligible to			

Agency Name:	Clark County Child Support Services			
Address:	56 South Main St., Winchester, Ky 40391			
Contact Person	Mary Beth Hendricks E-Mail: <u>Mary.hendricks@ky.gov</u>			
Phone:	(859) 744-1124 Fax: (859) 745-5813			
Purpose:	Assisting with paternity and Child Support establishment and enforcement			
	thereof. Fee: maximum of \$25	annually dec	ducted from payments	

Agency Name:	Maxwell Street Legal Clinic			
Address:	315 Lexington Ave., Lexington, Ky 40508			
Contact Person	Marilyn Daniel or Cori Hash E-mail: <u>maxlegalaid@aol.com</u>			
Phone:	(859) 233-3840 Fax: (859) 233-3840			
Purpose:	To provide legal assistance to low-income clients in the area of immigration. Bilingual services available. 2 nd . Wednesday of each month from 4-7 p.m. Free Intake			





E. Community Health Care Resources (continued)

Senior Citizens Services

Agency Name:	Bluegrass Area Agency on Aging		
Address:	699 Perimeter Dr., Lexington, Ky 40517		
Contact Person		Phone:	1800-648-6056
Phone:	(859) 269-8021	e-mail	chadwick@bgadd.org
Purpose:			

Agency Name:	Clark County Senior Cit	Clark County Senior Citizen Center		
Address:	32 Meadow St., Winches	32 Meadow St., Winchester, Ky 40391		
Contact Person		E-mail:		
Phone:	(859) 744-3232	Website:		
Purpose:				

Agency Name:	Elder Care Locator		
Address:			
Contact Person		E-mail:	
Phone:	1800-677-1116	Website:	
Purpose:	Provides resources to find community assistance for seniors		

Agency Name:	Fountain Circle Health and Rehabilitation			
Address:	200 Glenway Rd., Winchester,	200 Glenway Rd., Winchester, Ky 40391		
Contact Person	Dennise McNatt	Dennise McNatt E-mail:		
Phone:	(859) 744-1800	Website:		
Purpose:	Nursing Home, provides a full range of medical services to treat residents and the patients who come for short term, episodic medical or rehabilitation care. (Alzheimer's Care Unit, long term care, nutrition services, outpatient services and other services).			

Agency Name:	Richmond Active Day Care Center		
Address:	928 Commercial Dr., Richmond, Ky 40475		
Contact Person		E-mail:	
Phone:	(859) 625-9977	Website:	
Purpose:			

Agency Name:	Social Security Administration			
Address:	1060 Gibson Bay Dr., Richmond, Ky 40475			
Address:	2260 Executive Dr, Lexington,	2260 Executive Dr, Lexington, Ky 40505		
Phone Richmond:	(859) 623-8987	Website:	www.ssa.gov	
Phone Lexington:	(859) 294-5633 1800-772-1213			
Purpose:	Provides monthly cash benefits under Social Security to disabled or retired workers or to survivors of deceased workers. Also provides monthly cash benefits under SSI and to needy elderly, blind or disabled. Eligibility varies, call for more information.			





E. Community Health Care Resources (continued)

Women's Crisis Services

Agency Name:	Bluegrass Domestic V	Bluegrass Domestic Violence Program		
Address:				
Contact Person		E-mail:		
Phone:	1800-544-2022	Website:		
Purpose:				

Agency Name:	Bluegrass Rape Crisis Cent	Bluegrass Rape Crisis Center		
Address:	P.O.Box 1603, Lexington, K	P.O.Box 1603, Lexington, Ky 40588		
Contact Person	Angie Gibbs	E-mail:	Angela.gibbs@bluegrassrapecrisis.org	
Phone:	1800-656-4673	Fax:	(859) 253-0282	
Purpose:				

Agency Name:	Nile Ministries, Inc. (The Nile)			
Address:	4175 Lexington Rd., Versailles, Ky 40383			
Contact Person	E-mail:			
Phone:	(859) 873-9277 Website: <u>www.nilebabies.org</u>			
Purpose:	Residence facility for expecting mothers in crisis. Focus on spiritual, personal and professional development.			

Agency Name:	Planned Parenthood of the Bluegrass		
Address:	508 W. Second St., Lexington, Ky 40508		
Contact Person		E-mail:	
Phone:	(859) 252-0448	Website:	
Purpose:			

Agency Name:	Spouse Abuse Crisis Line			
Address:	P.O.Box 8028, Lexington, Ky	P.O.Box 8o28, Lexington, Ky 4o533		
Contact Person	YMCA	YMCA Phone: (859) 255-9808		
Phone:	1800-544-2022 Website:			
Purpose:	and their dependent children.	Services incl advocacy, 2 Services are	4-hour crisis line, safe school for	

Agency Name:	Victim Advocacy Division (Clark County)		
Address:	17 Cleveland Ave., Winchester, Ky 40391		
Contact Person		E-mail:	
Phone:	(859) 745-0220	Website:	
Purpose:			





E. Community Health Care Resources (continued)

Dentists

Agency Name:	Anita Gray, DDS PA PSC		
Address:	1303 W. Lexington Ave., Winchester, KY 40391		
Phone:	(859) 745-4455		

Agency Name:	Bluegrass Dental Center	
Address:	182 Pedro Way, Winchester, KY 40391	
Phone:	(859) 745-0000 Website:	

Agency Name:	Dr. Billy Ballard	
Address:	198 Redwing Dr., Winchester, KY 40391	
Phone:	(859) 744-0320 Website:	

Agency Name:	Dr. Charles Hannan Jr.		
Address:	6 Hilltop Terrace, Winchester, KY 40391		
Phone:	(859) 744-2123	Website:	

Agency Name:	Joe Craig DMD	
Address:	182 Pedro Way, Winchester, KY 40391	
Phone:	(859) 745-0000 Website:	

Agency Name:	William Richard Catron, DMD	
Address:	140 Hubbard Rd., Winchester, KY 40391	
Phone:	(859) 744-0200 Website:	

Agency Name:	Rex McCrary DMD		
Address:	201 S. Main St., Winchester, KY 40391		
Phone:	(859) 744-2512		

Agency Name:	Tammy McCord DMD		
Address:	122 Professional Ave., Winchester, KY 40391		
Phone:	(859) 744-0238 Website:		

Agency Name:	James Edward Oaks DMD		
Address:	1300 W. Lexington Ave., Winchester, KY 40391		
Phone:	(859) 744-7590 Website:		

Agency Name:	Rankin Skinner DMD	
Address:	726 Boonesboro Plaza, Winchester, KY 40391	
Phone:	(859) 744-1010 Website:	





E. Community Health Care Resources (continued)

Dentists (continued)

Agency Name:	Todd J. Scobee, DMD		
Address:	1216 W. Lexington Ave., Winchester, KY 40391		
Phone:	(859) 744-4211	Website:	

Agency Name:	Ronald Snowden DMD	
Address:	244 W. Lexington Ave., Winchester, KY 40391	
Phone:	(859) 745-2381	Website:

Agency Name:	Alisa Tolle DMD		
Address:	244 W/ Lexington Ave., Winchester, KY 40391		
Phone:	(859) 745-4867	Website:	

Oral Surgery

Agency Name:	John Gray DMD PSC		
Address:	1303 W. Lexington Ave., Winchester, KY 40391		
Phone:	(859) 744-0677	Website:	

Orthodontists

Agency Name:	Wheatley & Baugher Orthodontist PSC		
Address:	100 Hubbard Rd., Winchester, KY 40391		
Phone:	(859) 745-1250 Website:		

Agency Name:	Larry Sharp DMD MSD		
Address:	132 Professional Ave., Winchester, KY 40391		
Phone:	(859) 744-2211	Website:	

Agency Name:	Eric M. Baugher DMD MS		
Address:	100 Hubbard Rd., Winchester, KY 40391		
Phone:	(859) 745-1250	Website:	





E. Community Health Care Resources (continued)

Pediatric Dentist

Agency Name:	Tim Crisp DMD	
Address:	11 Canary Ln., Winchester, KY 40391	
Phone:	(859) 744-7031	Website:

Agency Name:	Pediatric Dentistry of Winchester		
Address:	2560 Bypass Rd., Winchester, KY 40391		
Phone:	(859) 737-1000 Website:		
Purpose:	Monday – Friday 8:00a to 5:00	op Closed 12:0	pop to 1:00p for luch

Consulates/Consulados

Agency Name:	Consulado General de El Salvador e Chicago		
Address:	104 S. Michigan Ave., Chicago III. 60603		
Contact Person	E-mail:		
Phone:	(312) 332-1393	Fax:	(312) 332-4446
Purpose:	Jurisdicción: Dakota de Norte, Dakota del Sur, Kentucky, Illinois, Indiana, Iowa,		
	Michigan, Minnesota, Missour	i, Nebraska, (Ohio y Winsconsin.

Agency Name:	Consulado General de Guatemala en Washington, D.C.		
Address:	2220 R. Street, N.W., Washington, DC 20008		
Contact Person	E-mail:		
Phone:	(202) 745-4952	Fax:	(202) 745-1908
Purpose:	Jurisdicción: Delaware, Kentucky, Maryland, Tennessee, Virginia, Washington, West Virginia		

Agency Name:	Consulado General de México en Indianapolis			
Address:	39 W. Jackson Place Suite 103, Indianapolis, IN 46225			
Contact Person	E-mail: <u>Indianapolis@sre.gob.mex</u>			
Phone:	(317) 951-0005	Fax:	(317) 951-4176	
Purpose:	Atención al Público 9:00a – 02	:oop, Officina	a: 09:00a – 05:00p	

Agency Name:	Consulado General de Argentina en Atlanta, GA		
Address:	245 Peachtree Center Ave. Suite 2101, Atlanta, GA 30303		
Contact Person	E-mail: <u>catla@bellsouth.net</u>		
Phone:	(404) 880-0805	Website:	Consuladoargentinoatlanta.org
Purpose:	Horario de Atenció al Público:	09:00a – 02:0	оор





E. Community Health Care Resources (continued)

Consulates/Consulados (continued)

Agency Name:	Consulado General de Chile en Chicago, Ill.				
Address:	875 North Michigan Ave., Suite 3352, Chicago, Ill. 60611				
Contact Person		E-mail:	cgchicus@ameritech.net		
Phone:	(312) 654-8780/8946 Fax: (312) 654-8948				
Purpose:	Horario de Atención al Público: 09:00a – 02:00p				

Agency Name:	Consulado General de Colombia en Atlanta					
Address:	5901-C Peachtree Dunwoody Rd., Suite 375, Atlanta, GA 30328					
Contact Person	Fax: (770) 668-0763					
Phone:	(770) 668-0512/0451/0552 Ext: 21, 22, 23, 24					
Purpose:	Atención al Público: 08:30a – 01:30p. E-Mail: consulco@bellsouth.net					

Agency Name:	Consulado General del Ecuador en New Orleans			
Address:	World Trade Center 2 canal St., Suite 2338, New Orleans, LA 70130			
Contact Person		E-mail:	cogeno@accesscom.net	
Phone:	(504) 523-3229	Phone:	(504) 522-9675	
Purpose:	Jurisdicción: Alabama, Arkansas, Louisiana, Mississippi, Tennessee, Kentucky			

Agency Name:	Consulado General de Honduras en New Orleans				
Address:	World Trade Center, Canal Street, Ste. 2340, New Orleans, LA 70130				
Contact Person		E-mail:			
Phone:	(504) 522-3118 Fax: (504) 523-0544				
Purpose:	Jursidicción: Louisiana, Mississippi, Arkansas, Alabama, Missouri, Kentucky				

Agency Name:	Consulado General de Perú en Washington, D.C.				
Address:	1625 Massachusetts Ave., NW Suite 605, Washington, DC 20036				
Contact Person	E-mail: <u>consulado@conperdc.org</u>				
Phone:	(202) 462-1081/1084/1085 Fax: (202) 462-1088				
Purpose:	Jurisdicción: Maryland, Virginia, Delaware, West Virginia, North Carolina, KenctucKY, Tennessee y el Distrito de Columbia				

Agency Name:	Consulado General de Venezuela en Washington, D.C.			
Address:	1099 30 th St. NW, Washington, DC 20007			
Contact Person		E-mail:	embajada@embavenez-us.org embavenez-us.org	
Phone:	(202) 342-2214	Phone:	(202) 342-6820	
Purpose:	Jurisdicción: Maryland, Virginia, West Virginia, Washington DC, Ohio, Kentucky			





E. Community Health Care Resources (continued)

Consulates/Consulados (continued)

Agency Name:	Access. Bluegrass Regional MH-MR Board, Inc					
Address:	3161 Custer Dr., Suite 4, Lexington, KY 40517					
Contact Person	Melissa Willoughby	Melissa Willoughby E-mail:				
Phone:	(859) 272-7483	Website:				
Purpose:		d developme I services incl	ent disabilities throughout Bluegrass lude crisis case management, SGF			

Managed Care Organizations

Agency Name:	CoventryCares of Kentucky					
Address:	9900 Corporate Campus Drive STE 1000 Louisville, KY 40223					
Contact Person	Kent Berryman	Kent Berryman E-mail: ekberryman@cvty.com				
Phone:	(502) 438-5874	Website:				
Purpose:	Managed Care Organization Outreach Coordinator					

Agency Name:	WellCare of Kentucky				
Address:	2480 Fortune Drive Suite 200				
Contact Person	Brittany Arthur	E-mail:	Brittany.arthur@wellcare.com		
Phone:	(859) 264-5107	Website:			
Purpose:	Managed Care Organization Community Advocate				





V. Health Priority Issue and Strategies A. Identified Needs/Overview in Prioritized Order

An in-depth analysis and trending of all primary and secondary data sources, demographic and vital statistics information rendered the following ranking of community health needs for the BHL service area.

Exhibit 16 is the list of the significant health risk factors which contribute to the overall health status of the 17 counties within the BHL service area. These risk factors are listed in order of prevalence.

Exhibit 16 Baptist Health Lexington 17 County Service Area Health Factors — Summary & Ranking (Prevalence)

Health Risk Factor (measure):	Counties w/ Prevalence:	Rank:
Adult obesity (% adults w/ BMI ≥ 30)	17	1
Physical Inactivity (% adult pop. ≥ 20)	15	2
Uninsured (% of pop. \leq 65 w/o health insurance)	15	2
Primary care physicians (ratio of pop. to PCP)	14	3
Dentists (ratio of pop. to dentists)	14	3
Heart disease death rate (death rates/100,000 pop.)	13	4
Adult Smoking (% adults who are current smokers	13	4
Cancer death rate (death rates/100,000 pop.)	12	5
Alzheimer's death rate (death rates/100,000 pop.)	11	6
Accidents death rate (death rates/100,000 pop.)	11	6
Teen births (# of births/1,000 female pop. ages 15-19)	11	6
Lung disease death rate (death rates/100,000 pop.)	10	7
Injury deaths (death rates/100,000 pop.)	10	7
Stroke death rate (death rates/100,000 pop.)	9	8
Alcohol-impaired driving deaths (% of driving deaths w/ alcohol inve	olvement 9	8
Poor physical health days (ave. # physically unhealthy days reporte	d in past 30 days) 8	9
Poor mental health days (ave. # mentally unhealthy days reported i	in past 30 days) 8	9
Access to exercise opportunities (% of pop. w/ adequate	8	9
access to locations for physical activity)		
Mammography screening (# of female Medicare enrollees	8	9
ages 65-69 that receive mamm screening)		
Children in poverty (% of children ≤ 18 in poverty)	8	9
Diabetes death rate (death rates/100,000 pop.)	7	10
Sexually transmitted infections (# of newly diagnosed chlamydia ca	ases/100,000 pop.) 7	10
Unemployment (% of pop. ≥ 16 unemployed but seeking work)	7	10
Mental health providers (ratio of pop. to mental health providers)	7	10
Premature death (yrs. of potential life lost before age 75 per 100,00	о рор.) б	11
Preventable hospital stays (# of hospital stays for ambulatory-care	6	11
sensitive conditions per 1,000 Medicare enrollees)		
Poor or fair health (% adult pop. reporting fair or poor health)	5	12
Diabetic monitoring (% of diabetic Medicare enrollees ages	5	12
65-75 that receive HbA1c monitoring)		
Low birth weight (% of live births w/low birth weight;<2500 gms)	4	13
Food environment index (index of factors that contribute	4	13
to a health food environment; 0-10)		
Violent crimes (# of reported violent crime offenses per100,000 pop	o.) 4	13
Excessive drinking (% adult pop. reporting binge or heavy drinking)	3	14
· · · · · ·		





V. Health Priority Issue and Strategies

B. Priority Health Issues and Process

Exhibit 17 illustrates the detailed analysis summary and defines the established criteria to determine prevalence of the specified health risk factors

Health Risk Factor: Health Outcomes:	Rank	Criteria for Prevalence:	Counties WITHOUT Prevalent Risk Factor:	Counties WITH Prevalent Risk Factor:
Adult obesity	17	≥25% adults that report a		Anderson (33%)
US=31%; KY=32%		BMI≥30		Bourbon (32%) Boyle (30%) Clark (31%) Estill (31%) Fayette (27%) Franklin (32%) Garrard (36%) Harrison (28%) Jessamine (31%) Lincoln (30%) Madison (29%) Mercer (32%) Nicholas (31%) Powell (32%) Scott (32%) Woodford (31%)
Physical inactivity US=27%; KY=29%	15	≥24% adults age 20+ reporting no leisure-time physical activity	Fayette (23%) Scott (22%)	Anderson (31%) Bourbon (36%) Boyle (26%) Clark (27%) Estill (33%) Franklin (30%) Garrard (35%) Harrison (31%) Jessamine (28%) Lincoln (36%) Madison (28%) Mercer (28%) Nicholas (35%) Powell (32%) Woodford (31%)
Uninsured US=17%; KY=16% Primary Care Physicians	15	≥15% pop. under age 65 w/o health insurance ≥1500:1 ratio of pop. to	Anderson (14%) Scott (13%) Boyle (1102:1)	Bourbon (19%) Boyle (16%) Clark (16%) Estill (18%) Fayette (16%) Franklin (15%) Garrard (18%) Harrison (17%) Jessamine (17%) Lincoln (20%) Madison (17%) Mercer (16%) Nicholas (19%) Powell (17%) Woodford (16%) Anderson (2716:1)



11 123

🌺 🌌 🎢 🕼 🐲 🛲

Primary Care Physicians US=2015:1; KY=1551:1 Dentists	14	≥1500:1 ratio of pop. to PCPs ≥1500:1 ratio of pop. to	Boyle (1102:1) Fayette (868:1) Jessamine (1418:1) Boyle (1583:1)	Anderson (2716:1) Bourbon (1665:1) Clark (1988:1) Estill (2899:1) Franklin (2490:1) Garrard (3383:1) Harrison (2069:1) Lincoln (2224:1) Madison (1542:1) Mercer (4252:1) Nicholas (7000:1) Powell (12,483:1) Scott (1791:1) Woodford (1791:1) Anderson (1983:1)
US=2670:1; KY=1683:1		dentists	Fayette (783:1) Franklin (1379:1)	Bourbon (1583:1) Clark (2226:1) Estill (2070:1) Garrard (4229:1) Harrison (2645:1) Jessamine (2787:1) Lincoln (24,370:1) Madison (2445:1) Mercer (4270:1) Nicholas (2346:1) Powell (2499:1) Scott (3330:1) Woodford (1805:1)
Heart disease death rate US=169.77; KY=203.41	13	≥ 200 deaths/100,000 pop.	Fayette (194.16) Garrard (191.76) Jessamine (176.48) Woodford (191.69)	Anderson (222.77) Bourbon (240.67) Boyle (218.87) Clark (225.9) Estill (286.55) Franklin (213.55) Harrison (297.04) Lincoln (235.87) Madison (228.52) Mercer (233.63) Nicholas (287.97) Powell (307.05) Scott (231.57)
Adult smoking US=21%; KY=26%	13	≥ 21% adults who are current smokers	Anderson (19%) Fayette (16%) Scott (15%) Woodford (14%)	Bourbon (21%) Boyle (21%) Clark (40%) Estill (36%) Franklin (28%) Garrard (25%) Harrison (31%) Jessamine (27%) Lincoln (31%) Madison (22%) Mercer (24%) Nicholas (30%) Powell (45%)
Cancer death rate US=163.23; KY=199.31	12	\geq 200 deaths/100,000 pop.	Fayette (190.26) Garrard (199.61)	Anderson (214.37) Bourbon (206.17)





Cancer death rate US=163.23; KY=199.31	12	≥ 200 deaths/100,000 pop.	Fayette (190.26) Garrard (199.61) Jessamine (196.08) Madison (198.38) Scott (194.28)	Anderson (214.37) Bourbon (206.17) Boyle (206.78) Clark (206.81) Estill (2417.99) Franklin (222.28) Harrison (210.81) Lincoln (224.18) Mercer (229.03) Nicholas (239.42) Powell (285.98) Woodford (205.9)
Alzheimer's death rate US=23.52; KY=31.41	11	≥ 31 deaths/100,000 pop.	Bourbon (19.3) Estill (18.18) Franklin (29.69) Garrard (27.47) Harrison (24.11) Nicholas (25.85)	Anderson (40.53) Boyle (52.05) Clark (47.66) Fayette (31.62) Jessamine (37.47) Lincoln (34) Madison (31.98) Mercer (33.73) Powell (52.05) Scott (39.13) Woodford (52.39)
Accidents death rate US=39.39; KY=55.71	11	≥ 50 deaths/100,000 pop.	Anderson (49.62) Boyle (48.96) Fayette (38.64) Franklin (45.67) Garrard (48.59) Madison (46.64) Scott (39.44)	Bourbon (60.15) Clark (66.18) Estill (82.69) Harrison (62.94) Jessamine (52.92) Lincoln 67.59) Mercer (56.23) Nicholas (78.13) Powell (100.25) Woodford (57.65)
Teen births US=41; KY=48	11	≥45 # of births per 1,000 female pop. ages 15-19		Anderson (47) Bourbon (51) Clark (55) Estill (65) Franklin (46) Garrard (48) Harrison (59) Lincoln (63) Mercer (56) Nicholas (52) Powell (80)
Lung disease death rate US=42.14; KY=64.62	10	\geq 53 deaths/100,000 pop.	Clark (49) Fayette (45.63) Garrard (49.13) Jessamine (51.65) Madison (52.9) Scott (50.72) Woodford (46.91)	Anderson (62.69) Bourbon (61.18) Boyle (54.7) Estill (57.44) Franklin (59.08) Harrison (59.71) Lincoln (78.65) Mercer (62.63) Nicholas (93.38) Powell (81.63)
Injury deaths	10	$\geq 80 \#$ of deaths due to		Bourbon (93)





Injury deaths US=73.8; KY=81	9	≥80 # of deaths due to injury per 100,000 pop.	Anderson (40.5)	Bourbon (93) Boyle (84) Clark (109) Estill (127) Harrison (98) Lincoln (104) Mercer (83) Nicholas (107) Powell (149) Woodford (89) Boyle (54.7)
Stroke death rate US=36.17; KY=41.69		≥ 53 deaths/100,000 pop.	Anderson (49.5) Bourbon (51.99) Fayette (43.19) Garrard (41.18) Jessamine (44.76) Lincoln (44.27) Madison (51.16) Mercer (49.01)	Clark (57.82) Estill (60.48) Franklin (54.22) Harrison (56.24) Nicholas (59.66) Powell (64.26) Scott (55.98) Woodford (54.51)
Alcohol-impaired driving deaths US=31%; KY=29%	9	≥30% of driving deaths with alcohol involvement		Anderson (36%) Bourbon (35%) Fayette (33%) Garrard (33%) Harrison (30%) Jessamine (42%) Lincoln (45%) Madison (31%) Scott (33%)
Poor physical health days US=3.7; KY=4.8	8	24.3 ave. # of physically unhealthy days reported in past 30 days		Bourbon (4.3) Clark (6.5) Estill (4.5) Garrard (5.0) Jessamine (4.3) Lincoln (7.7) Powell (5.0) Scott (5.9)
Poor mental health days US=3.5; KY=4.3	8	≥3.9 ave. # of mentally unhealthy days reported in past 30 days	Bourbon (no data) Harrison (no data) Nicholas (no data) Powell (no data)	Boyle (5.4) Clark (4.8) Estill (6.6) Franklin (4.5) Garrard (6.2) Jessamine (4.0) Lincoln (5.1) Mercer (4.4)
Access to exercise opportunities US=65%; KY=72%	8	< 65% of pop. with adequate access to locations for physical		Boyle (62%) Garrard (19%) Harrison (43%) Lincoln (34%) Mercer (54%) Nicholas (12%) Scott (63%) Woodford (66%)
Mammography screening	8	≤60% of female Medicare		Boyle (58.9%)



11 123

Mammography screening US=61%; KY=60.1%	8	≤60% of female Medicare enrollees ages 67-69 that receive mammography screening		Boyle (58.9%) Franklin (58.3%) Garrard (58.8%) Harrison (49.4%) Lincoln (50.8%) Mercer (52.3%) Powell (58.5%) Scott (59.8%)
Children in poverty US=24%; KY=26%	8	≥25% of children under age 18 in poverty		Bourbon (26%) Boyle (25%) Estill (40%) Garrard (29%) Harrison (25%) Lincoln (31%) Nicholas (32%) Powell (41%)
Diabetes death rate US=21.18; KY=24.14)	7	≥ 24 deaths/100,000 pop.	Anderson (20.75) Clark (18.12) Fayette (23.43) Harrison (18.86) Jessamine (18.28) Lincoln (20.84) Madison (14.53) Scott (21.43) Woodford (17.66)	Bourbon (25.69) Boyle (24.11) Estill (24.95) Garrard (27.15) Mercer (24.72) Nicholas (51.28) Powell (26.98)
Sexually transmitted infections US=291; KY=394	7	≥300 # of newly dx chlamydia cases per 100,000 pop.		Boyle (513) Clark (450) Fayette (511) Franklin (578) Jessamine (306) Lincoln (405) Madison (370)
Unemployment US=7%; KY=8.3%	7	≥8.3% of pop. aged 16+ unemployed but seeking work		Boyle (9.6%) Estill (8.7%) Garrard (8.7%) Lincoln (11.1%) Mercer (8.3%) Nicholas (10.4%) Powell (10.1%)
Mental Health Providers US=1128:1; KY=621:1	7	≥1500:1 ratio of pop. to mental health providers	Anderson (1148:1) Bourbon (1428:1) Boyle (604:1) Estill (1317:1) Fayette (370:1) Example (055:1)	Clark (2095:1) Garrard (4229:1) Harrison (2315:1) Jessamine (1618:1) Nicholas (3520:1) Bowell (2400:1)

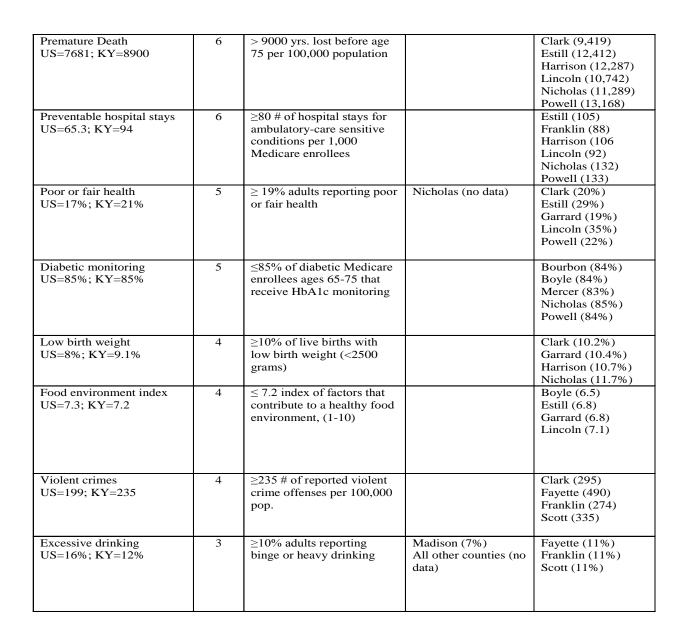
Franklin (955:1)

Lincoln (903:1) Mercer (890:1) Woodford (1330:1)

🌺 🔤 候 🕼 💓 🕍

Powell (2499:1) Scott (2378:1)





After compiling and analyzing all of the data in this assessment, BHL will pursue the following benchmarking, targets, ideas and strategies during the implementation plan. Some of the strategies will address multiple needs. These lists are not intended to be exhaustive and do not imply there is only one way to address the identified health needs.

Obesity, cardiovascular disease and cancer, including breast, colorectal and lung were the health needs of the community with the highest priority.





V. Health Priority Issue and Strategies

B. Priority Health Issues and Process (continued)

Obesity

The rate of obesity is increasing in the state of Kentucky. Almost 1.4 million adults in Kentucky are obese, 300,000 more individuals than 4 years ago. (*Source: County Health Rankings.org, 2015*) All of the counties within our service area had obesity as the most prevalent health risk factor. Adult obesity, physical inactivity, access to recreational facilities and access to healthy foods are some of the highest ranked health needs in the community. Changes in these areas can have a positive impact on the overall health of the community. Obesity as it relates to lack of physical activity and poor nutritional choices is linked with the increased risk of several other medical conditions which were also identified as prevalent health issues within our community i.e. diabetes, cardiovascular disease and certain cancers.

Diseases of the Heart and Cancer

Cardiovascular disease is the leading cause of death in Kentucky, and cancer deaths rank second. (Source: County Health Rankings.org, 2015) The two leading causes of death in each of the seventeen counties within our service area are diseases of the heart and malignant neoplasms. Health education on modifiable risk behaviors and early detection are essential to improving the community's health. Promoting an awareness of individual health risks through clinical preventive services such as routine disease screening can significantly reduce the risk of illness, disability, early death and medical costs.

Other Identified Health Risk Factors

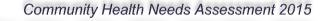
Baptist Health Lexington works collaboratively with other community resources to provide, support and serve as a referral source to address the additional identified health needs that fall below the significant prevalence level for our service area. (Section IV. D. Other Hospital Resources and Section IV. E. Community Health Care Resources, pgs. 45 - 91)

It is not within the scope of Baptist Health Lexington's services, expertise or resources to be able to address all of the risk factors that have been identified as influencers of our community's health status. But it is through networking and partnerships with other community stakeholder organizations and agencies that these issues are being addressed.

Impact issues such as unemployment and uninsured populations are being dealt with by economic development groups, Commerce Lexington, Kentucky Chamber of Commerce, Lexington Fayette Urban County Government, and County Health Departments.

Safe neighborhoods/safe community issues are being examined by Lexington Fayette County Police Department, Department of Parks and Recreation, Safe Kids Coalition, and Kentucky Department of Transportation.





VI. The Path Ahead/Next Steps

A. Obesity

Address obesity through education, prevention and community-based initiatives

🦚 🗺 🕫

BHL will address obesity as a member of the Lexington-Fayette County Community Health Improvement Plan. The goals and objectives as set forth by the Lexington-Fayette County Community Health Improvement Plan are as follows:

Goal 1: Encourage families in Fayette County to increase physical activity across the continuum.

Outcome Objective: Decrease the no exercise rate in Fayette County as measured by the BRFSS by 2018.

Impact and Process Objectives (Implementation Steps):

Continue expanding the program directory for physical activity venues and identify mechanisms of assistance for participation in programs

Disseminate information through partners and LFCHD website

- o Partner with United Way of the Bluegrass
- Partner with medical professional associations
- Partner with Cooperative Extension (UK)
- Partner with groups represented on MAAP Coalition
- Partner with City Council/Mayor's Office

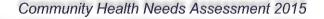
Goal 2: Promote the availability and access to fresh and affordable produce in food deserts throughout Fayette County.

Outcome Objective: Continue increasing the number of community food venues in food deserts in Fayette County that provide fresh produce by 2018.

Impact and Process Objectives (Implementation Steps):

- Continue to identify free locations within Fayette County to have farmers markets and health fairs/health education events by 2018
- Continue to identify new stakeholders to partner with existing stakeholders investing in the Lexington Tweens Nutrition and Fitness Coalition's Healthy Corner Store Initiative by 2018







Address obesity through education, prevention and community-based initiatives

Goal 3: Improve worksite wellness in Fayette County.

Outcome Objective: Identify and increase the number of organizations in Fayette County that offer worksite wellness programs by 2018.

Impact and Process Objectives (Implementation Steps):

 Continue to grow existing worksite wellness programs and engage new employer groups in Fayette County

34.7

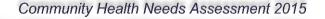
 Continue to support existing efforts by the Chamber of Commerce to improve worksite wellness and disseminate available resources and information to partners

Goal 4: Form a partnership with the 16th District (Fayette County) PTA

Impact and Process Objectives (Implementation Steps):

- Continue to work with identified partner schools to develop on-site wellness activities/programs for faculty, staff, students and families
- o Identify barriers to participation in wellness councils by 2018
- Assist schools in overcoming barrier to participation in wellness councils and link them with existing wellness councils in order to develop a wellness council implementation strategy by 2018





VI. The Path Ahead/Next Steps

B. Cardiovascular

Address cardiovascular disease through education and prevention

Goal:

By 2018, BHL will educate or provide screening opportunities to at least 75% of the adult population (35 years +) in the primary service area on the importance of cardiovascular health and the prevention of cardiovascular disease.

10. Mae /

- o Expansion of the cardiac disease prevention website
- Use mass media to promote healthy lifestyle and early recognition of symptoms
 - Heart Health risk assessment available online and promoted via television and radio advertisements

42 3

- Health Talks, educational videos with cardiovascular physicians addressing key topics related to heart disease, are available on the Baptist Health Lexington website
- Baptist Express Care screenings
- Worksite wellness screenings
- Other community health fair screenings and events
- Social media

BHL will also promote cardiovascular health through:

- Midsummer Night's Run 5K Race
- HealthwoRx exercise classes and fitness programs
- Afibrillation and heart failure clinics that improve access to care for patients in the community
- Membership and participation in the American Heart Association



VI. The Path Ahead/Next Steps

C. Cancer

Address cancer through education and prevention to include breast cancer, lung cancer and colon cancer

Ma 🔤 🎢 🚳 💓

Goal:

By 2018, BHL will educate at least 75% of the adult population (35 years +) in the primary service area regarding the importance of early detection and prevention of breast, lung and colon cancer.

Breast:			
	0	Provide educational information at BHL regional	
	0	mammography facilities Promote the importance of mammography exams for	
	Ū	women in the community through community outreach events and health fairs	
	0	Expand oncology website to provide links to educational resources	
Lung:			
	0	Offer early detection lung cancer screening through use of low dose CT scans	
	0	Provide smoking cessation classes	
	0	Provide education regarding cancer risks of primary and second-hand smoking	
Colon:			
	0	Implement a Digestive Health Center to include access to nurse consultation	
	0	Promote early detection preventative screenings through community outreach educational events and health fairs	
	0	Provide educational information at all BHL service sites (i.e. outpatient centers, primary care centers, etc.)	
BHL will also promote cance	r services throu		
0		c available for patients identified through genetic	
0		sessment available online and promoted via television and	
	radio advertisements		
0		urse Navigator available through toll free number	
0	Health Talks, educational videos with oncologists addressing key topics related to cancer, are available on the Baptist Health Lexington website		
0	Membership and participation in the American Commission on Cancer, Kentucky Cancer Consortium and the Kentucky Cancer Link		





The federal regulation mandates that the hospital's community health needs assessment be made widely available to the community. BHL will make the community health needs assessment available by:

🌺 💴 ベ 楡 🕱

- Adding a link to the community health needs assessment on the front page of the BHL website
- Publishing an insert in the Lexington Herald Leader that contains a one page summary of the community health needs assessment
- Making the community health needs assessment available at all BHL service locations and affiliated physician offices

Baptist Health Lexington Strategic Implementation Plan 2015-2018

Identified Health Needs	Goals	Action Item(s)
Obesity	Encourage families in Fayette County to increase physical activity across the continuum	Decrease the no exercise rate in Fayette County as measured by the Behavioral Risk Factor Surveillance System (BRFSS) by 2018
	Promote the availability and access to fresh and affordable produce in food deserts throughout Fayette County	Increase the number of food venues that provide fresh produce by 2018
	Improve worksite wellness in Fayette County	Identify and increase the number of worksite wellness programs in Fayette County by 2018
	Form a partnership with the 16th District Fayette County PTA	Work with identified partner schools to develop on-site wellness activities and programs by 2018
Cardiovascular Disease	Educate or provide screening opportunities to at least 75% of the adult population in the primary service area on the importance of cardiovascular health and the prevention of cardiovascular disease	Expansion of the cardiac disease prevention website
		Use of mass media to promote healthy lifestyle and early recognition of symptoms
		 * Heart Health risk assessment available online and promoted via television and radio ads * Health Talks, educational videos with cardiovascular physicians addressing key topics related to heart disease, are available on the
		Baptist Health Lexington website * Baptist Express Care screenings * Worksite wellness screenings * Other community health fair screenings and events * Social media

Baptist Health Lexington Strategic Implementation Plan 2015-2018

Identified Health Needs	Goals	Action Item(s)
Cancer	Educate at least 75% of the adult population in the primary service area regarding the importance of early detection and prevention of breast, lung and colon cancer	Breast: *Provide educational information at BHL regional mammography facilities *Promote the importance of mammography exams for women in the community through outreach events and health fairs
		Lung: *Offer early detection lung cancer screening through use of low dose CT scans *Provide smoking cessation classes *Provide education regarding cancer risks of primary and second-hand smoking
		Colon: *Implement a Digestive Health Center to include access to nurse consultation *Promote early detection preventive screenings through community outreach educational events and health fairs *Provide educational information at all BHL service sites (i.e. outpatient centers, primary care centers, etc.)